





With Jayco, you get more amenities, more liveable, home-like features and superior construction for better durability and greater resale value. Simply put, you won't find another RV packed with more TRUE VALUE — from the time of purchase to the time you sell.

- + 2-year warranty
- + more standard features
- + more brand-name components
- + less maintenance
- + better resale value

True Value of Jayco Ownership

Learn more about Jayco's True Value by finding the blue arrows throughout this brochure.









CERTIFIED GREEN

All Jayco products are green certified by TRA Certification Inc., an independent, third-party certification agency. Jayco ZX earned gold certification through the use of sustainable materials, environmentally-friendly production methods, energy-efficient components and reduction of waste.



WE BACK OUR PRODUCTS FOR 2 YEARS. ASK OUR COMPETITION WHY THEY DON'T.

You want your RV to last a long time. And nobody backs their RVs better than we do. Our exclusive two-year Co-Pilot Warranty is the best in the business and provides assurance that you'll enjoy your purchase for many years.



Your play station.

If you live for the weekend, the Jayco ZX toy hauler was made for the way you live, with plenty of room for everything—and everyone—you need to make your trip an unforgettable one. The ZX line combines extreme comfort with extreme durability for a toy hauler that's tough enough to handle whatever the road throws at it, without sacrificing liveability or amenities.



1 LIVEABILITY AND STYLE

The Recon ZX mixes liveability and style using Corian high-gloss counterops and an undermount stainless-steel sink with flushmount covers.



DURABLE CONSTRUCTION

KEYED DOOR LOCK

Your ATVs, motorcycles, side-by-sides and mountain bikes will be safe and sound in the ZX's spacious garage with keyed

Vacuum-bonded lamination, welded aluminum sidewall frames and a seamless rubber roof are just a few of the heavy-duty materials packed into the Recon ZX's design, making it possible for you to play in the roughest terrain.





door lock(s).

TOY HAULERS

Octane ZX



OCTANE ZX

OCTANE ZX SUPER LITE

TIME TO PLAY

Built with super-tough, high-end materials, the Octane ZX delivers style and comfort. And with four family-friendly floorplans to choose from, there's plenty of room for sleeping, entertaining and, of course, hauling your favorite toys.






EASY TOWING

Inside the Octane ZX Super Lite, you'll find many of the same amenities as the Octane ZX. But at just 4,110 pounds, it's one of the lightest toy haulers on the market and can be towed by most half-ton trucks and SUVs.*

DIG IN

Thanks to innovative floorplans, the Octane ZX sports a full-featured kitchen with deep, double-bowl sink, overhead microwave and Concord Cherry cabinetry.













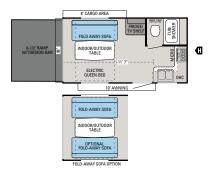
Octane ZX | FLOORPLANS



LAV BATHROOM SINK
MICRO MICROWAVE

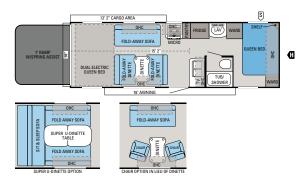
OHC OVERHEAD CABINETS
FRIDGE REFRIGERATOR

WARD WARDROBE



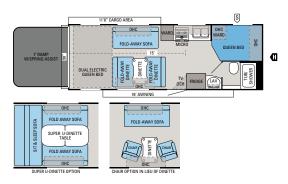
OCTANE ZX SUPER LITE | 161

Ext. Length: 20' 7" Ext. Height: 127" Unloaded Weight (lbs.): 4,110



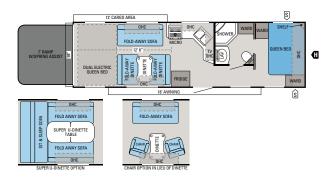
OCTANE ZX | T26Y

Ext. Length: 30' 7" Ext. Height: 147" Unloaded Weight (lbs.): 6,940



OCTANE ZX | T24Z

Ext. Length: 28' 9" Ext. Height: 147" Unloaded Weight (lbs.): 6,545



OCTANE ZX | T29A

Ext. Length: 33' 8" Ext. Height: 147" Unloaded Weight (lbs.): 7,600

Octane ZX | INTERIOR DÉCOR CHOICES





FLAME



- 1 Sofa
- 2 Bed mat
- 3 Accent fabric
- 4 Accent fabric
- 5 Drapery
- 6 Wood
- 7 Carpet

Octane ZX | SPECIFICATIONS

	FLOORPLAN	EXTERIOR LENGTH	EXTERIOR HEIGHT (WITH A/C)	INTERIOR HEIGHT	UNLOADED VEHICLE WEIGHT (LBS.)	DRY HITCH WEIGHT (LBS.)	GROSS VEHICLE WEIGHT RATING (LBS.)	CARGO CARRYING CAPACITY (LBS.)	FRESH WATER CAPACITY (GAL.) (WITH WATER HEATER)	GRAY WASTEWATER CAPACITY (GAL.)	TOILET/BLACK WASTEWATER CAPACITY (GAL.)
OCTANE ZX SL	161	20' 7"	127"	81"	4,110	530	7,000	2,890	37	28	32.5
OCTANE ZX	T24Z	28' 9"	147"	99"	6,545	850	10,250	3,705	102	35	48
	T26Y	30' 7"	147"	99"	6,940	1,010	10,900	3,960	102	35	35
	T29A	33' 8"	147"	99"	7,600	1,170	11,950	4,350	102	35	35

Octane $\mathsf{ZX} \mid \mathsf{standards} \; \mathsf{and} \; \mathsf{options}$

OCTANE ZX		
OCTANE ZX SUPER	LIIE	
STANDARD BATHROOM EQUIPMENT		
6-panel residential-style passage doors		•
ABS tub/shower surround Glass shower door (select models)	•	•
Large sink in bathroom		•
Magazine rack	-	•
Marine toilet with foot flush	٠.	•
Medicine cabinet with mirror		•
Shower curtain (select models)		•
Switches for all lights		_
Toilet paper holder	•	•
Towel holder	•	•
STANDARD BEDROOM EQUIPMENT		
A/C ducts in front bedroom (select models)		•
Bed lifts up easily on struts with storage below		
(select models)		•
Decorative headboard (select models)		•
Privacy curtain (select models)		•
Quilted bed mat (select models)		•
STANDARD KITCHEN EQUIPMENT		
2-burner range		
3-burner range with 9,000-BTU Super Burner	— <u>"</u>	
and piezo igniter		
Cover for sink/cutting board (1)		•
Deep double-bowl sink	-	•
Mixing high-rise faucet	•	•
STANDARD CONSTRUCTION FEATURES		
.024" aluminum exterior skin	•	•
98" interior width	•	•
102" wide body	•	•
Aerodynamic roof line		•
Battery tray on A-frame	•	
Double battery tray on A-frame		•
Floor is unitized, 2" laminated floor construction	•	•
Fully decked roof with 3/8" Structurwood	•	•
I-Class cambered structural-steel I-beam frames	-	•
One-piece, seamless rubber roof R-7 insulation in roof and sidewalls	•	•
Roof rafters constructed of residential-style tapered		
4-1/2" trusses		
Steel backers welded onto frame to mount D-rings	-	•
Structurwood main floor decking	•	•
Wall studs on 16" centers	-	•
Welded tubular-aluminum floor frame	-	•
STANDARD EXTERIOR EQUIPMENT		
2,000-lb. capacity tongue jack	•	•
Aluminum rims		•
Amber patio lights with inside switch	•	•
Cable and satellite TV prepped		•
Cable TV hookup with RG6 coax cabling	•	
Dexter Nev-R-Adjust brakes	•	•
Diamond-plated panel on front	•	•
Door-side lights (2)	\perp	•
Double, retractable entrance step	•	•
Durable ABS fender skirts	•	•
E-Z Lube axles	•	•
High-intensity rear ramp lights (2)	•	•
	1 1	
Ladder to roof Lockable baggage doors, insulated and	+	

OCTANE ZX OCTANE ZX SUPE	R LITE	1
Molded ABS propane gas bottle cover		
MOR/ryde CRE 3000 rubber axle equalizer		•
Radius-cornered fiberglass entrance door		t
with screen door	•	•
Rain guttering, molded with extended drip spouts,		T
full length of unit	•	•
Sony marine-grade exterior speakers (2)	•	•
Spare tire and carrier	•	•
Storage rack on A-frame	•	
Torq-N-Go wheel nuts	•	•
STANDARD INTERIOR EQUIPMENT		
22" digital LCD HDTV		•
Ball bearing drawer guides, 50-lb. capacity with		
full-drawer extension	•	•
Brushed nickel hardware	•	•
Concord Cherry cabinetry	•	•
Concord Cherry raised-paneled doors and drawers		
on overhead cabinetry		•
Crank-up digital TV antenna with signal booster	•	•
Cupholders in dinette countertop		•
Electric queen bed, 600-lb. capacity	•	⊬
Fabric-covered box valances with lambrequin legs		•
Fold-away sleeper/sofa	•	•
High-intensity 12V lighting package	•	•
Indoor/outdoor dinette table	•	•
Linoleum flooring throughout	•	
Multi-directional louvered central A/C vents		ľ
Pedestal-legged table		•
Pleated night shades throughout Roll-over, fold-away sleeper/dinette and sleeper/sofa		
	٠.	ľ
Window drapes		+
STANDARD HEAT, POWER & WATER EQUIPMENT		
12V demand water pump		
12V defined water pump	_	t
converter		
30-amp electric service		
120V G.F.C.I. protected exterior receptacle		t
120V G.F.C.I. protected exterior receptacles (2)		•
Auto-ignition furnace with wall thermostat	•	
Double 20-lb. propane bottles with regulator		t
Double 30-lb. propane bottles with regulator		•
Generator prep with 21-gal. fuel tank		•
Hookup for city water		
Outside shower		•
Sewer hose storage compartment		•
Systems monitor panel		
Water heater bypass system		
Water system winterization kit		•
		t
STANDARD RAMP AND CARGO EQUIPMENT	•	
STANDARD RAMP AND CARGO EQUIPMENT 6' 6" ramp door, 2,000-lb. capacity		
6' 6" ramp door, 2,000-lb. capacity 7' ramp door, 2,000-lb. capacity		•
6' 6" ramp door, 2,000-lb. capacity	•	•
6' 6" ramp door, 2,000-lb. capacity 7' ramp door, 2,000-lb. capacity 96" wide ramp door opening Anti-slip, non-skid flooring on ramp door	•	•
6' 6" ramp door, 2,000-lb. capacity 7' ramp door, 2,000-lb. capacity 96" wide ramp door opening Anti-slip, non-skid flooring on ramp door	•	
6' 6" ramp door, 2,000-lb. capacity 7' ramp door, 2,000-lb. capacity 96" wide ramp door opening Anti-slip, non-skid flooring on ramp door Beaver tail transition ramp	•	
6' 6" ramp door, 2,000-lb. capacity 7' ramp door, 2,000-lb. capacity 96" wide ramp door opening Anti-slip, non-skid flooring on ramp door Beaver tail transition ramp Cam-style latches and keyed lock(s) on ramp door Clothes hangers (2) with electric bed option		
6' 6" ramp door, 2,000-lb. capacity 7' ramp door, 2,000-lb. capacity 96" wide ramp door opening Anti-slip, non-skid flooring on ramp door Beaver tail transition ramp Cam-style latches and keyed lock(s) on ramp door Clothes hangers (2) with electric bed option		
6' 6" ramp door, 2,000-lb. capacity 7' ramp door, 2,000-lb. capacity 96" wide ramp door opening Anti-slip, non-skid flooring on ramp door Beaver tail transition ramp Cam-style latches and keyed lock(s) on ramp door Clothes hangers (2) with electric bed option Flush floor-mounted tie-down rings anchored to frame,		•
6' 6" ramp door, 2,000-lb. capacity 7' ramp door, 2,000-lb. capacity 96" wide ramp door opening Anti-slip, non-skid flooring on ramp door Beaver tail transition ramp Cam-style latches and keyed lock(s) on ramp door Clothes hangers (2) with electric bed option Flush floor-mounted tie-down rings anchored to frame, 2,500-lb. capacity each		

Retractable screen wall Rubber torsion assist radius-cornered door Rubber torsion assist ramp door Welded-steel storage compartment in garage floor STANDARD SAFETY EQUIPMENT Break-away switch	•	•
Rubber torsion assist radius-cornered door Rubber torsion assist ramp door Welded-steel storage compartment in garage floor STANDARD SAFETY EQUIPMENT	•	•
Rubber torsion assist ramp door Welded-steel storage compartment in garage floor STANDARD SAFETY EQUIPMENT	•	
■ Welded-steel storage compartment in garage floor STANDARD SAFETY EQUIPMENT	•	
STANDARD SAFETY EQUIPMENT		L
		•
Dieak-away switch		
Deadbolt lock on entrance door	•	•
Dual hitch safety chains	•	•
Egress window	•	•
Fire extinguisher	•	•
Propane/carbon monoxide alarm	•	•
Smoke alarm	•	•
Static line with fuel station (option)	•	•
	•	•
		Г
OPTIONS		
21-gal. fuel station	•	•
4,000-watt generator with auto changeover switch		•
Aluminum rims	•	
Customer Value Package with 13,500-BTU A/C	•	•
Customer Value Package with 15,000-BTU A/C	•	•
Duracell Power Package		•
Electric queen bunk bed with flip-over sofa with		
super U-dinette (n/a with free-standing table option)		•
Electric queen bunk bed with flip-over sofa,		
600-lb. capacity		•
Fold-away dinette (on door side)	•	
Fold-away sofa (on door side)	•	
Free-standing table with 2 chairs		
(n/a with Super U-dinette option)		•
Retractable screen wall	•	L
Roll-up carpet in cargo area	•	•
Satellite kit		•
Self-contained 3,500-watt generator	•	L
Sony Xplod 10" subwoofer and 500-watt amplifier	•	•
ToyLok retractable security cable		•
Transition ramps (2)		•
CUSTOMER VALUE PACKAGE		
5 cu. ft. flush-mount refrigerator with stainless insert 6 cu. ft. flush-mount double door refrigerator	-	_
6 cd. 11. hush-mount double door remgerator 6 -gal. gas/electric DSI auto-ignition water heater		-
with stainless insert	_	_
13.500-BTU A/C with wall thermostat	•	ľ
13,500-BTU A/C with wall thermostat	_	H
with louvered-directional ceiling vents		_
Bathroom power vent	_	•
Bi-fold range cover	_	
Carefree patio awning with adjustable pitch	•	ľ
Carefree Travel'r 12V electric patio awning	Ĭ	H
with adjustable pitch		
Convection microwave		•
Skylight in tub/shower	Ť	•
Sony AM/FM/CD stereo system with two (2) speakers	•	F
Sony AM/FM/CD/DVD stereo system	_	H
with four (4) speakers		
Stabilizer jacks (2)	•	F
Stabilizer jacks (4)	F	•
Water purification system		•
parmoundri official	_	_

TOY HAULERS

Recon ZX



BIG FUN

The Recon ZX combines spacious living areas, multiple slideouts, a full-sized kitchen, residential-style bathrooms and an expanded garage into a hard-core hauling machine that's always ready for the next off-road adventure.



CHILL OUT

With Recon ZX's optional cargo area electric queen beds, there's plenty of extra room for your friends to stay and play.



CLEAN UP

Don't worry about tracking dirt into your Recon ZX. With a second bathroom connected to the garage, wash away a day of filth and grime (select models).







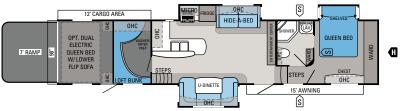


Recon ZX | FLOORPLANS

OPT. DUAL ELECTRIC QUEEN BED W/ LOWER FLIP SOFA QUEEN BED 7' RAMP •

RECON ZX | 39A

Ext. Length: 42' 5" Ext. Height: 159" Unloaded Weight (lbs.): 13,495



RECON ZX | 39C

Ext. Length: 43' 6" Ext. Height: 158" Unloaded Weight (lbs.): 13,620



RECON ZX | 40D

Ext. Length: 43' 5" Ext. Height: 159" Unloaded Weight (lbs.): 13,855



LAV BATHROOM SINK MICRO MICROWAVE

OHC OVERHEAD CABINETS

FRIDGE REFRIGERATOR WARD WARDROBE

Recon ZX | Interior décor choices

ONYX



- 1 Sofa
- 2 Bedspread
- 3 Accent fabric
- 4 Accent fabric
- 5 Drapery
- 6 Wood
- 7 Carpet

FLAME



Recon ZX | SPECIFICATIONS

		EVTERIOR	EXTERIOR		UNLOADED	DDV IIITCII	CDOSS VEHICLE	CARGO CARRYING	FRESH WATER	GRAY	TOILET/BLACK
		EXTERIOR	HEIGHT		VEHICLE	DRY HITCH	GROSS VEHICLE		CAPACITY (GAL.)	WASTEWATER	WASTEWATER
	EXTERIOR	HEIGHT	(WITH OPTIONAL	INTERIOR	WEIGHT	WEIGHT	WEIGHT	CAPACITY	(WITH WATER	CAPACITY	CAPACITY
FLOORPLAN	LENGTH	(WITH A/C)	BEDROOM A/C)	HEIGHT	(LBS.)	(LBS.)	RATING (LBS.)	(LBS.)	HEATER)	(GAL.)	(GAL.)
39A	42' 5"	159"	159"	101"	13,495	3,595	18,000	4,505	148	60	60
39C	43' 6"	158"	158"	101"	13,620	3,680	18,000	4,380	148	57	35
40D	43' 5"	159"	159"	101"	13,855	3,590	18,000	4,145	148	63	64

STANDARD BATHROOM EQUIPMENT

6-panel residential-style passage doors

Large sink in bathroom

Medicine cabinet with mirror

Switches for all lights

Thetford porcelain stool with foot pedal

Toilet paper holder

Towel holder

STANDARD BEDROOM EQUIPMENT

A/C ducts in bedroom (select models)

Bed lifts up easily on struts with storage below

Bedspread with 2 pillow shams

Carpeting with padding

Decorative headboard

Residential-style dresser drawers

Shoe shelf in closet

TV cabinet with satellite and cable jacks

Wired and framed for second A/C

STANDARD KITCHEN EQUIPMENT

3-burner range with 9000-BTU Super Burner and piezo igniter Below-countertop wastebasket location (select models) Brushed nickel mixing faucet with pull-out sprayer

- Corian cover for sinks (2)
- Corian high-gloss kitchen countertop with undermount stainless-steel sink

Overhead range hood with light and exhaust fan Oversized 21" oven

STANDARD CONSTRUCTION FEATURES

1/4" plywood roof decking

- 5/8" tongue-and-groove plywood main floor decking
- 1 5 aluminum roof trusses
- 10-1/2" solid steel outriggers 98" interior width

102" wide body

- Bead-foam insulation (R-9 in sidewalls, R-21 in roof) Cabinetry crafted with screwed-stile construction
 - Electric-powered slideout
- High-gloss Lamilux 4000 fiberglass sidewalls
- I-Class cambered structural-steel I-beam frames

One-piece underbelly cover

One-piece, seamless rubber roof

Pin box, long

- Polar Barrier insulation package
- Reflective foil insulation in main living area, bedroom and all slideout floors
- Steel backers welded onto frame to mount D-rings
- TuffShell vacuum-bonded laminated sidewalls
- TuffShell vacuum-bonded 5" crowned laminated roof Vacuum-bonded laminated 2" garage floor
- Welded aluminum floor studs on 16" centers Welded tubular-aluminum sidewall and floor framework

STANDARD EXTERIOR EQUIPMENT

12V light for hitch

16" radial tires

Amber patio lights with inside switch

Big Easy triple retractable main entrance step

Cable and satellite TV prepped

Cable TV hookup with RG6 coax cabling

Dexter Nev-R-Adjust brakes

Durable ABS fender skirts

Electric-powered front jacks, independent

E-Z Lube axles

Foldable, exterior grab handle

High-intensity rear ramp lights (2)

L.E.D. taillights

Lockable baggage doors, insulated and radius-cornered with heavy-duty grab handles

Main entry door step light

🚹 MOR/ryde CRE 3000 rubber axle equalizer One-piece fiberglass front wall and under goose neck Radius-cornered fiberglass entrance door with screen door Rain guttering, molded with extended drip spouts above full

length of each unit and above each slideout room Sony marine-grade exterior speakers (2)

- Stor-Galore basement storage with multiple tie-down rings
- Torg-N-Go wheel nuts

STANDARD INTERIOR EQUIPMENT

32" LCD HDTV in living area

Ball bearing drawer guides, 100-lb. capacity with full-drawer extension

Brushed nickel hardware

Cabinet door hinges, hidden throughout

Ceiling fan with light

Crank-up digital TV antenna with signal booster

Drawer storage below dinette seats

Fabric-covered box valances with lambrequin legs

Hardwood slideout fascia boards

Hide-a-bed sofa with air mattress (select models)

High-intensity 12V lighting package

Multi-directional louvered central A/C vents

Pedestal-legged table

Pleated night shades throughout

Solid hardwood interior grab handle for main entrance door

Storage drawers built into loft steps (select models) Transom window with wood trim above main slideout room

Wall-mounted ladder (select models)

STANDARD HEAT, POWER & WATER EQUIPMENT

12V demand water pump

12V electrical system with deluxe 120V 80-amp

power converter

50-amp electric service

50-amp quick-connect power cord and storage bracket

120V G.F.C.I. protected exterior receptacles (4)

148-gal. fresh water capacity

Auto-ignition furnace with wall thermostat

Battery box for two batteries

Battery disconnect switch

Black holding tank sprayer

Concealed black and gray tank valves

Double 30-lb. propane bottles with regulator

Fuel station with 30-gal. fuel tank

Generator prep, includes wiring and 30-gal. fuel tank

Hookup for city water

Outside shower

Prep for washer/dryer

- Recessed command center with sliding glass door Sewer hose storage compartment
- Systems monitor panel
- Uni-Dock utility center, heated and enclosed

Water heater bypass system

Water system winterization kit

STANDARD RAMP AND CARGO EQUIPMENT

7' 10" door/ramp, 2,000-lb. capacity 96" wide ramp door opening

Anti-slip, non-skid flooring on ramp door

Beaver tail transition ramp

Diamond plate splash guard

Flush floor-mounted tie-down rings anchored to frame, 2,500-lb. capacity each

Garage vent ports

Hinged spring-assist ramp door with electric latches

Integrated electric lock for ramp door

Overhead storage cabinets

Radius-cornered passage door with window

Retractable screen wall

Tow-Rax work station

Tuff-ply, rubberized floor liner on garage floor

🚺 Welded-steel storage compartment in garage floor

STANDARD LOFT EQUIPMENT

Ceiling vent

Reading lights

Storage cabinets

TV hookup

STANDARD SAFETY EQUIPMENT

Break-away switch

Deadbolt lock on entrance door

Egress window

Fire extinguisher

Propane/carbon monoxide alarm

Smoke alarm

Static line with fuel station (option)

Tinted safety-glass windows

OPTIONS

5,500-watt generator with auto changeover switch

Beverage cooler

Cargo Area Den Package: 32" Sony TV, floor carpet,

2-swivel/reclining chairs

Cargo area powered roof vent

Customer Value Package with 15,000-BTU A/C

Electric queen bunk bed with flip-over sofa, 600-lb. capacity

Electric stabilizer jacks High-gloss gel-coated sidewalls

MOR/ryde pin box

Patio door

Power package Roll-up carpet in cargo area

Satellite kit

Slideout awnings (3)

Sony Xplod subwoofer and amplifier with exterior remote

CUSTOMER VALUE PACKAGE

8 cu. ft. flush-mount double door refrigerator,

with raised-panel front

8-lug polished aluminum wheels 12-gal. gas/electric DSI auto-ignition water heater

15,000-BTU A/C with quick-cool feature,

louvered-directional ceiling vents

Bathroom power vent

Bi-fold range cover

Carefree Travel'r 12V electric patio awning

Collapsible roof ladder Burnished cherry raised-panel cabinet doors

Deluxe mattress 60" x 80", 312-coil with 2" pad top side

Insulated and heated holding tanks Microwave oven with carousel

Security lights (2)

Neo-angle shower with ABS surround

Skylight in tub/shower Sony AM/FM/CD/DVD stereo system with four (4) speakers

and iPod adapter/charger Sony Xplod 10" subwoofer and 500-watt amplifier

with exterior remote Spare tire with carrier 16"

Stabilizer jacks (2) Water purification system

1 LIVEABLE FEATURES AND AMENITIES

Every Jayco comes packed with features and amenities designed to make your life easier and family time more enjoyable.



FUEL STATION

Your toys won't run out of gas with the Recon ZX's 30-gallon fuel station (optional 21-gallon fuel tank on Octane ZX).



CRANK-OUT WINDOWS

Easily control airflow in the cargo area with jalousie crank windows.



SPRING/HINGE SYSTEM

Loading and unloading your toys is easy with our integrated hinged spring-assist ramp door.



STEREO/CD/DVD

Crank it up with the Customer system, MP3 input jack and interior and exterior speakers.



A TRADITION OF LIVEABILITY

Starting with our first lifter system for fold-down campers in 1968, which made for an easier, more enjoyable camping experience, Jayco has always been about liveability. Today, we're the world's largest family-owned RV manufacturer, yet our priorities remain the same: making RVs more liveable and family time more memorable.



IN-FLOOR STEEL STORAGE

Keep your tools and maintenance items safe and out of the way in the cargo area.



DRAWER GUIDES

Ball bearing drawer guides provide smooth operation and full-drawer extension for a home-like feel.



With Jayco, you get more amenities, more liveable, home-like features and superior construction for longer durability and a better resale value. Simply put, you won't find another RV packed with more *true value*—from the time of purchase to the time you sell. Don't believe us? Run through this list. The check marks don't lie.

2-year industry-leading Co-Pilot warranty 2-year industry-leading Co-Pilot warranty Flush floor-mounted tie-down rings anchored to frame High-capacity attic fan in bathroom I-Class cambered structural-steel I-beam frames Integrated lock(s) on ramp door Cherry-stained cabinetry throughout MOR/ryde CRE/3000 suspension system Sony stereo system with MP3 input jack (Customer Value Pkg.) In-floor steel storage compartment (in cargo area) Insulated and laminated aluminum frame floor



1 JAYCO CONSTRUCTION

At Jayco, we've built a reputation for superior construction and craftsmanship. We always use top-quality materials and production techniques, giving our products reliable resale value and our owners peace of mind.



INSIDE ENGINEERING | Octane ZX

Jayco's reputation for durability, strength and liveability is in the details. The Octane ZX features 1 an integrated ramp door spring/hinge system, 2 a flush-floor design with heavy-duty D-Rings, 3 a 96" wide cargo ramp opening with a 2,000-lb. cargo area and 3 an adjustable electric pitch awning (n/a Octane Super Lite).




FLOOR

Vacuum-bonded lamination joins our aluminum frame with a heavy-duty Structurwood floorboard to create one of the strongest foundations in the industry.



WALLS

Octane ZX walls feature 2" wall studs on 16" centers, with headers for doors and windows, plus R-7 insulation and .024 double-crimped aluminum skin to reduce expansion.



ROOF

Our roof combines wood rafters with $4-\frac{1}{2}$ " arched trusses, $\frac{3}{8}$ " engineered Structurwood, a one-piece, seamless rubber membrane and fiberglass insulation for an R-8 insulation value.



POLAR BARRIER PACKAGE

Our exclusive Polar Barrier thermal insulation package lets you extend the camping season by providing protection against freezing (temperatures as low as 0°F or -17°C), greatly increasing your options for winter travel destinations. (Recon ZX only.)

*The Jayco Recon ZX was tested in 0°F (-17°C) weather over an extended period of time in a controlled environment and all functions of the coach were fully operational. Testing cannot account for natural elements, such as wind or moisture. In actual use, unit may not perform as well. In addition, outside components are subject to freezing and require steps to properly insulate. Jayco's warranty does not cover damage cause by freezing.



INSIDE ENGINEERING | Recon ZX

The Recon ZX continues Jayco's tradition of liveability, durability and strength, with features like ① an integrated ramp door spring/hinge system, ② MOR/ryde suspension, ③ a fold-away style side ladder, ④ 148-gal. fresh water capacity, including water heater, and ⑤ high-gloss Lamilux 4000 fiberglass walls.




FLOOR

A 5%" tongue-and-groove plywood deck on a welded aluminum frame, together with fiberglass and foil insulation (R-24) and a Poly Flex covering, create one of the strongest foundations in the industry.



WALLS

TuffShell vacuum-bonded lamination combines welded aluminum frames and fiberglass exterior siding to create a durable structure designed to withstand use and travel.



ROOF

The laminated, vacuum-bonded roof is comprised of 5" arched aluminum trusses with bead-foam insulation (R-21) and a seamless rubber membrane that protects against moisture and resists aging.

1 JAYCO CRAFTSMANSHIP

Jayco's dedicated production team includes Amish craftsmen who build with well-honed woodworking techniques passed down for generations and skilled seamstresses who produce our upholstery, bedding and draperies with great attention to detail.







INDUSTRY-LEADING WARRANTY

The Jayco Co-Pilot Warranty is a manufacturer's limited warranty. It comes from the people who build Jayco recreation vehicles to the people who buy them. Each Jayco is warranted to the original purchaser for twenty-four (24) months or twenty-four thousand (24,000) miles (mileage limitation applies to motorized products only), whichever occurs first, from the original date of purchase against defects in materials and workmanship. Jayco's limited warranty is not transferable. Go ahead and compare the Jayco warranty with other manufacturers' warranties. You'll find it's the best in the business!

For a copy of the limited warranty with full terms and conditions, ask your local Jayco dealer.



OVER 300 LOCAL DEALERS

Establishing a solid relationship with your local Jayco dealer is a key component in the enjoyment of your new Jayco. By purchasing from a local dealer, you will have a convenient location for sales, parts and service support.

Jayco dealers are required to deliver all products at the site of the sale to provide a full product orientation and walkthrough at the time of delivery. It's a good way to become familiar with your Jayco and to meet the service, parts and warranty staff members who will be assisting you. If you live in Canada, there are regulations that must be met when buying a Jayco RV. Your local Canadian dealer is a professional at meeting these requirements and regulations. There simply is no substitute for a good relationship with your local Jayco dealer.



1-YEAR ROADSIDE ASSISTANCE

Travel worry-free with Jayco's Customer First Roadside Assistance program, yours at no cost during your first year of ownership. This program is offered through Coach-Net, the largest RV emergency road service in the country, and gives you immediate access to dependable roadside assistance and support services with a simple phone call.

- Free jump starts
- Free tire changes
- Free fuel delivery
- Free lockout service
- Free travelers checks
- Toll-free nationwide service appointment assistance
- 24-hour toll-free emergency message service
- Free custom trip routing and full-color map service
- Free dispatch of on-site mechanical service
- \$2,000 trip-interruption reimbursement
- RV technical assistance hotline
- Free towing to nearest qualified service

Your Jayco Dealer



Jayco proudly sponsors Tread Lightly!, a nonprofit organization whose mission is to empower generations to enjoy the outdoors responsibly through education and restoration

Unloaded Vehicle Weight (UVW): Sometimes referred to as "Dry Weight," UVW means the typical weight of this trailer as built at the factory. The UVW, as used in product literature and other promotional materials, does not include cargo, fresh water, propane, options or dealer-installed accessories.

Gross Vehicle Weight Rating (GVWR): GVWR means the maximum permissible weight of the trailer, including the UVW plus passengers, personal items, all cargo, fluids, options, and dealer-installed accessories. The GVWR is equal to or greater than the sum of the UVW and the CCC.



From HV insurance to extended warranties, JayPlus has it covered. Ask your Jayco dealer about our exclusive JayPlus program today.

Cargo Carrying Capacity (CCC): CCC means the maximum weight of all passengers, personal items, food, fresh water, propane, tools, other cargo and dealer-installed accessories that can be carried by the trailer. CCC is equal to or less than GVWR minus UW. The addition of options will decrease the CCC.

Hitch Weight (HW): The hitch weight, as used in product literature and other promotional materials, does not include cargo, fresh water, propane gas, options or dealer-installed accessories. The addition of these types of items will either add to or subtract from the stated hitch weight.



As a Jayco owner, you can be part of the Jayco Jafari International Travel Club. Ask your dealer about the Jafari "flight" in your area, write Jayco or visit our website.

It is important for your safety and enjoyment that your tow vehicle be adequately sized and equipped to tow and handle the GVWR of the RV you select. Review weights and rating of your tow vehicle and consult a competent advisor for questions or advice. Whether you are new to RVing or a veteran, get a feel for the performance of your tow vehicle before heading out on the roadways. When you tow an RV, you must drive differently than when you drive a single vehicle. Practice hooking up, driving, backing up and braking in a safe environment or seek out professional instruction. Jayco affixes a weight label to each RV which lists weight information for that vehicle. See specifications chart inside.

Jayco, Inc., P.O. Box 460, Middlebury, IN 46540, www.jayco.com @ RVA