Adventurer

Adventurer



37F Castleton with Coffee-Glazed Sierra Ma

Adventurer

A rich Winnebago® heritage combined with fresh ideas makes the 2011 Winnebago Adventurer® a compelling coach for any RV enthusiast. All three floorplans incorporate a full-wall slide to maximize your living space—the 37F even includes a half-bath mid-coach and full private master bath in the rear. With premium features such as Corian[®] galley countertops, UltraLeather[™] cab seats and a powered patio awning, it's no wonder the Winnebago Adventurer is turning heads everywhere.

Settle In

A full-wall slide provides ample room for fun and relaxation. The beautiful cabinetry offers plenty of storage. Choose between a carpeted lounge area (shown) or easy-to-clean vinyl tile throughout the lounge and dining area.

You may find it hard to take your eyes off the large-screen LCD TV. For even more programming flexibility, choose the Your HD-compatible satellite receiver (requires the available King-Dome® in-motion satellite system) and you'll have the ability to turn your DISH Network® programming on and off as you desire to fit your traveling needs—an RVer's dream come true. The video selection system allows you to watch DVD* and satellite programming on the bedroom TV. The available 1,000-watt inverter keeps your entertainment features powered without shoreline or generator power.

Stay cool all summer thanks to the new and improved TrueAir® Maximum Comfort air conditioning system that delivers even cooling throughout the coach.

*DVD player not included in bedroom



 Table/Buffet An available 40° LCD TV retracts out of sight

when not in use into the dining table with

buffet in the 37F.



Rest Easy Relax on the dual-control Rest Easy[®] multi-position lounge that glides from couch to recliner to comfortable bed at the press of a button.

37F Castleton with Coffee-Glazed Sierra Maple



Recognized Quality The Recreation Vehicle Dealer Association bestows its annual Quality Circle Award to the manufacturers that provide exceptional products, service and support. Only one manufacturer has received this honor for fourteen consecutive years: Winnebago Industries.[®]

Visit us for the latest updates and expanded key feature content at:

Top Choice

Be bold with your menu selection in the fullfeatured galley highlighted by Corian solidsurface countertops with a matching backsplash and covers for the sink and range. The threeburner range with an available oven lets you cook like a pro. Speed up the process with the microwave oven or available stainless steel microwave/convection oven.

Storage is plentiful with drawers sized to maximize capacity and full-extension drawer slides that provide easy access. A two-door refrigerator/freezer comes standard or you can upgrade to the four-door model with icemaker for even more cold storage. Filtered cold water is provided by a dedicated faucet.

Dining options include the BenchMark[®] full-comfort dinette, a U-shaped dinette with available UltraLeather (32H) or the available dining table with buffet (37F). Both dinettes include hidden storage compartments and convert into comfortable beds.

BenchMark The BenchMark full-comfort dinette is available with the adjustable Dream Dinette[™] table or an extendable table with two folding chairs for added seating (35P and 37F).



Shades Available MCD American Duo® roller shades include separate light-filtering and blackout shades.



Washer/Drver

Make life on the road even easier by adding the stackable washer and dryer (35P and 37F).





Adjustable Comfort

The private master bedroom expands with a rear slideout to provide all the comforts of home. The 32H and 35P come with a queen innerspring mattress or the available Ideal Rest® digital comfort control mattress. Ideal Rest offers dual air chambers with a foam top and individual comfort controls to adjust the firmness to your sleeping comfort.

The 37F offers a power-adjustable bed with your choice of a queen or available king Ideal Rest digital comfort control mattress.

Ease yourself to sleep using the LCD TV and the available stereo system with CD/DVD player, iPod/MP3 input and built-in alarm clock.



Master Bath The 37F provides exclusive access to a private full-bath. A half-bath is provided mid-coach for guests.



Bedroom Storage It's easy to pack for longer trips with the large wardrobe and chest of drawers. **Power Bed** A power-adjustable king bed with Ideal Rest is available in the 37F.





Drive with Confidence

Feel completely at ease behind the wheel of your Adventurer with controls close at hand. The dash features the RV Radio® with easy-to-use touch screen controls, CD player and built-in weatherband. The available sideview camera system can also be viewed through the in-dash screen. Upgrade your listening experience to the Sirius® Plug-N-Play satellite radio, complete with an iPod interface connection, two docking ports and a complimentary six-month subscription. You'll enjoy the comfort of the plush UltraLeather cab seats. They both rotate to provide additional seating when the coach is parked.





Driver's Seat The available 6-way power pedestal adjusts the seat to your body.



Workstation The dash workstation pulls out for writing or using a laptop computer.



Front Shade The MCD American Duo front roller shade is a powered visor and has both a light-filtering shade and a blackout shade.



RV Radio AM/FM stereo, CD player, weather band and remote are all part of the RV Radio. The 6.5" touch screen also displays the rearview and available sideview camera images.

All Systems Go

An exceptional amount of storage lets you bring along as much gear as you need for extended trips. The exterior service center houses plumbing connections and features the QuickPort® service connection hatch that allows the bay door to close even with hoses connected. The wash station lets you rinse off muddy shoes before entering the coach.

The standard electric awning with wind sensor creates welcome shade for the patio area. The dual-glazed windows are thermo-insulated for added efficiency. A 5,500-watt Cummins Onan[®] generator comes standard for powering your coach without connections.



Sideview Cameras Available sideview cameras activate with the turn signals and display on the in-dash screen to assist with maneuverability and visibility.



OnePlace Important switches and gauges are all located in the OnePlace[®] systems center for easy access.



Entertainment Center The available exterior entertainment center features a 32" LCD TV, AM/FM stereo system, CD/DVD player and is located above the belt line for optimum viewing.



Auto Start The available automatic generator start system automatically starts the generator to charge the system when the coach batteries run low and can also be programmed to turn on at a pre-set time or temperature so you can return to a cool coach.



TRUELEVEL Sonar technology senses tank levels without probes that can corrode or clog for accurate readings time after time.

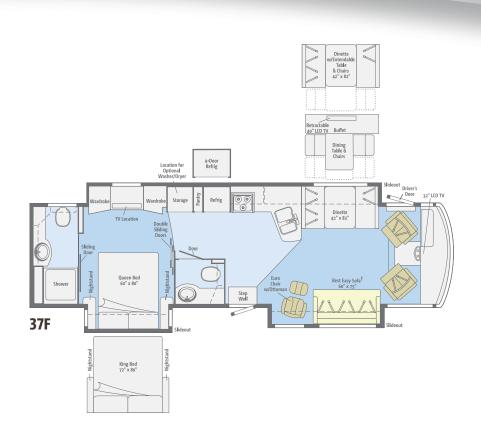
Floorplans & Specifications

Dimensions shown are for sleeping space only and may vary due to styling differences. Dashed lines denote overhead storage areas. Floorplans and specifications are also available online at **GoWinnebago.com**.









† Available with single or dual controls. Dual-control option includes only two seat belts.

GoWinnebago.com



Take a Tour We're proud of our processes, state-of-the-art facilities and the people who make Winnebago Industries number one. We invite you to visit our complex in Forest City, Iowa, for a first-hand look at the dedication and technology behind every motor home we build.

Visit us for the latest updates and expanded key feature content at:

Set Your Coordinates to Maximum Comfort



For years, TrueAir set the standard in RV air conditioning. This year, we're raising the bar with the TrueAir Maximum Comfort A/C. It's the best TrueAir system yet, employing next-generation technology to provide unparalleled climate control and comfort:

- Two high-efficiency, lowprofile roof-mount cooling units deliver unsurpassed cooling power
- D-shaped formed ductwork optimizes airflow
- Dual-zone thermostat offers precision cooling
- vents provide finite control

WWWWWW

Infinitely adjustable ceiling



Weights & Measures 32H 37F 35P 32'10" 35'4" 37'4" Length Exterior Height¹ 12'9" 12'9" 12'9" Exterior Width² 8'5.5" 8'5.5" 8'5.5" Exterior Storage³ (cu. ft.) 107 105.1 116 Awning Length 17 17 18' **Interior Height** 7' 7' 7' Interior Width 8'0.5" 8'0.5" 8'0.5' Freshwater Capacity w/Heater⁴ (gal.) 85 85 85 Holding Tank Capacity - Black/Gray⁴ (gal.) 43/48 43/60 52/71 LP Capacity⁵ (gal.) 23 28 28 Fuel Capacity (gal.) 80 80 80 GCWR⁶ (lbs.) 26,000⁴ 26,000^A/30,000^B 30,000^E GVWR (lbs.) 22,000^A/24,000^B 22.000^A 24,000^E GAWR - Front (lbs.) 8.000^A/9.000^B 8.000^A 9.000^B GAWR - Rear (lbs.) 15,000^A 15.000^A/15.500^B 15,500^B Wheelbase 220" 248"

A Ford F53 22.000-lb. Chassis w/22.5" tires

^B Ford F53 24.000-lb. Chassis w/22.5" tires

228"

No Shortcuts – No Compromises

You can compare features. You can compare styles. But when it comes to quality construction, there is no **comparison.** Only motor homes manufactured by Winnebago Industries harness the legendary strength and durability of our SuperStructure® construction process—a process we've been perfecting for more than 50 years.

SuperStructure means a solid framework, steel and aluminum substructures and components built in-house to our exacting standards. It means managing each detail to ensure the integrity and quality of every coach. It means barcoding parts to save time and frustration during service and running every coach through a high-pressure leak test before it leaves the factory.

Where other manufacturers cut corners, SuperStructure ensures the features you can't see are treated with the same care as the ones you can. When you buy a Winnebago motor home, you are getting a coach that is built for you—and built to last.



The crowned, one-piece **fiberglass roof** is backed by a 10-year limited parts-and-labor roof skin warranty. Fiberglass offers superior strength and durability over less attractive rubber roofs found on so many competitive models that can streak and degrade over time.

Durable, lightweight Thermo-Panel® sidewalls combine fiberglass, highdensity block-foam insulation and the inner wall surface with aluminum support structures.

Metal substructures secure cabinets and appliances to add safety and stability.

An electrodeposition coating helps protect critical steel components.







CHASSIS

Ford® F53 22,000-lb. Chassis (32H, 35P)

- 362-hp 6.8L V10 SEFI Triton® engine
- TorqShift™ 5-speed automatic overdrive transmission w/tow haul
- Hydro-Max brakes w/ABS
- 175-amp. alternator

Ford F53 24,000-lb. Chassis (37F)

Trailer Hitch⁷: 5,000-lb. drawbar/500-lb. maximum vertical tongue weight w/7-pin connector

Stylized aluminum wheels HWH[®] hydraulic leveling jacks

OPTIONAL EQUIPMENT Ford F53 24,000-lb. Chassis (35P)

CAB CONVENIENCES

RV Radio[®]/Rearview Monitor System: 6.5" LCD color touch screen, CD player, weather band, remote, iPod/MP3 input, rear color camera

Chassis/house battery radio power switch

Cab Seats: adjustable armrests, lumbar support, multi-adjustable recline and swivel/slide

- Cab sound control package
- Convenience tray

Cruise control

12-volt powerpoints

Map lights

Power steering w/tilt wheel

Dash workstation

C.B. radio prep kit

Power mirrors w/defrost

MCD American Duo® powered front shade w/solar and blackout shades, privacy curtain for driver and passenger

OPTIONAL EQUIPMENT

Sirius® Plug-N-Play satellite radio, 6-month subscription included, iPod interface connector, receiver, 2 docking ports

6-way power-assist driver seat

Defroster fans

Sideview color video camera system

Light-filtering roller shades for driver and passenger windows

Passenger seat w/footrest (35P, 37F)

INTERIOR

40" LCD TV (35P)

32" LCD TV (32H, 37F) Amplified digital TV antenna

Home Theater Sound System: amplifier, CD/DVD player, receiver, 5 speakers and subwoofer

OnePlace[®] systems center

Satellite system ready, including bedroom TV

MCD American Solo® blackout roller shades (lounge, dinette and bedroom) Tinted dual-glazed/thermo-insulated windows

Vinyl ceilings

Key-activated slideroom master lock switch

HD video selection system

Powered ventilator fan (galley)

Powered roof vent (bath)

OPTIONAL EQUIPMENT MCD American Duo solar/blackout roller shades (lounge, dinette and bedroom)

Dining table/buffet/chairs w/retractable 40" LCD TV (37F)

RV digital satellite dish

King-Dome[®] automatic satellite dish

King-Dome HD-ready in-motion satellite dish

Your HD-compatible satellite TV receiver

Washer/dryer combination (35P, 37F)

Stackable washer/dryer (35P, 37F)

Vinyl tile front to bedroom (slideouts, cab and bedroom areas are carpeted)

GALLEY

Corian[®] solid-surface countertop and backsplash

Sharp® microwave oven w/vented range fan

Amana[®] 3-burner range top w/storage below

Corian sink and range covers Norcold® refrigerator/freezer Filtration system w/separate cold

Filtration system w/separate cold water faucet

OPTIONAL EQUIPMENT

Sharp stainless steel microwave/convection oven w/range fan

Amana 3-burner range w/oven

Norcold refrigerator/freezer w/icemaker

Norcold 4-door refrigerator/freezer w/icemaker

BATH

Textured glass shower door

Flexible showerhead

Laminate countertop

Skylight (32H, 35P)

Porcelain toilet

Water pump switch(es)

BEDROOM

Powered queen bed w/ldeal Rest® digital comfort control mattress w/remotes (37F)

Queen bed w/innerspring mattress, storage below (32H, 35P) 19" LCD TV (32H) 26" LCD TV (37F)

DVD cable ready for bedroom TV (NA 32H)

Bedspread, pillow shams and pillows

OPTIONAL EQUIPMENT Queen Ideal Rest digital comfort control mattress w/remotes (32H, 35P)

King Ideal Rest digital comfort control mattress w/remotes (35P)

King bed w/innerspring mattress and access to storage below (35P)

Powered king bed w/Ideal Rest digital comfort control mattress w/remotes (37F)

26" LCD TV (35P)

Stereo System: AM/FM, CD/DVD player, alarm clock and iPod/MP3 input Ceiling fan

EXTERIOR

Driver's side service light Entrance w/screen door TriMark® KeyOne™ lock system Porch light Electric entrance steps Ladder

Front and rear mud flaps Electric patio awning w/wind sensor

OPTIONAL EQUIPMENT

TrueLevel[™] holding-tank monitoring

Heated holding tank compartment

Winterization Package: water heater

10-gallon water heater, 110 V/LP gas

w/motoraid and auxiliary auto heater

Child seat tether anchor (32H, 35P)

10 BC fire extinguisher

Ground fault interrupter

High-mount brake lamps

labor warranty on roof skin⁸

when loading your motor home.

prevention device on tank.

7 See separate chassis warranty.

applications

NA Not Available

WARRANTY⁷

LP, smoke and carbon monoxide detectors

12-month/15,000-mile basic warranty,8

36-month/36,000-mile limited warranty

on structure,⁸ 10-year limited parts-and-

1 The height of each model is measured to the top of the tallest

standard feature and is based on the curb weight of a typically

equipped unit. The actual height of your vehicle may vary by

several inches depending on chassis or equipment variations

2 Adventurer floorplans feature a wide-body design – over 96." In

making your purchase decision, you should be aware that some

width. Before making your purchase decision, you should confirm the road usage laws in the states of interest to you.

states restrict access on some or all state roads to 96" in body

3 The load capacity of your motor home is designated by weight,

4 Capacities are based on measurements prior to tank installation. Slight capacity variations can result due to installation

5 Capacities shown are tank manufacturer's listed water capacity

6 Actual towing capacity is dependent on your particular loading

8 See your dealer for complete warranty information.

Not all items available in combination. See dealer for details.

are based on the most recent information available at printing.

Winnebago Industries'[®] continuing program of product improvement makes specifications, equipment, model availability, and prices

subject to change without notice. Comparisons to other motor homes

and towing circumstances which includes the GVWR, GAWR,

and GCWR as well as adequate trailer brakes. Please refer to the

Operator's Manual of your vehicle for further towing information

(W.C.). Actual filled LP capacity is 80% of listing due to overfilling

not by volume, so you cannot necessarily use all available space

Please contact your dealer for further information.

On-demand water pump

bypass valve and siphon tube

system

SAFETY

Seat belts

Fog lamps

Lower front protective mask

Exterior Entertainment Center: 32" LCD TV, AM/FM stereo w/CD/DVD player and remotes

HEATING & COOLING SYSTEM

35,000 BTU low-profile furnace (32H)

40,000 BTU two-speed, low-profile furnace (35P, 37F)

TrueAir® Maximum Comfort A/C: two 13,500 BTU, low-profile roof air conditioners w/heat pumps

ELECTRICAL SYSTEM W/QUICKPORT®

AC/DC distribution system

55-amp. converter/charger

Service Center: cable TV input, 50 amp. power cord, QuickPort hatch, portable satellite dish hookup

5,500-watt Cummins Onan® Marquis Gold™ generator

PowerLine[®] energy management system Auxiliary start circuit

Two deep-cycle Group 31 batteries

OPTIONAL EQUIPMENT

1,000-watt inverter w/remote panel

10-watt solar panel battery charger

Cummins Onan Energy Command[™]

automatic generator start system

PLUMBING SYSTEM

Service Center: QuickPort hatch, exterior

wash station w/pump switch, pressurized

valves, 10' sewer hose, black tank flushing

LP Tank, permanent mount w/gauge

city water hookup w/diverter valve, drainage

W/QUICKPORT

system

Battery disconnect systems (coach and chassis)

Automatic dual-battery charge control Generator/shoreline automatic changeover switch




Choose from three fabric collections and four cabinet wood finishes, each with satin nickel hardware.

Granite Cliff with Sandbox UltraLeather™











Carpet

Castleton with Marsh UltraLeather











Main

Ult

UltraLeather

Bedspread

Carpet

Hawthorne with Putty UltraLeather



Main



Accent



UltraLeather

Bedspread

Carpet



Coffee-Glazed Sierra Maple



Honey Cherry



Belmont Maple



Forest Cherry

Fabrics and carpets may change without notice or obligation.

Exteriors





Pearl Silver



Sterling



Bronze Mahogany FULL-BODY PAINT

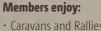


THE MOST RECOGNIZED NAME IN MOTOR HOMES[™]



Be Part of Something Special

WIT Club Winnebago owners are like family. Joining the Winnebago- • Caravans and Rallies Itasca Travelers Club is a great way • Local and State to meet and travel with other Winnebago enthusiasts.



- Group Activities
- RV Travel Benefits





Committed to Service

We back our motor homes with best-in-class support both before *and* after the sale:

- 12-month/15,000-mile basic limited warranty
- 36-month/36,000-mile warranty on structure
- 10-year standard limited parts-and-labor roof skin warranty
- Complimentary 24-hour roadside assistance program
 - RV Technical Assistance Hotline
 - RV Service Appointment Assistance
 - Emergency Trip Interruption
 - Emergency Message Service
 - Nationwide Trip Routing
 - Fee-Free Travelers Cheques



TripSaver Fast Track Parts guarantees that in-stock warranty parts ship directly to your dealer within 24 hours National dealer service network

GoWinnebago.com Visit us on the web for



THE MOST RECOGNIZED NAME IN MOTOR HOMES"

NYSE listing: WGO

For Sales and Service Information Contact:

Printed in USA

Seat belts are your most important hookup. Always buckle up. © 2010 Winnebago Industries, Inc.

