# Access Access





Access LIGHT AUTUMNWOOD DELUXE GRAPHICS



Access or Access?



#### The Choice is Yours

Selecting your perfect motor home begins with choices and the Access and Access Premier have plenty to offer. Choose the front bunk or the overhead entertainment center (NA 26Q/26QP) with a 32" LCD TV, home theater sound system and DVD player. A 19" LCD TV with DVD player can be added if you select the bunk. Both TVs come with a video selection system that allows you to watch DVDs on the bedroom TV while your partner is watching other programming on the lounge TV.

The galley includes all the essentials for meals on the road, including a three-burner range and a microwave oven. A conventional oven is also available for added cooking flexibility.

The 26Q/26QP comes with a 26" LCD TV on a swivel mount above the galley that can be viewed from both the couch and bunk.





#### **Color Touch Screen**

The available RV Radio® with LCD touch screen panel is easy to operate, includes a built-in weatherband and incorporates the color rearview monitor.







**Comfort Sofa Sleeper** This available sofa easily folds out into a bed and features a mattress that quickly inflates and deflates using a built-in power source (26Q/26QP & 31C/31CP).



**Recognized Quality** The Recreation Vehicle Dealer Association bestows its annual Quality Circle Award to the manufacturers that provide exceptional products, service and support. Only one manufacturer has received this honor for fourteen consecutive years: Winnebago Industries.



#### **Amenities Abound**

Overnight guests are easy to accommodate with up to four sleeping areas, including bunk beds in the 31J/31JP. The bathroom offers upscale amenities such as a flexible showerhead and a retractable shower door that squeegees itself clean as it opens (curved glass shower door 31N/31NP). A third water pump switch allows the pump to be turned on and off in the bathroom, at the control panel and at the available exterior wash station. The water heater upgrade comes with the motoraid on-the-go water heating system that produces hot water while you drive, rear auto heater and an Energy Management System that automatically shuts off the water heater when the microwave is in use to help prevent tripped campground circuits (NA 24V).

Clever storage spaces let you bring more with you. The 26Q/26QP and 31C/31CP have a large side storage compartment with a drain plug to store wet gear or keep drinks on ice. It even includes a recessed area with a removable cover that serves as your picnic table when enjoying the great outdoors.



**Bedroom TV** Catch the late news or your favorite show as you relax in the comfort of your bed with the available 19" LCD TV.

# Access to the

# **Next Level**

The Access Premier Package is for those looking to get the most from their motor home experience. It includes a host of additional standard features plus optional full-body paint that is only available with the Access Premier Package. A whole new world of opportunities opens up for you when you travel in the Access Premier.

	Standard	Optional
Optional	on Access	on Access
on Access	Premier	Premier

<b>Exterior Features</b>		
Full fiberglass front cap		
Fiberglass running boards w/wheel lips		
Four available full-body paint packages		
Electric exterior mirrors		
Electric patio awning		
Stainless steel wheel liners		
Electric entrance step		
Deluxe graphics package		
Interior Features		
Dash appliqué		
Vinyl ceiling		
Thermo-formed countertops and galley backsplash		
BenchMark full-comfort dinette		
Single-control galley and lavatory faucets		
Large double-door refrigerator w/raised panel stile-and-rail inserts		
China toilet		
Water filtration system		
Interior Upgrade Package ■ Dream Dinette™ table ■ Range cover ■ Bedroom window side valance treatment ■ Polyethylene sink covers ■ Sofa throw pillows (2) ■ Solar/blackout shades	•	




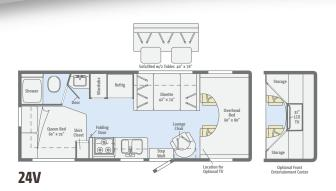
#### **BenchMark**

The BenchMark® flip up to reveal available with the Package.

## **Floorplans & Specifications**

Dimensions shown are for sleeping space only and may vary due to styling differences. Dashed lines denote overhead storage areas. Floorplans and specifications are also available online at **GoWinnebago.com**.

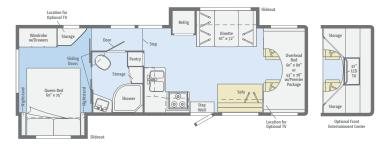






Access Access Premier



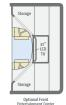


31J 31JP Optional DVD/LCD Monitors

Access Access Premier

**31N | 31NP**Access Access Premier





Access Access Premier







Weights & Measures	24V	26Q/26QP	31C/31CP	31J/31JP	31N/31NP
Length	25'	27'10"	31'8"	32'1"	32'
Exterior Height¹	11'1"	11'2"/11'3"	11'1"	11'1"	11'1"
Exterior Width <sup>2</sup>	8'5.5"	8'5.5"	8'5.5"	8'5.5"	8'5.5"
Exterior Storage <sup>3</sup> (cu. ft.)	37.5	74.3	86.8	74.3	29.7
Awning Length	11'6"	13'	16'	10'6"	16'
Interior Height	6'8"	6'10"*	6'10"*	6'10"*	6'10"*
Interior Width	8'	8'	8'	8'	8'
Freshwater Capacity w/Heater4 (gal.)	42	42	42	42	42
Holding Tank Capacity - Black/Gray4 (gal.)	39/29	30/30	41/41	30/39	44/41
LP Capacity <sup>5</sup> (gal.)	18	18	18	18	18
Fuel Capacity (gal.)	55	55	55	55	55
GCWR <sup>6</sup> (lbs.)	18,500 <sup>A</sup> / 20,000 <sup>B</sup>	<b>20,000</b> <sup>B</sup>	<b>20,000</b> <sup>B</sup>	<b>20,000</b> <sup>B</sup>	<b>20,000</b> <sup>B</sup>
GVWR (lbs.)	11,500 <sup>A</sup> / 14,500 <sup>B</sup>	14,500 <sup>B</sup>	14,500 <sup>B</sup>	14,500 <sup>B</sup>	14,500 <sup>B</sup>
GAWR - Front (lbs.)	4,600 <sup>A</sup> / 5,000 <sup>B</sup>	<b>5,000</b> <sup>B</sup>	5,000 <sup>B</sup>	<b>5,000</b> <sup>B</sup>	<b>5,000</b> <sup>B</sup>
GAWR - Rear (lbs.)	<b>7,800<sup>A</sup> / 9,500<sup>B</sup></b>	9,500 <sup>B</sup>	9,500 <sup>B</sup>	<b>9,500</b> <sup>B</sup>	9,500 <sup>B</sup>
Wheelbase	158"	190"	220"	220"	215"

A Ford® E350 Chassis B Ford E450 Chassis \* 6'4" Rear of coach

# No Shortcuts – No Compromises

You can compare features. You can compare styles. But when it comes to quality construction, there is no comparison. Only motor homes manufactured by Winnebago Industries harness the legendary strength and durability of our SuperStructure® construction process—a process we've been perfecting for more than 50 years.

SuperStructure means a solid framework, steel and aluminum substructures and components built in-house to our exacting standards. It means managing each detail to ensure the integrity and quality of every coach. It means barcoding parts to save time during service and running every coach through a gauntlet of tests, including a high-pressure water test, before it leaves the factory.

Where other manufacturers cut corners, SuperStructure ensures the features you can't see are treated with the same care as the ones you can. When you buy a Winnebago motor home, you are getting a coach that is built for you—and built to last.



The one-piece **fiberglass roof** is backed by a 10-year limited parts-and-labor roof skin warranty. Fiberglass offers superior strength and durability over less attractive rubber roofs found on so many competitive models that can streak and degrade over time. Durable, lightweight Thermo-Panel® sidewalls combine fiberglass, highdensity block-foam insulation and the inner wall surface with aluminum support structures. Specially engineered interlocking joints connect the Metal substructures floor, sidewalls secure cabinets and and roof into a appliances to add safety cohesive unit. and stability. An **electrodeposition coating** helps protect critical steel components.

#### CHASSIS

Ford® E350 Chassis (24V)

- 305-hp 6.8L Super-Duty V10 SEFI Triton® engine
- TorgShift™ 5-speed automatic transmission w/overdrive
- 120-amp. alternator

Ford E450 Chassis (26Q/26QP, 31C/31CP, 31J/31JP & 31N/31NP)

- 305-hp 6.8L Super-Duty V10 SEFI Triton engine w/overdrive
- TorqShift 5-speed automatic transmission
- 120-amp. alternator

#### 4-wheel ABS

7-pin trailer wiring

Trailer Hitch6: 5.000-lb. drawbar/350-lb. max vertical tongue weight

Stainless steel wheel covers

#### OPTIONAL EQUIPMENT

Ford E450 Chassis (24V)

- 305-hp 6.8L Super-Duty V10 SEFI Triton engine
- TorqShift 5-speed automatic transmission w/overdrive
- 120-amp, alternator

Stainless steel wheel liners Rear auxiliary air springs

#### PREMIER PACKAGE (Available for 26QP, 31CP, 31JP, 31NP)

**Premier Package Includes:** fiberglass front cap, deluxe graphics or available full-body paint, tail lights w/chrome ring, fiberglass running boards w/wheel lips, power mirrors, powered patio awning, stainless steel wheel liners, vinyl ceiling, china toilet, thermo-formed laminated countertops, galley backsplash, BenchMark® dinette w/Dream Dinette<sup>™</sup> table, single-control galley and lavatory faucets, range and sink covers, large double-door refrigerator w/raised panel stile-and-rail insert, water filtration system, sofa throw pillows (2), side valance window treatment on bedroom windows, solar/blackout roller shades, dash appliqué

#### CAB CONVENIENCES

**Cab Seats:** armrests, lumbar support and multi-adjustable slide/recline

Swivel/slide driver and passenger seats (26Q/26QP)

AM/FM stereo/CD player

12-volt powerpoint

Power steering w/tilt and cruise control

Power door locks

Sunvisors

Manually adjustable exterior mirrors

#### OPTIONAL EQUIPMENT

Power mirrors w/defrost

Dash appliqués

RV Radio®/Rearview Monitor System:

iPod/MP3 input, color rear camera w/one-way

Plug-N-Play Sirius® Satellite System: two (requires RV Radio/rearview monitor system)

#### INTERIOR

Amplified digital TV antenna system Satellite system ready

Blackout roller shades (lounge, dinette and bedroom)

Mini blinds (gallev)

Systems monitor panel

Roof vent(s) (lounge area)

Powered roof vent (bath)

Cab divider curtain (NA 260/260P)

Front wraparound curtain (26Q/26QP)

**Bunk privacy curtain** 

**Bunk ladder** 

**Tinted windows** 

Kev-activated slideroom master lock switch (26Q/26QP, 31C/31CP, 31J/31JP & 31N/31NP)

#### OPTIONAL EQUIPMENT

**Upgrade Package:** Dream Dinette table, range cover, sink covers (2), sofa throw pillows (2), solar/blackout roller shades, side valance window treatment on bedroom window

19" DC, LCD TV w/swivel and telescoping bracket and video selection system

19" DC, LCD TV w/AM/FM radio, alarm clock, CD/DVD player and video selection system in front bunk area (NA 260/260P)

Carpet in lounge and dining area

Front Overhead Entertainment Center: 32" LCD TV w/remote, home theater sound system

w/DVD player, amplifier, receiver, speakers, subwoofer and video selection system (NA Entertainment System: 26" LCD TV w/remote. swivel and telescoping bracket, home theater sound system w/AM/FM receiver, DVD player, amplifier, speakers (5) and subwoofer (located forward end of galley) (26Q/26QP)

Vinyl floorcovering throughout (excludes cab, stepwell and slideout room) (26Q/26QP,

Tinted, dual-glazed thermo-insulated windows (24V, 26Q/26QP, 31C/31CP, 31N/31NP) Powered ventilator fan (lounge area)

#### GALLEY

Laminate countertops

Norcold® double-door refrigerator/freezer Microwave oven

3-burner range top w/storage below Vented range hood

#### OPTIONAL EQUIPMENT

3-burner range w/oven Microwave/convection oven

#### BATH

Laminate countertop

Shower w/wall surround

Self-cleaning retractable screen shower door (NA 31N/31NP)

Textured glass shower door (31N/31NP)

Flexible showerhead

Skylight

Water pump switch

#### **OPTIONAL EQUIPMENT**

**Textured glass shower door** (31C/31CP)

#### BEDROOM

Queen bed w/innerspring mattress and bedspread (removable mattress cover on 24V), pillows and shams

Bunk beds with foam mattresses, storage compartment, pillows w/shams and privacy curtains (31J/31JP)

#### OPTIONAL EQUIPMENT

19" DC. LCD TV (NA 24V)

8.5" LCD monitors (2) w/DVD and headphones in bunks (31J/31JP)

#### **EXTERIOR**

Manual entrance step Rubber tread stepwell Porch light

Main entrance w/screen door

Steel running boards

Rear mud flaps

Ladder

Recessed rotocast storage compartments w/drain plug, cover and cover/folding table (26Q/26QP, 31C/31CP)

Premium high-gloss sidewall skin

#### OPTIONAL EQUIPMENT

Automatic entrance step Powered patio awning

#### **HEATING & COOLING SYSTEM**

13,500 BTU roof-mounted air conditioner (24V)

14.800 BTU roof-mounted air conditioner (26Q/26QP, 31C/31CP, 31J/31JP, 31N/31NP)

25,000 BTU low-profile furnace (24V)

30,000 BTU low-profile furnace (26Q/26QP, 31C/31CP, 31J/31JP, 31N/31NP)

#### ELECTRICAL SYSTEM

AC/DC load center, 45-amp. converter/ charger

30-amp. power cord

TV jack and DC receptacle near entrance door

Deep-cycle, Group 31 battery

Coach battery disconnect system

Auxiliary start circuit

Automatic dual-battery charge control

#### OPTIONAL EQUIPMENT

4.000-watt Cummins Onan® MicroQuiet™ gas generator

Additional deep-cycle, Group 31 battery 300-watt DC/AC inverter

#### PLUMBING SYSTEM

City water hook-up

Lockable water tank fill

On-demand water pump

6-gallon LP water heater w/electronic

**Winterization Package:** water heater bypass valve and siphon tube

TrueLevel™ holding-tank monitoring system Manual dump valve

Permanent-mount LP tank w/gauge

#### OPTIONAL EQUIPMENT

Heated electric drainage system

6-gallon 110 V/LP water heater w/electronic ignition, rear auto heater and energy management system (NA 24V)

6-gallon 110 V/LP water heater w/electronic

Exterior wash station w/lighted pump switch

#### SAFETY

Seat belts

Dual airbags

Child seat tether anchor

LP. smoke and carbon monoxide detectors

10 BC fire extinguisher

**Ground fault interrupter** 

High-mount brake lamp

#### WARRANTY<sup>7</sup>

12-month/15,000-mile basic warranty,8 36-month/36,000-mile limited warranty on structure,8 10-year limited parts and labor warranty on roof skin8

- 1 The height of each model is measured to the top of the tallest standard feature and is based on the curb weight of a typically equipped unit. The actual height of your vehicle may vary by several inches depending on chassis or equipment variations. Please contact your dealer for further information.
- Access and Access Premier floorplans feature a wide-body design - over 96". In making your purchase decision, you should be aware that some states restrict access on some or all state roads to 96" in body width. Before making your purchase decision, you should confirm the road usage laws in the states of interest to
- The load capacity of your motor home is designated by weight, not by volume, so you cannot necessarily use all available space when loading your motor home.
- Capacities are based on measurements prior to tank installation. Slight capacity variations can result due to installation annlications
- Capacities shown are tank manufacturer's listed water capacity (W.C.). Actual filled LP capacity is 80% of listing due to overfilling prevention device on tank
- Actual towing capacity is dependent on your particular loading and towing circumstances which includes the GVWR, GAWR, and GCWR, as well as adequate trailer brakes. Please refer to the Operator's Manual of your vehicle for further towing information.
- See separate chassis warranty.
- 8 See your dealer for complete warranty information.

NA Not Available

Not all items available in combination. See dealer for details.

Winnebago Industries'® continuing program of product improvement makes specifications, equipment, model availability, and prices subject to change without notice. Comparisons to other motor homes are based on the most recent information available at printing.

### Décor

Choose from three fabric collections and three cabinet woods with satin nickel hardware.

#### Riviera Sand with Bark UltraLeather™



Main









#### Hearthstone with Marsh UltraLeather







UltraLeather



Bedspread



#### Winter Moss with Putty UltraLeather











Main

Accent

UltraLeather

Bedspread

Carpet







Coffee-Glazed Sierra Maple

**Belmont Maple** 

Forest Cherry

### **Exteriors**

The Access comes with standard graphics or available deluxe graphics. The Access Premier comes with deluxe graphics or available full-body paint.

#### **Access Standard Graphics**



Black STANDARD GRAPHICS



Sunset STANDARD GRAPHICS

#### **Access/Access Premier Deluxe Graphics**



Granite
DELUXE GRAPHICS



Catalina Blue DELUXE GRAPHICS



Light Autumnwood

#### **Access Premier Full-Body Paint**



Hot Silver FULL-BODY PAINT



Silverstone



Antique Bronze
FULL-BODY PAINT



Frosted Blue



THE MOST RECOGNIZED NAME IN MOTOR HOMES™



### **Committed to Service**

We back our motor homes with best-in-class support both before and after the sale:



- 36-month/36,000-mile warranty on structure
- 10-year standard limited parts-and-labor roof skin warranty
- Complimentary 24-hour roadside assistance program
  - RV Technical Assistance Hotline
  - RV Service Appointment Assistance
  - Emergency Trip Interruption
  - Emergency Message Service
  - Nationwide Trip Routing
  - Fee-Free Travelers Cheques



 TripSaver Fast Track Parts guarantees that in-stock warranty parts ship directly to your dealer within 24 hours

Premium Roadside

Assistance

National dealer service network



**GoWinnebago.com** Visit us on the web for more information on all of our motor homes and the latest product updates. Plus, watch videos and see other web-exclusive content in our key feature section.



NYSE listing: WGO

For Sales and Service Information Contact:

Printed in USA

Seat belts are your most important hookup. Always buckle up. © 2010 Winnebago Industries, Inc.