Tour



MIIIII.

-setteres

5 SMARTSPACE

- TO CONTRACTOR CONTRACTOR CONTRACTOR

420D Cumberland with Coffee-Glazed Forest Cherry

Tour

If you are a motor home enthusiast looking for a high-end Class A diesel coach, the 2011 Winnebago Tour® is the one for you. For 2011, this flagship diesel pusher features a striking new exterior design and an equally stunning interior with a new dash design, stylish furniture and the introduction of the all-new tag axle 42QD floorplan. Featuring the Maxum® chassis with a

> 400^{*} horsepower Cummins[®] ISL engine, each Tour floorplan offers upscale amenities, innovative user-friendly features and maximum comfort. The new 42QD is joined by another tag axle model, the 42AD, and two floorplans with full-wall slideouts that are spacious beyond comparison. The 2011 Winnebago Tour isn't just a motor home, it's a lifestyle. Make it yours.

* 2010 EPA emissions-equipped 450-hp ISL engine with adjustable brake and accelerator pedals – Fall 2010 production

One Word: Wow

How spacious is the 2011 Tour? So spacious we were able to include our exclusive extendable sectional sofa in the 40BD, 42QD and 42AD. It's perfectly positioned for watching the 40" LCD TV and experiencing dynamic surround sound from the home theater sound system. The King-Dome[®] in-motion satellite system is available for additional channels on the road while the HD video selection system lets you choose which TV you want to watch. For even more programming flexibility, choose the "Your HD" compatible satellite receiver (requires the available King-Dome in-motion or automatic satellite system) and you'll have the ability to turn your DISH Network[®] service on and off as you desire-an RVer's dream come true.

Don't overlook the stylish interior with residential highlights such as ceramic tile flooring and striking coffee-glazed wood cabinetry. The available electric fireplace in the 40BD, 42QD and 42AD add to the welcoming ambiance. MCD American Duo® roller shades with blackout and solar screens give you total control over light and privacy levels. You'll enjoy maximum interior climate control on warm days thanks to the three powerful cooling units that comprise the TrueAir® Maximum Comfort air conditioning system.



Extendable Sectional Sofa The extendable sectional sofa easily expands for guests in the 40BD, 42QD and 42AD.



Recognized Quality The Recreation Vehicle Dealer Association bestows its annual Quality Circle Award to the manufacturers that provide exceptional products, service and support. Only one manufacturer has received this honor for fifteen consecutive years: Winnebago Industries.[®]

from couch to lounge to bed at the press of a button.

Visit us for the latest updates and expanded key feature content at: **GoWinnebago.com**

The Gold Standard

The Tour galley is a true gem with Corian[®] solidsurface countertops, full-extension drawer slides for more spacious storage and upscale residential appliances such as the microwave/convection oven or the available microwave/speedcook oven. Corian sink covers, a matching backsplash and a glass top over the recessed range make cleanup easy while expanding your prep space. Add the central vacuum system for even more convenient cleaning power. The Aqua-Hot[®] dual zone hydronic heating system delivers a continuous flow of hot water, in addition to providing state-of-the-art zone heating throughout the coach. Enjoy your meals at the dining table/buffet or the BenchMark[®] dinette (available 40BD). The dining table/buffet has a Corian solid-surface top, additional storage and expands for seating guests.





Refrigerator This elegant residential stainless steel refrigerator with french doors and a freezer drawer is available in all models.



Dishwasher The available drawer-style dishwasher is perfectly sized to accommodate larger plates.



Pull-Out Island The pull-out island in the 42QD adds counter space and houses plenty of additional storage.





Relaxing

The perfect bedroom starts with the perfect bed. In the Tour 40CD, 42QD and 42AD, that means a powered king bed that lets you elevate your head for reading or watching TV and the Ideal Rest® Digital Comfort Control mattress with dual firmness controls (powered queen bed with Ideal Rest available 40BD). From the bed, you are surrounded by amenities, including an LCD TV and a ceiling fan. The bedroom stereo system includes a CD/DVD player, iPod/MP3 input, headphone jack and built-in alarm clock. The 40CD and 42QD take the master bedroom concept even further by including a private master bathroom in the rear of the coach complementing the halfbath mid-coach.



Storage A large wardrobe and a chest of drawers let you fully pack for all of your adventures.



Master Bath The 40CD and 42QD offer the privacy of a master bath in addition to a half-bath mid-coach.



Washer/Dryer Laundry is never a hassle when you select the available washer and dryer.

Settle In

The Tour lives up to its name as the perfect touring coach. It starts with the comfort of UltraLeather™ power cab seats with available heating elements. The passenger seat includes a footrest and can be upgraded to an oversized seat. And, no matter who is driving, the tilt/telescoping SmartWheel™ adjusts to the perfect position.

But the star of the show is the RV Radio® with a 6.5" LCD touch screen that also acts as the monitor for the rear camera and sideview cameras. The RV Radio includes a CD player, weather band and iPod/ MP3 input. You can also add Sirius® satellite radio, which includes a receiver, docking port, iPod interface connector and a complimentary six-month subscription.





Cab Seats The cab seats feature UltraLeather, adjustable lumbar support and six-way power adjustments. The available heated seats provide added comfort on cool mornings.



Power Shade The powered MCD American Duo front roller shade features a separate blackout and solar screen. It also functions as a sun screen.







GPS You'll always know where you are and where you are going by adding the in-dash GPS that includes a 7" monitor with split screen function, voice guidance, two remotes and Bluetooth® compatibility.

Built for the Long Haul

The Maxum chassis has up to 220 cubic feet of exterior storage that lets you bring along more of your gear than you ever thought possible. Thanks to innovative storage solutions such as movable panels and an available sliding tray, storing and accessing your gear is a breeze. The sliding tray option comes with a 6' table with folding legs that is perfect for picnics and tailgate parties.

When you arrive at your destination, hookups are quick and easy with connection points located in a centralized service center. The QuickPort® service connection hatch allows the bay door to close even with hoses connected. The 3-Position Controls for the HWH® hydraulic leveling jacks provide control from the service center, entrance door and cab so you can monitor the jacks as they lower into position.

Portable power is provided by the 8,000- or 10,000-watt Cummins Onan® Quiet Diesel™ generator. It includes the automatic generator start system that starts the generator based on a preset indoor temperature or time of your choosing to run your TrueAir Maximum Comfort A/C or charge your batteries.



OnePlace Everything in its place. This systems center lets you monitor and control key systems from one convenient location.



Entertainment Center Choose the available exterior entertainment center with a 32" LCD TV and DVD player to enjoy movies under the awning.



Service Center Color-coded labels make for easy hookups in the convenient service center.


Set Your Coordinates to Maximum Comfort

For years, TrueAir set the standard in RV air conditioning. This year, we're raising the bar with the TrueAir Maximum Comfort A/C. It's the best TrueAir system yet, employing next-generation technology to provide unparalleled climate control and comfort:



Three high-efficiency, low-profile roofmount cooling units deliver unsurpassed cooling power D-shaped formed ductwork optimizes airflow Dual-zone thermo-

stat offers precision cooling Infinitely adjustable ceiling vents provide finite control



For complete details on the new TrueAir Maximum Comfort A/C, visit the key features section at **GoWinnebago.com**.



Rearview Mirror Extra large mirrors provide a great view of the road behind you and include built-in turn signals.

Service Tray The available storage tray slides out both sides of the coach for easy access to stored items.

Floorplans & Specifications

Dimensions shown are for sleeping space only and may vary due to styling differences. Dashed lines denote overhead storage areas. Floorplans and specifications are also available online at **GoWinnebago.com**.



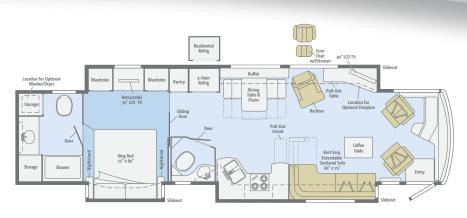


Residential Refrig

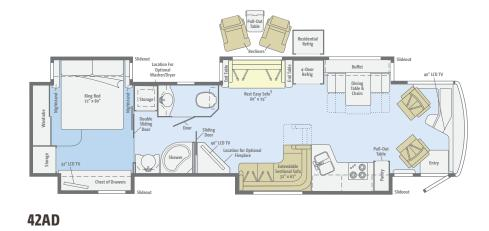
> 4-Door Refrig

Retractable 32" LCD TV

King Bed 72" x 80"



42QD new



† Available with single or dual controls. Dual-control option includes only two seat belts.



Take a Tour We're proud of our processes, state-of-the-art facilities and the people who make Winnebago Industries number one. We invite you to visit our complex in Forest City, Iowa, for a first-hand look at the dedication and technology behind every motor home we build.

Rest Easy Sofa

Visit us for the latest updates and expanded key feature content at: GoWinnebago.com

Enjoy the Ride



34,320-lb. GVWR (40BD & 40CD) 44,320-lb. GVWR (42AD & 42QD) Cummins Turbo-Charged ISL Diesel Engine Allison® 3000 MH 6-Speed Transmission 10,000-lb. Hitch® (40BD & 40CD) 15,000-lb. Hitch® (42AD & 42QD) NeWay® Air Suspension Battery Disconnect System

The perfect diesel pusher experience begins with a chassis designed like no other. Winnebago Industries engineers worked closely with Freightliner®—the proven leader in diesel motor home chassis—to create the Maxum Chassis: a stronger, better performing chassis with a lower center of gravity for unsurpassed ride and handling.

To top it off, the Maxum Chassis offers up to 220 cubic feet of exterior storage so you can load up with everything you need for weeks on the road.

The secret is its revolutionary lowered-rail design combined with our exclusive SuperStructure[®] construction and SmartSpace philosophy that increases the crosscoach storage height for the most efficient use of space.

Superior ride, handling and performance along with unsurpassed storage—the Maxum Chassis is the defining standard in diesel pusher performance.

The Maxum Chassis is backed by a 3-year/50,000mile limited warranty, including towing and roadside assistance and more than 400 North American service locations, 93 Freightliner RV Oasis locations and a 24/7 help line.

40BD	40CD	42QD new	42AD
40'9"	40'9"	42'11"	42'11"
12'10"	12'9"	12'11"	12'11"
8'5.5"	8'5.5"	8'5.5"	8'5.5"
220	200	207	193
15'	18'	14'6"	20'
7'	7'	7'	7'
8'0.5"	8'0.5"	8'0.5"	8'0.5"
90	90	90	90
57/94	54/117	53/105	53/105
30	30	30	30
100	100	150	150
44,320	44,320	59,320	59,320
34,320	34,320	44,320	44,320
14,320	14,320	14,320	14,320
20,000	20,000	30,000	30,000
276"	276"	279" + tag	279" + tag
	40'9" 12'10" 8'5.5" 220 15' 7' 8'0.5" 90 57/94 30 100 44,320 34,320 14,320 20,000	40'9"40'9"12'10"12'9"8'5.5"8'5.5"22020015'18'7'7'8'0.5"8'0.5"909057/9454/117303010010044,32044,32034,32034,32014,32014,32020,00020,000	40'9"40'9"42'11"12'10"12'9"12'11"8'5.5"8'5.5"8'5.5"22020020715'18'14'6"7'7'7'8'0.5"8'0.5"8'0.5"90909057/9454/11753/10530303010010015044,32044,32059,32034,32014,32014,32014,32020,00030,000

No Shortcuts – No Compromises

You can compare features. You can compare styles. But when it comes to quality construction, there is no comparison. Only motor homes manufactured by Winnebago Industries harness the legendary strength and durability of our SuperStructure construction process—a process we've been perfecting for more than 50 years.

SuperStructure means a solid framework, steel and aluminum substructures and components built in-house to our exacting standards. It means managing each detail to ensure the integrity and quality of every coach. It means barcoding parts to save time during service and running every coach through a gauntlet of tests, including a high-pressure water test, before it leaves the factory.

Where other manufacturers cut corners, SuperStructure ensures the features you can't see are treated with the same care as the ones you can. When you buy a Winnebago motor home, you are getting a coach that is built for you— and built to last.



The crowned, one-piece **fiberglass roof** is backed by a 10-year limited parts-and-labor roof skin warranty. Fiberglass offers superior strength and durability over less attractive rubber roofs found on so many competitive models that can streak and degrade over time.

Durable, lightweight **Thermo-Panel®** sidewalls combine fiberglass, highdensity block-foam insulation and the inner wall surface with aluminum support structures.

Metal substructures secure cabinets and appliances to add safety and stability.

An **electrodeposition coating** helps protect critical steel components.



Specially engineered interlocking joints connect the floor, sidewalls and roof into a cohesive unit.



MAXUM® FREIGHTLINER® CHASSIS

34,320-Ib. GVWR (40BD, 40CD)

44,320-lb. GVWR w/tag axle (42QD, 42AD)

400-hp Cummins® turbo-charged ISL 8.9L diesel engine

450-hp Cummins 2010 EPA emissionsequipped turbo-charged ISL 8.9L diesel engine (fall 2010 production includes adjustable brake and accelerator pedals).

Allison[®] 3000 MH 6-speed electronic transmission w/engine compression brake

Information display center

NeWay® front and rear suspension

160-amp. alternator

Air brakes w/ABS

HWH® automatic leveling jacks w/3-Position Controls

Tow power package w/7-pin trailer wiring and I.P. wiring

Trailer Hitch⁶: 10,000-lb. drawbar/500-lb. maximum vertical tongue weight (40BD, 40CD)

Trailer Hitch⁶: 15,000-lb. drawbar/1,500-lb. maximum vertical tongue weight (42QD, 42AD)

Stylized aluminum wheels

CAB CONVENIENCES

Cab Seats: armrests, lumbar support, multi-adjustable recline and six-way power pedestals

Passenger seat footrest

RV Radio®/Rearview Monitor System: 6.5" LCD color touch screen, CD player w/remotes, weather band, iPod/MP3 input, rearview color camera w/one-way audio and sideview camera system

Tilt/telescoping SmartWheel[™] steering wheel

Cruise control

Power door locks w/remote keyless entry

Electric adjustable mirrors w/defrost and turn signal light in lower glass

12-volt powerpoints

Powered stepwell cover

Dual two-speed built-in defroster fans

MCD American Duo[®] solar/blackout roller shades; powered for windshield, manual for driver/passenger windows

Chassis/house battery radio power switch

Dual map lights

C.B. wire prep

OPTIONAL EQUIPMENT

GPS navigation system

Sirius® Satellite Radio: 6-month complimentary subscription and iPod interface connector Heated seats

Heated, queen passenger seat

40" LCD HDTV

Home Theater Sound System: CD/DVD player, receiver, amplifier, 5 speakers and subwoofer

Amplified digital TV antenna Area rug (lounge area 40BD, 42QD and rear bathroom 40CD. 42QD)

Key-activated slideroom master lock switch

HD video selection system

Satellite system ready (front and bedroom)

OnePlace[®] systems center

Tinted, dual-glazed, thermo-insulated coach windows

Vinyl ceiling

Dimmer switch

Powered roof vent (galley and bath)

Mini blinds (bath 42CD, 42QD, 42AD) MCD American Duo solar/blackout roller

shades (lounge, dinette, bedroom)

OPTIONAL EQUIPMENT Dirt Devil® central vacuum cleaner w/vac pan

Stackable washer/dryer

King-Dome® in-motion satellite dish, dual LNB, HD-ready (front and bedroom) King-Dome automatic satellite dish antenna, HD-ready (front and bedroom) Powered digital antenna Electric fireplace (40BD, 42QD, 42AD) "Your HD"-compatible satellite TV receiver

GALLEY

Corian[®] countertops, backsplash and sink covers

4-door refrigerator/freezer w/icemaker Stainless steel microwave/convection oven w/sensor cook and vented range fan

3-burner range top w/glass cover and storage below

Filtered cold-water faucet

Soap dispenser

OPTIONAL EQUIPMENT

Stainless steel Maytag® refrigerator w/french doors, freezer drawer, water and ice dispenser (includes 2,800-watt inverter and 2 additional 12-volt coach batteries) Stainless steel drawer-style dishwasher Stainless steel microwave/speedcook oven w/exterior vented range fan

BATH

Corian countertop

Flexible showerhead

Moen[®] Posi-Temp[®] shower valve

Textured glass shower door

Skylight Soap dispenser

Porcelain toilet

BEDROOM

32" LCD HDTV

Stereo System: AM/FM, CD/DVD, alarm clock, iPod/MP3 input, headphone jack, speakers (2)

Ceiling fan

Queen bed w/innerspring mattress (40BD)

Powered king bed w/Ideal Rest[®] digital comfort control mattress and remote controls (40CD, 42QD, 42AD)

Bedspread, pillows and shams Hamper

OPTIONAL EQUIPMENT

Queen or king bed w/ldeal Rest digital comfort control mattress (40BD)

Powered queen bed w/Ideal Rest digital comfort control mattress (40BD)

EXTERIOR

Auxiliary docking lamps Driver's side service light Powered acrylic patio awning w/wind sensor Powered acrylic entrance awning Acrylic window awnings Storage compartments w/movable panels KeyOne[™] lock system Lighted storage compartments Main entrance w/screen door 4 storage containers w/lids 7' folding stepladder Porch and stepwell light Automatic entrance steps Rear ladder Lower front protective mask Double clear-coat exterior Rear mud flaps

Stainless steel full-width rear mudguard

OPTIONAL EQUIPMENT

Entertainment Center: 32" LCD TV, AM/FM stereo, CD/DVD player w/remote, iPod/MP3 input w/iPod connector, TV jack, radio antenna, power outlets, speakers (2), subwoofer w/pump switch, glove holder, black holdingtank flushing system, paper towel holder,

portable satellite dish hookup. 20' sewer hose.

TrueLevel[™] holding-tank monitoring system

Winterization Package: water heater bypass

Full coach water filtration system

Permanent-mount LP tank w/gauge

Heated holding-tank compartment

OPTIONAL EQUIPMENT

Child tether seat anchor (40BD)

LP. smoke and carbon monoxide detectors

12-month/15,000-mile basic warranty,⁸

36-month/36,000-mile limited warranty on

structure,⁸ 10-year limited parts-and-labor

1 The height of each model is measured to the top of the tallest

standard feature and is based on the curb weight of a typically

equipped unit. The actual height of your vehicle may vary by

several inches depending on chassis or equipment variations

Please contact your dealer for further information.

4 Capacities are based on measurements prior to tank

5 Capacities shown are tank manufacturer's listed water

due to overfilling prevention device on tank.

8 See your dealer for complete warranty information

Not all items available in combination. See dealer for details.

Winnebago Industries" continuing program of product improvement

makes specifications, equipment, model availability and prices sub-

ject to change without notice. Comparisons to other motor homes

are based on the most recent information available at printing.

installation. Slight capacity variations can result due to

capacity (W.C.). Actual filled LP capacity is 80% of listing

6 Actual towing capacity is dependent on your particular loading

and GCWR, as well as adequate trailer brakes. Please refer

to the Operator's Manual of your vehicle for further towing

and towing circumstances which includes the GVWR, GAWR,

2 Tour floorplans feature a wide-body design – over 96[®]. In

making your purchase decision, you should be aware that

some states restrict access on some or all state roads to 96" in

confirm the road usage laws in the states of interest to you.

3 The load capacity of your motor home is designated by weight,

body width. Before making your purchase decision, you should

not by volume, so you cannot necessarily use all available space

soap dispenser

valve and siphon tube

On-demand water pump

Water supply hose w/reel

10 BC fire extinguisher

Ground fault interrupter

Daytime running lamps

High-mount brake lamps

WARRANTY⁷

warranty on roof skin⁸

when loading your motor home.

installation applications.

7 See separate chassis warranty.

NA Not Available

SAFETY

Seat belts

Fog lamps

90" slideout storage compartment tray w/6' table w/folding legs

Portable refrigerator/freezer Polished stainless steel on lower valance doors and panels

HEATING & COOLING SYSTEM

TrueAir® Maximum Comfort A/C: three 13,500 BTU roof air conditioners w/heat pump and condensate pump

Aqua-Hot[®] 450 hydronic dual-zone heating system w/continuous hot water

ELECTRICAL SYSTEM W/QUICKPORT®

Service Center: lighted, 120V AC power, cable input, power cord

PowerLine[®] energy management system

Auxiliary start circuit

50-amp. power cord

2,000-watt inverter/charger w/remote panel (2,800-watt w/refrigerator/freezer upgrade)

8,000-watt Cummins Onan[®] Quiet Diesel[™] generator (40BD, 40CD)

10,000-watt Cummins Onan Quiet Diesel generator (42QD, 42AD)

AC/DC electrical distribution system

4 maintenance-free AGM (Absorbed Glass Mat) sealed batteries (6 batteries w/optional french door refrigerator)

Battery disconnect system (coach and chassis)

Automatic dual-battery charge control Shoreline/generator automatic changeover switch

Solar panel battery charger

Power cord reel

generator (40BD, 40CD)

Chassis battery charger/maintainer Automatic generator start system

10,000-watt Cummins Onan Quiet Diesel

Service Center: lighted, pressurized city water

hook-up w/diverter fill, fresh water drain, drainage valves, exterior wash station

PLUMBING SYSTEM

W/OUICKPORT &

QUICKCONNECT[®]

OPTIONAL EQUIPMENT



Choose from three elegant fabric collections, and six cabinet finishes with satin nickel hardware to create the interior that suits your style.

Night Sky with Stucco UltraLeather™











Carpet

Sterling with Putty UltraLeather



Cumberland with Wheatfields UltraLeather



Main



Accent



UltraLeather



Bedspread



Carpet



Belmont

Belmont Maple



Forest Cherry



Honey Cherry




Coffee-Glazed Belmont Maple



Coffee-Glazed Forest Cherry

Exteriors

Stylize your Tour with one of six exceptional full-body paint options.




WINNEBAGO

THE MOST RECOGNIZED NAME IN MOTOR HOMES



Be Part of Something Special

WIT Club Winnebago owners are like family. Joining the Winnebago- • Caravans and Rallies Itasca Travelers Club is a great way • Local and State to meet and travel with other Winnebago enthusiasts.



- Group Activities
- RV Travel Benefits





Committed to Service

We back our motor homes with best-in-class support both before *and* after the sale:

- 12-month/15,000-mile basic limited warranty
- 36-month/36,000-mile warranty on structure
- 10-year standard limited parts-and-labor roof skin warranty
- Complimentary 24-hour roadside assistance program
 - RV Technical Assistance Hotline
 - RV Service Appointment Assistance
 - Emergency Trip Interruption
 - Emergency Message Service
 - Nationwide Trip Routing
 - Fee-Free Travelers Cheques



TripSaver Fast Track Parts guarantees that in-stock warranty parts ship directly to your dealer within 24 hours National dealer service network

GoWinnebago.com Visit us on the web for



THE MOST RECOGNIZED NAME IN MOTOR HOMES"

NYSE listing: WGO

For Sales and Service Information Contact:

Printed in USA

Seat belts are your most important hookup. Always buckle up. © 2010 Winnebago Industries, Inc.

