






EXPLORE, LIVE, RELAX

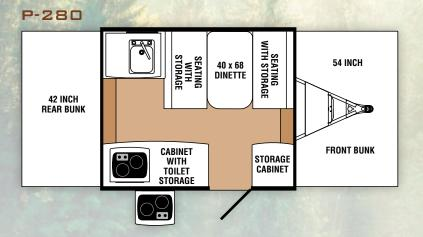


 $\frac{\text{PALOMINO}}{\text{P-SERIES}}$

Easy is the best word to describe the spirited P-Series. These lightweight, compact units are easy to afford, easy to tow, and easy to enjoy. They're designed with lots of popular features to make your camping trips comfortable and enjoyable. Add quality construction, and you've got a camping trailer that will give you years of long-lasting value.



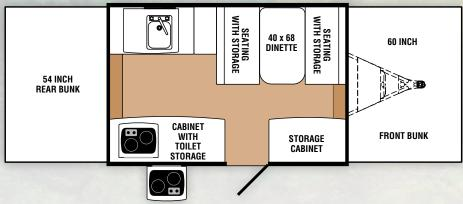






Copper Decor

P-2100





P-SERIES SPECS	P-280	P-2100
Travel Length	11' 10"	13' 10"
Travel Width	85"	85"
Travel Height	52"	52"
Interior Open Length	16' 8"	20' 2"
Interior Open Height	6' 7"	6' 7"
Front Sleeping Area	54" x 80"	60" x 80"
Rear Sleeping Area	42" x 80"	54" x 80"
Tire Size	12"	12"
Tire Load Range	5 Bolt C	5 Bolt C
Hitch Weight - (Approx.) Dry	133 lbs.	243 lbs.
Axle Weight - (Approx.) Dry	1260 lbs.	1394 lbs.
Cargo Capacity - (Approx.) Dry	830 lbs.	696 lbs.
Total Dry Weight	1393 lbs.	1637 lbs.

P-SERIES STANDARDS & OPTIONS

STANDARDS

- 7' Awning (9' on P-2100)
- (4) B.A.L. Jacks with Sand Pads (2 on P-280)
- 25 AMP Converter with Battery Charger
- · Entry Step
- Exterior Aluminum Surface
- Filon® Fiberglass One-Piece Roof
- Five-Piece Tent
- Inside/Outside Stove —2 Burner
- LP Bottle
- Roof Air Ready (Roof Supports)
- · Side Mounted Roof Vent
- Spare Tire and Bracket
- 3" Tubular Steel Frame with Powder Coat
- Under Floor Water Tank (18 Gal.)
- Window Curtains and Vented Bed End Curtains

- 20,000 BTU Suburban Furnace
- Air Conditioning —13,500 BTU
- Aluminum Wheels
- Battery Box
- Bunk Light with Fan
- Create-A-Breeze[™] Fan
- Dometic® Refrigerator— 3-Way (2 Cu. Ft.)
- Double LP Gas Bottles with Cover
- Electric Brakes
- · Hanging Pantry
- · Outside Gas Grill
- Potti Privacy Drape
- Screen Room with Privacy Flaps
- Heated Mattresses





PALOMINO Y-SERIES

Y-SERIES SPECS	Y-4100	Y-4101	Y-4102	Y-4104	Y-4120	Y-4123	Y-4124	Y-4125	Y-4127
Travel Length	13' 10"	13' 10"	15' 10"	13' 10"	15' 10"	17' 10"	15' 10"	15' 10"	17' 10"
Travel Width	85"	85"	85"	85"	85"	85"	85"	85"	85"
Travel Height	52"	52"	56"	52"	56"	56"	56"	56"	56"
Interior Open Length	20' 2"	20' 2"	20' 2"	20' 2"	23' 10"	23' 10"	23' 10"	23' 10"	23' 10"
Interior Open Height	6' 7"	6' 7"	6' 7"	6' 7"	6' 7"	6' 7"	6' 7"	6' 7"	6' 7"
Front Sleeping Area	60" x 80"	60" x 80"	60" x 80"	60" x 80"	66" x 80"				
Rear Sleeping Area	54" x 80"	54" x 80"	54" x 80"	54" x 80"	60" x 80"				
Tire Size	12"	12"	13"	12"	13"	13"	13"	13"	13"
Tire Load Range	5 Bolt C	5 Bolt C	5 Bolt D	5 Bolt C	5 Bolt D				
Hitch Weight - (Approx.) Dry	325 lbs.	253 lbs.	152 lbs.	250 lbs.	199 lbs.	249 lbs.	219 lbs.	188 lbs.	232 lbs.
Axle Weight - (Approx.) Dry	1476 lbs.	1407 lbs.	1801 lbs.	1540 lbs.	1851 lbs.	1804 lbs.	1892 lbs.	1797 lbs.	2172 lbs.
Cargo Capacity - (Approx.) Dry	449 lbs.	517 lbs.	1046 lbs.	452 lbs.	949 lbs.	946 lbs.	888 lbs.	1014 lbs.	1148 lbs.
Total Dry Weight	1801 lbs.	1660 lbs.	1953 lbs.	1790 lbs.	2050 lbs.	2053 lbs.	2111 lbs.	1985 lbs.	2404 lbs.

Y-SERIES STANDARDS & OPTIONS

STANDARDS

- 11' Awning (9' on Y-4100, Y-4101, Y-4102 and Y-4104)
- B.A.L. Jacks with Sand Pads (4)
- · Clothes Bar
- 25 AMP Converter with Battery Charger
- Entry Step
- Exterior 120 Volt GFI Outlet
- Exterior Fiberglass Surface
- Filon® Fiberglass One-Piece Roof
- Five-Piece Tent
- Hot Water/Outside Shower with Water Filter (Std. on Y-4104 and Y-4124 Only)
- Inside/Outside Stove —3 Burner
- Kitchen Faucet with Water Pump

- LP Bottle and Cover
- Patio Light
- Potti Privacy Drape (Std. on Y-4104 and Y-4124 Only)
- Roof Air Ready-Pre-Framed 14 x 14
- Spare, Tire, Bracket and Cover
- Sliding Storage Tray on Trunk Models
- Torsion Independent Suspension Easy Lube Axle
- 3" Tubular Steel Frame with Powder Coat (Y-4100 and Y-4101 Only)
- 4" Tubular Steel Frame with E-Coat Paint (N/A on Y-4100 and Y-4101)
- 23 Gal. Under Floor Water Tank
- Window Curtains and Vented Bed End Curtains
- · Outside Gas Grill

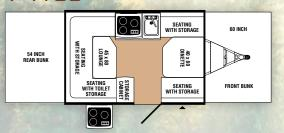
- 20,000 BTU Suburban Furnace
- Air Conditioning 13,500 BTU
- · Aluminum Wheels
- AM/FM CD Player
- Battery Box
- · Bunk Light with Fan
- Canadian Bottles and Tags
- Create-A-Breeze[™] Fan (Mandatory Option)
- Dometic® Refrigerator 3-Way (2 Cu. Ft.)
- · Double LP Gas Bottles with Cover
- Electric Brakes (Mandatory Option)
- Electric Lift
- Hanging Pantry

- Hanging Wardrobe (N/A on Y-4100 and Y-4102)
- Hot Water/Outside Shower with Water Filter (Std. on Y-4104 and Y-4124)
- Potti Privacy Drape (Std. on Y-4124)
- Screen Room with Privacy Flaps
- Heated Mattresses (Mandatory Option)
- CO Detector (Mandatory Option)

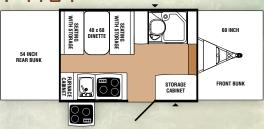


Copper Decor

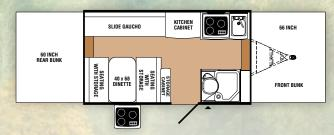
Y-4100



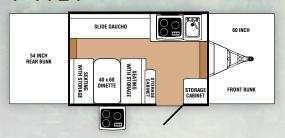
Y-4104



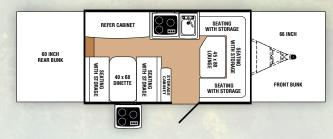
Y-4124



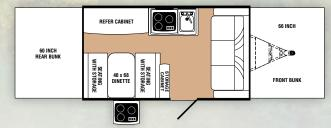
Y-4101



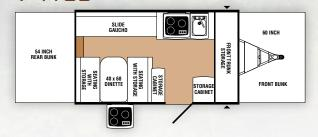
Y-4120



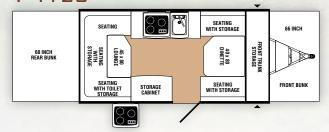
Y-4125

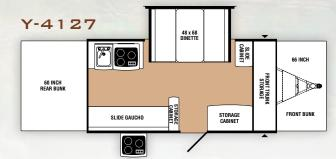


Y-4102



Y-4123











- One-piece fiberglass roof with awning standard on all models.
 Roof comes standard with A/C ready framing. A/C option on all tent campers.
- 2. Create-A-Breeze[™] fan on Y-Series, M-Series, and Banshee models.
- 3. Powder coated rafter poles and bed bows for a cleaner look.
- 4. 4" quilted top mattresses
- 5. Full perimeter aluminum bed frame with plywood bunk ends.
- 6. Double-wide lifter posts standard on all models (except P-Series).
- 7. Powder coated and e-coated tubular steel frames with 23 gallon under floor water tanks —18 gallon on 8 ft. and 10 ft. frames.
- 8. Independent torsion axle suspension with easy lube hubs (except P-Series).
- 9. Exterior mounted 120 volt GFI outlet, outside patio light and exterior range/grill bar (except P-Series).
- 10. One-piece anodized aluminum extrusion wall caps.
- 11. Vacuum bonded fiberglass sidewalls (except P-Series)
- 12. 5-piece Vinylon tenting system with child safety flaps and full perimeter rain flaps standard on all models.

OVER 40 YEARS



OF EXPERIENCE BRINGS YOU SUPERIOR DESIGN



PALOMINO M-SERIES

Get ready for adventure with these M-Series folding campers. They come in four popular floorplans including two slideout models that offer enhanced living space. Whichever model you choose, you get a great family camper that's loaded with convenient features. The M-Series is easy to set-up and fold-down, so the fun starts sooner and you can be off on your next adventure in a jiffy.



M-SERIES STANDARDS & OPTIONS

STANDARDS

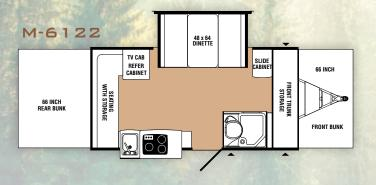
- 3-Burner Cook Top
- 13' Awning (11' on M-6122 and M-6128)
- B.A.L. Jacks with Sand Pads (4)
- Bunk Light with Fan (Two)
- Cable Ready
- · Clothes Bar
- 25 AMP Converter with Battery Charger
- Electric Brakes
- Entry Step
- Exterior 120 Volt GFI Outlet
- Exterior Fiberglass Surface
- Filon® Fiberglass One-Piece Roof

- Five-Piece Tent
- Galley Extension Table
- Hot Water/Outside Shower (Opt. on M-6147)
- · Kitchen Faucet with Water Pump
- LP Bottle and Cover
- Outside Gas Grill
- Patio Light
- Potti Privacy Drape (Opt. on M-6147)
- Roof Air Ready
- Spare Tire, Bracket and Cover
- Storage Tray
- Torsion Independent Suspension Easy Lube Axle

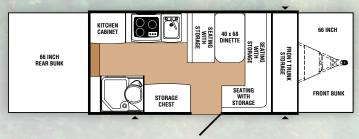
- Outside Speakers
- AM/FM CD Player
- Aluminum Wheels
- 4" Tubular Steel Frame with E-Coat Paint
- Under Floor Water Tank (23 Gal.)
- · Water Filter
- Window Curtains and Vented Bed End Curtains

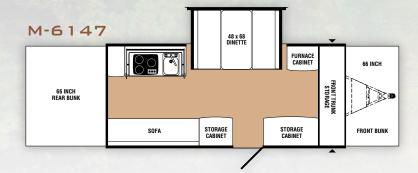
- 20,000 BTU Suburban Furnace
- Air Conditioning—13,500 BTU
- Battery Box
- Canadian Bottles and Tags

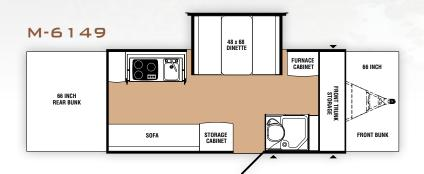
- Create-A-Breeze[™] Fan (Mandatory Option)
- Dometic® Refrigerator—3-Way (2 Cu. Ft.)
- · Double LP Gas Bottles with Cover
- Electric Lift
- Hanging Pantry
- Hanging Wardrobe (N/A on M-6147 and M-6149)
- Hot Water/Outside Shower (M-6147 Only)
- Potti Privacy Drape (Std. on M-6128 and M-6149)
- Screen Room with Privacy Flaps
- Heated Mattresses (Mandatory Option)



M-6128







				The second secon
M-SERIES SPECS	M-6122	M-6128	M-6147	M-6149
Travel Length	17' 10"	17' 10"	19' 10"	19' 10"
Travel Width	85"	85"	85"	85"
Travel Height	56"	56"	56"	56"
Interior Open Length	23' 10"	23' 10"	25' 4"	25' 4"
Interior Open Height	6' 7"	6' 7"	6' 7"	6' 7"
Front Sleeping Area	66" x 80"	66" x 80"	66" x 80"	66" x 80"
Rear Sleeping Area	66" x 80"	66" x 80"	66" x 80"	66" x 80"
Tire Size	13"	13"	13"	13"
Tire Load Range	5 Bolt D	5 Bolt D	5 Bolt D	5 Bolt D
Hitch Weight - (Approx.) Dry	311 lbs.	192 lbs.	314 lbs.	303 lbs.
Axle Weight - (Approx.) Dry	2195 lbs.	2040 lbs.	2160 lbs.	2406 lbs.
Cargo Capacity - (Approx.) Dry	869 lbs.	1280 lbs.	1172 lbs.	914 lbs.
Total Dry Weight	2506 lbs.	2232 lbs.	2474 lbs.	2709 lbs.

The M-6122, M-6128 and M-6149 bathroom for all around convenience.





Copper Decor



PALOMINO BANSHEE OFF-ROAD

"You've decided you want to journey off-road and camp in the wilderness – but not on the ground. The new Banshee Off-Road Camping Trailer is your answer. We've built it with a strong frame set upon 15" tires including torsion independent suspension and electric brakes. You won't need to worry about where you go because the new Banshee is fully equipped with all the usual amenities you'll need while away from home. You can even get yours equipped with a hot water outside shower and heated mattress for those cool nights. Topping it all off is a large standard front deck for all your toys. How good is that!"



BANSHEE STANDARDS & OPTIONS

STANDARDS

- 11' Awning (9' on B-1)
- B.A.L. Jacks with Sand Pads (4)
- · Clothes Bar
- 25 AMP Converter with Battery Charger
- Double LP Gas Bottles with Cover
- Electric Brakes
- Entry Step (2-Step)
- Exterior 120 Volt GFI Outlet
- Exterior Fiberglass Surface
- Filon Fiberglass One-Piece Roof

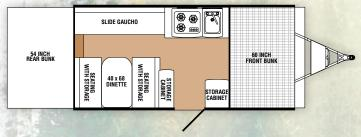
- Five-Piece Tent
- Galley Extension Table
- Inside Stove (3-Burner)
- Kitchen Faucet with Water Pump
- Outside Gas Grill
- Patio Light
- · Roof Air Ready, Pre-Framed 14x14
- Spare Tire and Bracket
- Torsion Independent Suspension Easy Lube Axle
- Aluminum Wheels

- Under Floor Water Tank (23 Gal.)
- Window Curtains & Vented Bed End Curtains

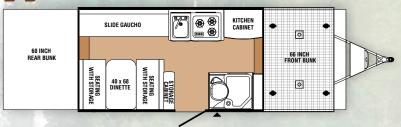
- · 20,000 BTU Suburban Furnace
- AM/FM CD Player
- Air Conditioning 13,500 BTU
- Battery Box
- · Bunk Light with Fan
- Canadian Bottles & Tags

- Create-A-Breeze[™] Fan (Mandatory Option)
- Dometic® Refrigerator (3-Way, 2 Cu. Ft.)
- Electric Lift
- Hanging Pantry
- Hanging Wardrobe (N/A on B-1)
- Hot Water/Outside Shower with Water Filter (Std. on B-2, B-3 & B-5)
- Potti Privacy Drape (Std. on B-2, B-3 & B-5)
- Screen Room with Privacy Flaps
- Heated Mattresses (Mandatory Option)

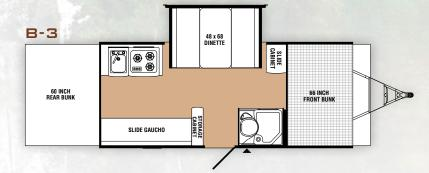


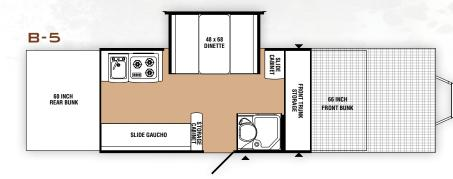


B-2



BANSHEE SPECS	B-1	B-2	B-3	B-5
Travel Length	18' 8"	20' 9"	20' 8"	24' 9"
Travel Width	85"	85"	85"	85"
Travel Height	64"	64"	64"	64"
Interior Open Length	20' 2"	23' 10"	23' 10"	25' 6"
Interior Open Height	6' 7"	6' 7"	6' 7"	6' 7"
Front Sleeping Area	60" x 80"	66" x 80"	66" x 80"	66" x 80"
Rear Sleeping Area	54" x 80"	60" x 80"	60" x 80"	60" x 80"
Tire Size	15"	15"	15"	15"
Tire Load Range	15 Bolt C	15 Bolt C	15 Bolt C	15 Bolt C
Hitch Dry Weight (Approx.)	322 lbs.	363 lbs.	384 lbs.	318 lbs.
Axle Dry Weight (Approx.)	2110 lbs.	2258 lbs.	2535 lbs.	2984 lbs.
Total Dry Weight	2432 lbs.	2621 lbs.	2919 lbs.	3302 lbs.
Cargo Capacity (Approx.) Dry	1183 lbs.	985 lbs.	758 lbs.	3750 lbs.
Front Deck Size	54" x 83"	54" x 83"	54" x 83"	100" x 83"







ITS TIME TO TAKE THE ROADS LESS TRAVELED

2011 PALOMINO | CAMPING TRAILER FEATURES AND OPTIONS







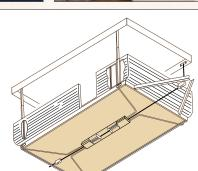
















CRANK-UP LIFT SYSTEM

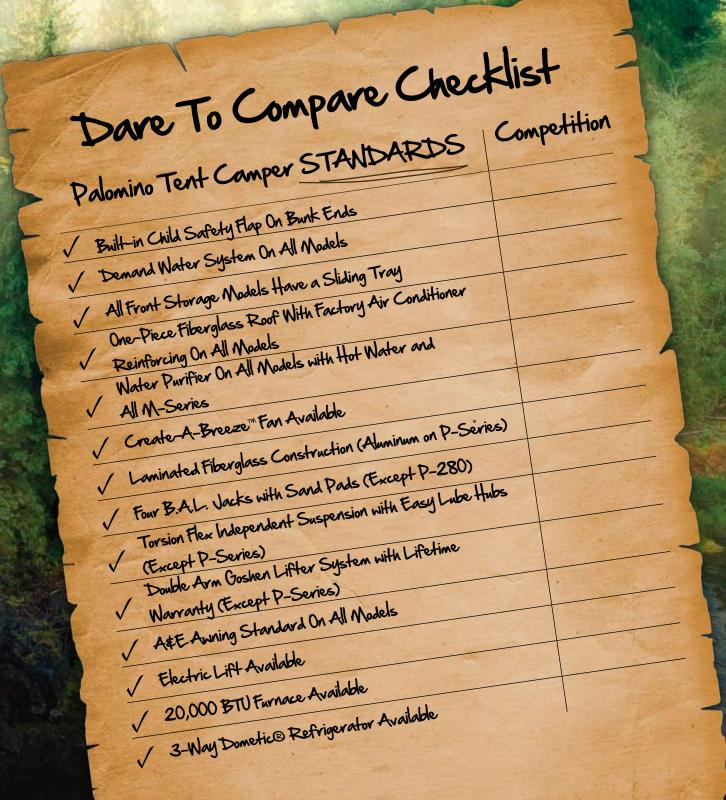
- The drive system is enclosed for protection from weather and road conditions.
- The underneath location of the system allows for easy inspection and maintenance. Grease zerks are located top and bottom of the main tube to allow yearly maintenance.
- A single cable capable of 3,200 lbs. tensile strength rotates around the rear cable pulley and pushes the four flexible steel push rods up the lifter posts.
- · Flexible steel push rods.
- Three stage plated lift post.

- 1. Secure double wide lift posts (N/A P-Series)
- An optional 10 bladed, 3 speed Create-A-Breeze[™]
 Fantastic Vent
- 3. Standard outside grill and work table (Opt. on P-Series)
- 4. Standard inside/outside stove (P-Series and Y-Series only)
- 5. Optional outside shower with hot and cold water
- 6. Sliding A.B.S. storage tray for easy access
- Exclusive three flap tent assembly system with built-in child safety flap
- 8. Optional screen room
- Roomy low step slide system for easy access and increased head room
- 10. Retractable clothes rod and bunk light with fan



A BETTER RETURN ON YOUR INVESTMENT.

Palomino offers you more features and higher quality. Compare Palomino to other tent campers on the market and you'll agree that Palomino is an outstanding value that other brands simply can't match. From safety features to amenities, Palomino leads the pack in quality and value.





PALOMINO RV ENCOURAGES YOU TO BUY LOCALLY

Palomino RV strongly encourages our retail customers to purchase from their local dealership whenever possible due to the following factors:

- Our Dealers are, as a rule, independently owned and operated businesses. Outside of those customers they personally sold products to, they are not contractually obligated to perform warranty service on Palomino products that were purchased elsewhere. There may be an occasion that you would be required to return to the point of purchase to satisfy warranty requirements.
- Although many dealerships will eventually service products not purchased at their place of business, they will usually take care of their customers and other Palomino customers who are traveling away from their local dealer as they would their own.
- Local purchases allow a customer to establish a relationship with a dealer close to home. This relationship provides the customer with a convenient location for service and support from a "home town" professional.

- The opportunity for a thorough PDI (Pre-Delivery Inspection) and product orientation is an additional benefit of buying from your local dealer, further providing the opportunity for refresher courses or the ability to get questions answered much more conveniently.
- For our Canadian customers, there are also requirements which
 must be met to bring an RV purchased out of the country to their
 home. Although not insurmountable, these requirements may
 involve such things as additional inspections and certifications,
 taxes and fees. Your local Canadian Dealer is a professional at
 meeting these requirements.

Palomino RV's goal is for all RV Owners to fully enjoy their RV experience. In light of this goal, and considering the advantages of buying local, we encourage you to be thorough when determining what product to purchase and which dealer to purchase it from as both are key to your ultimate satisfaction and the realization of your dreams.



FREE EMERGENCY ROADSIDE
ASSISTANCE SERVICE
ADMINISTERED BY COACH-NET*.
ASK YOUR DEALER FOR MORE
INFORMATION.

Palomino RV

1047 East M-86 • Colon, MI 49040 Phone: (269) 432-3271 • Fax: (269) 432-2516 www.palominorv.com

All illustrations and specifications contained in this literature are based on the latest product information at time of publication. Palomino RV reserves the right to make changes in prices, colors, materials, equipment and specifications and to discontinue models at anytime without notice or obligation and assumes no responsibility for any error in this literature.

Palomino camping trailers are designed to meet the varied needs of the customer. It is the responsibility of the owner to select the proper load combination for their individual needs without exceeding the listed axle weight capacities.

Dealer