



2011 Décors Options

Choosing Sabre was easy, now you can make it your own. Choose the designer décor that fits your taste.



Your Sabre comes with residential Shaw® nylon carpet with R2X® — the industry's most innovative carpet stain and soil repelling system.



Spice



Hardwood Cabinets



3 YEAR LIMITED WARRANTY Standard on all hardwood cabinet doors.











Basil

Caramel

Autumn Harvest








WIDE OPEN SPACE

The wide open style of the Sabre interior is designed for comfortable, carefree living. Large picture windows bring in the beauty of the outside world while residential features recreate the comforts of home.

Shown in Autumn Harvest décor with optional ceiling fan, air mattress hide-a-bed, and Beauflor® plank wood pattern flooring.





KITCHEN CONVENIENCES

The Sabre kitchen is a real step-saver, designed to make meal preparation quick and easy. A host of special features make it attractively efficient. Handy features include the pull-out faucet with sprayer, food grade sink cover that doubles as a cutting board, name brand appliances, and residential size overhead cabinets to name just a few. The optional free-standing dinette includes a leaf extension plus flip-up storage underneath the seats and table.











Residential Wood Front Refrigerator

22" Oven

Optional Solid Surface Countertops with Sink Lids

Shown with optional solid surface countertop, fireplace, and upgraded slide-out fascia. MODEL 31 CKTS CARAMEL DÉCOR

lineliensteel



AN ATTITUDE OF COMFORT

Model 31 CKTS || Caramel décor

The Sabre is all about comfort and nowhere is that attitude more evident than in the bedroom. A queen size pillow top innerspring mattress ensures sleeping comfort while two large windows provide refreshing cross ventilation. There's storage galore with a handsome residential dresser, large sliding wardrobe with shoe shelf, wardrobe cabinet, and extra overhead storage cabinets. This model features a curved stairwell that leads to the bedroom and spacious bathroom complete with home-like fixtures.



MODEL 31 CKTS

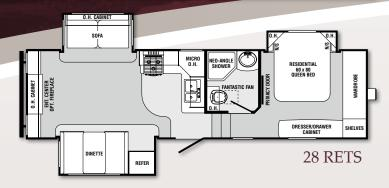
Shown in Caramel décor with optional La-Z-Boy[®] recliners, solid surface countertops, fireplace, air mattress hide-a-bed, free-standing dinette, and upgraded slide-out fascia.

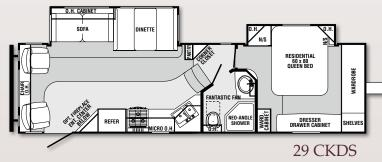
Part all

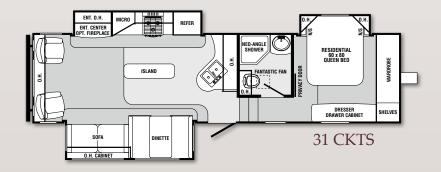
interest of the

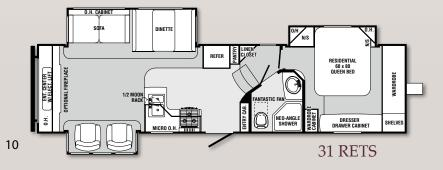


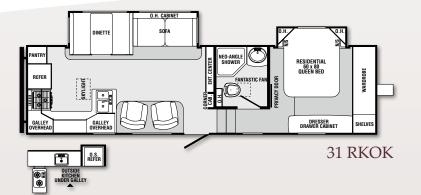
FIFTH WHEEL FLOORPLANS

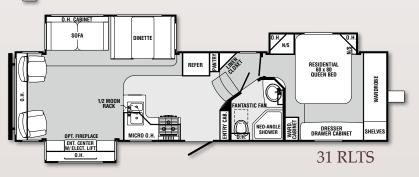


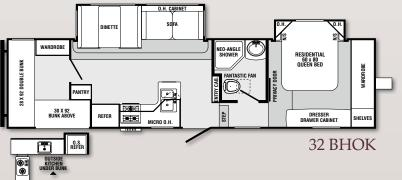


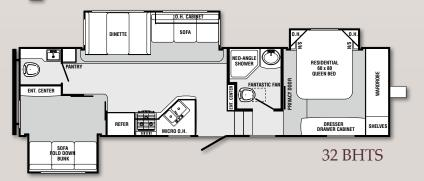


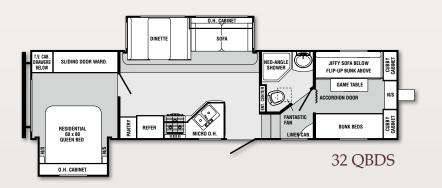


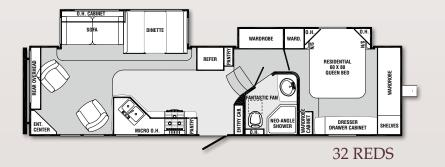










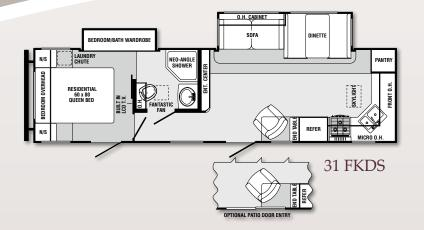


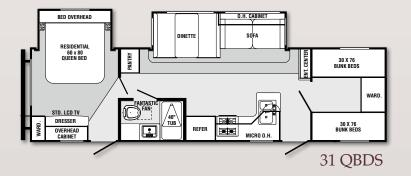
| MODEL | 28 RETS | 29 CKDS | 31 CKTS | 31 RETS | 31 RKOK | 31 RLTS | 32 BHOK | 32 BHTS | 32 QBDS | 32 REDS |
|--|---------|----------|---------|---------|---------|---------|---------|---------|---------|---------|
| Hitch Weight | 1,733 | 1,794 | 2,020 | 1,665 | 1,847 | 1,766 | 1.872 | 1,612 | 1,522 | 1,903 |
| Axle Weight | 7,375 | 7,048 | 7,624 | 8,148 | 7,398 | 8,001 | 7,700 | 8,250 | 7,713 | 7,776 |
| Dry Ship Weight | 9,108 | 8,842 | 9,644 | 9,813 | 9,245 | 9,767 | 9,572 | 9,862 | 9,235 | 9,679 |
| GVWR | 11,893 | 11,954 | 13,100 | 11,825 | 12,007 | 11,926 | 12,032 | 11,772 | 11,682 | 12,063 |
| CCC (Cargo Cap.) | 2,301 | 2,628 | 2,972 | 1,528 | 2,712 | 1,675 | 1,976 | 1,426 | 1,963 | 2,334 |
| Ext. Length | 31'6" | 32'6" | 34'9" | 35'7" | 33' 5" | 35'7" | 34'3" | 36'4" | 35' | 35'7" |
| Fresh Water Cap. (gal.) | 42 | 42 | 42 | 42 | 42 | 42 | 42 | 42 | 42 | 42 |
| Black Water Cap. (gal.) | 42 | 42 | 42 | 42 | 42 | 42 | 42 | 42 | 42 | 42 |
| ¹ / ₂ Bath/Outside Sink – Grey/Black Waste (gal.) | <u></u> | <u> </u> | — | — | — | — | 42 | 42 | | — |
| Grey Water Cap. (gal.) | 42 | 84 | 84 | 84 | 84 | 84 | 84 | 84 | 84 | 84 |
| Tire Size (in.) | 15" | 15" | 16" | 15" | 15" | 15" | 15" | 15" | 15" | 15" |
| Awning Size (ft.) | 15' | 18' | 15' | 16' | 20' | 16' | 17' | 18' | 17' | 18' |

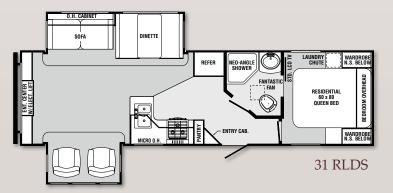
More Great Floorplans
To Come!

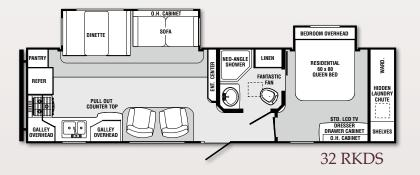
17'

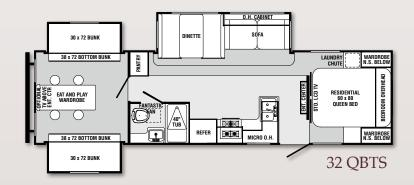
TRAVEL TRAILER FLOORPLANS











| MODEL | 31 FKDS | 31 QBDS | 31 RLDS | 32 RKDS | 32 (|
|-------------------------|---------|---------|---------|----------------|------|
| Hitch Weight | 1,162 | 1,161 | 842 | 1,086 | |
| Axle Weight | 6,781 | 7,017 | 7,157 | 7,107 | |
| Dry Ship Weight | 7,943 | 8,178 | 7,999 | 8,193 | |
| GVWR | 11,322 | 11,321 | 11,002 | 11,246 | 1 |
| CCC (Cargo Cap.) | 3,329 | 2,659 | 2,519 | 2,569 | |
| Ext. Length | 34'9" | 34'3" | 34'2" | 35'10" | |
| Fresh Water Cap. (gal.) | 42 | 42 | 42 | 42 | |
| Black Water Cap. (gal.) | 42 | 42 | 42 | 42 | |
| Grey Water Cap. (gal.) | 84 | 84 | 84 | 84 | |
| Tire Size (in.) | 15" | 15" | 15" | 15" | |
| Awning Size (ft.) | 20' | 19' | 17' | 18' | |
| | | | | and the second | |

STANDARDS AND OPTIONS

S

S

S

S

S

| KITCHEN | Large 8 cubic foot Dometic® refrigerator | SF | | |
|---------|---|----|--|--|
| | Raised hardwood front refrigerator panels | SF | | |
| | Residential-style, self-edged countertop | S | | |
| | Residential American Stonecast sink, under- mount: withstands 450 degrees | S | | |
| | Pull-out faucet with sprayer | S | | |
| | Food grade sink cover & cutting board | | | |
| | Full extension drawers | | | |
| | Ball bearing roller guides | | | |
| | Residential-size overhead cabinets | S | | |
| | Magic Chef® microwave | S | | |
| | Range cover | S | | |
| | 22" Oven | S | | |
| | Installed conveniences: spice rack, knife holder and silverware drawer | S | | |
| | Residential size trash can | S | | |
| | Residential size pantry | S | | |
| | 110v outlets mounted in dinette and sofa area for convenience | S | | |
| | Aluminum framed dinette bases with plywood seat bases | S | | |
| | Staron [®] solid surface galley countertop by Samsung [®] (FW only) | 0 | | |
| | Staron [®] solid surface galley extension by Samsung [®] (FW only) | 0 | | |
| | Free standing dinette with leaf extension and flip up storage (chairs include seat storage) | 0 | | |
| | | | | |
| ВА | 12" Fantastic, 3 speed, high capacity fan | SF | | |
| BATHRO | Sky dome over shower | S | | |
| ROOM | 34" neo-angle shower with glass enclosure and integrated towel bar | S | | |
| | Waterproof shower light | S | | |
| | Removable, mildew resistant shower organizer | S | | |

Residential American Stonecast sink, under-

Residential-style, wood medicine cabinet

Porcelain toilet with foot flush and "power

Installed conveniences: towel ring, soap dish

mount: withstands 450 degrees

Sink cover

flush jets"

and toothbrush holder

| | Heat vent in ALL bathrooms | S |
|---------|--|--|
| | Air conditioning vent in ALL bathrooms | S |
| | | |
| BEDROOM | Machine washable quilted bedspread with (2) pillow shams | S |
| | Residential sized chest of drawers with ball bearing guides | S |
| | Prewired for bedroom TV | S |
| | Deluxe pillow top 60" x 80" queen innerspring mattress | S |
| | Bedside night stand shelves (most floorplans) | S |
| | Convenient 110v outlet by each night stand | S |
| | Dual reading lights over bed | S |
| | "Shoe shelf" in front wardrobe | S |
| | Large opposing windows for cross ventilation | S |
| | Storage under all beds | S |
| | Overhead corner cabinets in slide-out (most floorplans) | S |
| | HD LCD TV (TT) | S |
| | HD LCD TV (FW) | 0 |
| | | |
| A | | |
| 1 | 32" HD LCD TV, living room | SF |
| | 32" HD LCD TV, living room Digital TV antenna with amplifier booster | SF HF |
| | | |
| | Digital TV antenna with amplifier booster Learning remote capable of controlling TV, | HF |
| | Digital TV antenna with amplifier booster Learning remote capable of controlling TV, cable 200 watt CD/DVD/AM/FM player with 5.1 | HF HF |
| | Digital TV antenna with amplifier booster Learning remote capable of controlling TV, cable 200 watt CD/DVD/AM/FM player with 5.1 surround sound (12v for dry camping) True five speaker surround sound system with | HF HF HF |
| | Digital TV antenna with amplifier booster Learning remote capable of controlling TV, cable 200 watt CD/DVD/AM/FM player with 5.1 surround sound (12v for dry camping) True five speaker surround sound system with subwoofer | HF HF HF |
| | Digital TV antenna with amplifier booster Learning remote capable of controlling TV, cable 200 watt CD/DVD/AM/FM player with 5.1 surround sound (12v for dry camping) True five speaker surround sound system with subwoofer Stereo includes weather band Stereo inputs include: 3.5 mm audio, SD card | HF HF HF HF |
| | Digital TV antenna with amplifier booster Learning remote capable of controlling TV, cable 200 watt CD/DVD/AM/FM player with 5.1 surround sound (12v for dry camping) True five speaker surround sound system with subwoofer Stereo includes weather band Stereo inputs include: 3.5 mm audio, SD card and USB | HF HF HF HF HF |
| | Digital TV antenna with amplifier booster Learning remote capable of controlling TV, cable 200 watt CD/DVD/AM/FM player with 5.1 surround sound (12v for dry camping) True five speaker surround sound system with subwoofer Stereo includes weather band Stereo inputs include: 3.5 mm audio, SD card and USB (2) Bedroom speakers | HF HF HF HF HF HF |
| | Digital TV antenna with amplifier booster Learning remote capable of controlling TV, cable 200 watt CD/DVD/AM/FM player with 5.1 surround sound (12v for dry camping) True five speaker surround sound system with subwoofer Stereo includes weather band Stereo inputs include: 3.5 mm audio, SD card and USB (2) Bedroom speakers (2) Marine grade exterior patio speakers Antenna/cable hook-up with 110v and 12v | HF HF HF HF HF HF |
| | Digital TV antenna with amplifier booster Learning remote capable of controlling TV, cable 200 watt CD/DVD/AM/FM player with 5.1 surround sound (12v for dry camping) True five speaker surround sound system with subwoofer Stereo includes weather band Stereo inputs include: 3.5 mm audio, SD card and USB (2) Bedroom speakers (2) Marine grade exterior patio speakers Antenna/cable hook-up with 110v and 12v outlets in pass through compartment | HF HF HF HF HF HF HF |
| | Digital TV antenna with amplifier booster Learning remote capable of controlling TV, cable 200 watt CD/DVD/AM/FM player with 5.1 surround sound (12v for dry camping) True five speaker surround sound system with subwoofer Stereo includes weather band Stereo inputs include: 3.5 mm audio, SD card and USB (2) Bedroom speakers (2) Marine grade exterior patio speakers Antenna/cable hook-up with 110v and 12v outlets in pass through compartment Audio & video input panel for accessories | HF HF HF HF HF HF HF |
| | Digital TV antenna with amplifier booster Learning remote capable of controlling TV, cable 200 watt CD/DVD/AM/FM player with 5.1 surround sound (12v for dry camping) True five speaker surround sound system with subwoofer Stereo includes weather band Stereo includes weather band Stereo inputs include: 3.5 mm audio, SD card and USB (2) Bedroom speakers (2) Marine grade exterior patio speakers Antenna/cable hook-up with 110v and 12v outlets in pass through compartment Audio & video input panel for accessories RG-6 satellite prep | HF HF HF HF HF HF HF S |
| | Digital TV antenna with amplifier booster Learning remote capable of controlling TV, cable 200 watt CD/DVD/AM/FM player with 5.1 surround sound (12v for dry camping) True five speaker surround sound system with subwoofer Stereo includes weather band Stereo inputs include: 3.5 mm audio, SD card and USB (2) Bedroom speakers (2) Marine grade exterior patio speakers (2) Marine grade exterior patio speakers Antenna/cable hook-up with 110v and 12v outlets in pass through compartment Audio & video input panel for accessories RG-6 satellite prep Satellite and cable hook-up | HF HF HF HF HF HF HF HF S S |

| Whole system water filtration | SF |
|---|----|
| 35,000 BTU furnace with automatic ignition | SF |
| 10 gal. DSI gas/electric water heater with 16.2 gallons per hour quick recovery | SF |
| "Within Reach" water heater bypass valve | S |
| Easy siphon winterize valve (FW) | S |
| Independent electric slide-outs | S |
| Convenience center for hook-ups (includes hot & cold exterior shower) (FW) | S |
| High capacity in-floor heat ducting | S |
| 13,500 BTU air conditioner with Quick Cool dump | S |
| Digital thermostat | S |
| 65 amp power converter with smart fan cooling | S |
| 30 amp service with detachable marine power cord | S |
| Command center with tank monitor enclosed in cabinet (most floorplans) | S |
| Black tank flush | S |
| 12 gal. DSI gas/electric water heater | 0 |
| 15,000 BTU air conditioner with Quick Cool | 0 |
| 50 amp service with 2nd air conditioner ready with detachable marine power cord | 0 |
| | |
| 6-sided welded aluminum structure; sidewalls, rear wall, front wall, floor, roof, slide-outs | SC |
| Attic vents for roof ventilation | S |
| Heated and enclosed underbelly | SC |
| Concealed spare tire (FW) | SF |
| Under-mounted spare tire (TT) | SF |
| Aerodynamic fiberglass front cap with LED docking lights | S |
| Slam-latch luggage doors, (2 main doors) | S |
| Full aluminum radius wrap on lower walls | S |
| Quick release snap jack pins mounted forward | S |
| Rear roof ladder | S |
| A&E electric awning with adjustable arms | S |
| (2) Patio safety lights | S |
| Security step light at main entrance | S |
| Nitrous filled steel belted radial tires with roadside assistance | S |
| Axles with Super Lube® bearing system | S |
| Electric powered front jacks (FW) | S |
| | |

| Deep tint safety glass windows | S |
|---|---|
| 30" entry door (most floorplans) | S |
| Oversized fold away entry door handle | S |
| Switchable interior light at each luggage door | S |
| Outside LP gas hook-up with quick connect | S |
| Crank-down stabilizer jacks | S |
| Flexible 4" rain spouts | S |
| Trail Air® Equa-Flex™ suspension | 0 |
| 15" HiSpec aluminum wheels with ICF: improved clamp force technology | 0 |
| Flip-down bike/utility rack with 450 lb. capacity | 0 |
| 16" E-rated, 8 lug aluminum wheels with ICF and 6000 lb. axles (FW) | 0 |
| Electric stabilizer jacks | 0 |
| Electric tongue jack (TT) | 0 |
| | |
| Top cabinet doors: solid hardwood, mortise and tenon with arched raised panels | S |
| Lower cabinet doors: solid hardwood, mortise and tenon with square raised panels | S |
| All cabinet doors utilize Teflon spacers to | S |
| prevent warping, bending and cracking | |
| Cabinet face frames are screwed and not stapled together | S |
| Residential Armstrong [®] linoleum | S |
| Residential Shaw [®] nylon carpet with R2X | S |
| Carpet pad | S |
| Residential ball bearing drawer guides | S |
| Flush floor slide rooms in living area with 6'1" interior height | S |
| Day/night shades throughout living area | S |
| Cell phone charging/organizer station | S |
| Swivel rocker chair(s) (per floorplan) | S |
| Hardwood step treads to bedroom/bathroom (FW only) | S |
| Electric fireplace (FW only, select floorplans) | 0 |
| La-Z-Boy® recliner IPO swivel rocker chair | 0 |
| Euro style chair with ottoman IPO swivel rocker chair | 0 |
| Beauflor® linoleum, plank wood pattern | 0 |
| Ceiling fan (FW only) | 0 |
| Upgraded slide-out fascia throughout | 0 |
| Air mattress hide-a-bed sofa with linen drawer | 0 |

INTERIO

UTILITIES

EXTERIOR



Superior Sabre Features

- 1. Optional free standing dinette with leaf extension and flip-up storage
- 2. Optional air mattress hide-abed sofa with linen drawer
- 3. 8 cubic foot Dometic[®] refrigerator with residential wood front
- 4. Cell phone charging/organizer station
- 5. Optional Staron[®] solid surface countertop
- Self edged countertop with undermounted American Stonecast sink that withstands up to 500 degrees.
- 7. Full extension drawers
- 8. Porcelain toilet with foot pedal flush and "power flush" jets
- 9. Large under-mounted American Stonecast sink with cover in bathroom allows space for hair and beauty products
- 10. 60 x 80 queen bed with washable quilted bedspread
- 11. 32" HD LCD TV, CD/DVD/AM/FM player with 5.1 Dolby surround sound, and optional electric fireplace
- 12. Steel belted radial tires
- 13. Axles with Super Lube® bearings
- 14. Hitch pin cover
- 15. Optional flip-down bike/utility rack
- 16. PlaTTform[™] slide-out floors are moisture resistant
- 17. Docking station (FW only)
- 18. 30 amp detachable cord
- 19. 12" Fantastic® fan
- 20. Whole system water filtration
- 21. LP quick disconnect
- 22. Optional swing-down exterior entertainment center
- 23. Slam-latch luggage doors
- 24. 3-side pass-thru storage with spare tire storage
- 25. "Within Reach" water heater bypass valve
- 26. E-Z Winterize Valve (FW only)

TRUE SIX-SIDED ALUMINUM CONSTRUCTION

Sidewall Construction (R-9)

- Gel-Coated Fiberglass
- 1/8" Lauan Backer
- 2nd 1/8" Lauan Backer with Staggered Seams
- Welded Aluminum Wall Studs (All Openings Framed in Aluminum Tubing)
- High Density Solid Block Foam Insulation
- 1/8" Interior Decorative Board

Roof Construction (R-14)

- Vented Attic
- One-Piece EPDM Rubber Roof with 12 Year Warranty
- 3/8" Roof Decking
- EcoBatt Glasswool Insulation
- Aluminum Wrapped AC Duct
- 4-1/4" Tapered Aluminum Roof Trusses
- 1/8" Decorative Ceiling Board

Floor Construction (R-14)

- 5/8" Seamless Floor Decking with 25 Year Warranty
- Welded Aluminum Floor
- Large-Capacity Heat Duct Plenum
- EcoBatt Glasswool Insulation
- DARCO Wrapped Main Floor Moisture Barrier

A.

- Tanks Wrapped in Heat Reflective
 Insulation
- Corrugated, Puncture Resistant
 Underbelly

SABRE MID-PROFILE ADVANTAGES

B

- The smooth slope of the Sabre roof line provides superior tracking behind your truck. Our roof has no sharp angles to catch the wind.
- B. The combination of the front cap contours and lower front height allows the Sabre to cut through the wind. This undoubtedly provides reduced wind resistance compared to other brands with a higher front profile.

PEACE OF MIND EXCLUSIVE BENEFITS





▲ Emergency Roadside Assistance Forest River Roadside Assistance Card provides free jump starts, tire changes, fuel delivery and lock-out service.

Service Assistance 3,800 qualified service assistants are only a phone call away.

Nationwide Service Appointment Assistance "No-Hassle" way to make service appointments and get directions, toll free!

Dispatch of On-Site Mechanical Service In the event of breakdown and/or disabled RV, contact your service agent toll free.

\$2,000 Trip

Interruption Reimbursement Accidents can mean expenses. We pay for car rental, meals, lodging and even help with plane tickets home.

24-Hour Toll Free Emergency Message Service Stay in touch with family and friends with no cost emergency message service.

Custom Trip Routing and Full Color Maps Makes your trips easier and more enjoyable.



Pre-Delivery Inspection Facility

20,000 square feet of quality assurance. The bare essentials for a premium product.

Palomino RV Encourages You to Buy Locally

Palomino RV strongly encourages our retail customers to purchase from their local dealership whenever possible due to the following factors:

Our Dealers are, as a rule, independently owned and operated businesses. Outside of those customers they personally sold products to, they are not contractually obligated to perform warranty service on Palomino products that were purchased elsewhere. There may be an occasion that you would be required to return to the point of purchase to satisfy warranty requirements.

Although many dealerships will eventually service products not purchased at their place of business, they will usually take care of their customers and other Palomino customers who are traveling away from their local dealer as they would their own.

Local purchases allow a customer to establish a relationship with a dealer close to home. This relationship provides the customer with a convenient location for service and support from a "home town" professional.

The opportunity for a thorough PDI (Pre-Delivery Inspection) and product orientation is an additional benefit of buying from your local dealer, further providing the opportunity for refresher courses or the ability to get questions answered much more conveniently.

For our Canadian customers, there are also requirements which must be met to bring an RV purchased out of the country to their home. Although not insurmountable, these requirements may involve such things as additional inspections and certifications, taxes and fees. Your local Canadian Dealer is a professional at meeting these requirements.

Palomino RV's goal is for all RV Owners to fully enjoy their RV experience. In light of this goal, and considering the advantages of buying local, we encourage you to be thorough when determining what product to purchase and which dealer to purchase it from as both are key to your ultimate satisfaction and the realization of your dreams.

Your Sabre Dealer:



Scan this barcode using a QR Reader on your smart phone to learn more about Forest River.

Sabre by Palomino

Forest River Inc. 2412 Century Drive, Goshen, IN 46528 Phone: 269-432-3271 www.palominorv.com All illustrations and specifications contained in this literature are based on the latest product information at time of publication. Forest River, Inc. reserves the right to make changes in prices, colors, materials, equipment and specifications at anytime without notice and assumes no responsibility for any error in this literature. All weights shown are approximate. All units are shipped F.O.B. Goshen, Indiana. CONSULT YOUR LOCAL DEALER FOR WARRANTY INFORMATION.