

SILVERBACK

62

THE SMART CHOICE FOR THE EXPERIENCED RV'ER

GILVERBACK

WELCOME TO THE SILVERBACK

29RE living room and kitchen slides are detailed with a beautiful double cathedral solid wood fascia. The large entertainment center contains a 32" LCD television.



YORIA

La-Z-Boy® recliners come

Standard

This spacious 29RE kitchen area provides loads of counter and storage space.

33L features dramatic radius cabinets and a side aisle bath to create a high-end residential look and feel.

- Whether you choose our optional booth dinette or standard freestanding table and chairs, you can be assured of traditional Silverback beauty and quality.
- ▼ 31B2 and 35QB feature dramatic radius cabinets and a side aisle bath to create a high-end residential look and feel.






All Silverback kitchens feature true Corian[®] countertops giving every model the finest quality for modern living.

Silverback's unique cathedral ceiling slide rooms add height and space to each and every unit.

THE SILVERBACK ADVANTAGE



- 1. Residential Serta[®] Dreamscape mattress with residential quality bedspread and pillow shams are standard on all models.
- 2. Hide-A-Bed air mattress with hidden storage drawer.
- 3. 9100 series A & E electric awning.
- 4. True Corian[®] countertops with stainless steel undermounted sink. High-rise faucets, sprayer and sink covers are standard.
- 5. Locking dock station with an entire demand water filtration system.
- 6. Dinette chairs with hidden storage.
- 7. Removable "Soft Top" vinyl storm doors.
- 8. 22" deep full extension drawer guides where applicable.

COLD ROOM

✓ Calculated R-Value = 38 in the Roof & Floor
✓ 12 Volt Heating Pads on all Tanks
✓ 2 Layers of Residential Ecobatt[®] Insulation
✓ 1 Layer of Radiant Shield Thermo-Foil

What else would you desire in a fifth wheel?

4

CEDAR CREEK'S FAMOUS ALL ALUMINUM SUPER STRUCTURE

Silverback's all aluminum cage construction is on 16" centers or less. Silverback depends on the frame for it's strength—not lamination. Customers can repair their units easily. The draw back with one piece laminated construction is the fact that it is one piece. With Silverback repairs are a snap. Silverback has one of the most desired types of construction in the country!



ALUMINUM FLOOR STUDS



ALUMINUM STUDDED SIDEWALLS AND ROOF TRUSSES ON 16" CENTERS OR LESS



THICK SILAPRENE (475 PSI) GUARANTEES SOLID CONTACT BETWEEN THE GELCOAT AND ALUMINUM FRAME WITHOUT LAMINATION



RESIDENTIAL, ECOBATT™ GLASSWOOL INSULATION, DESIGNED BY NATURE

MORE CONSTRUCTION ADVANTAGES

THE "TRUE" GELCOAT ADVANTAGE!

"True classic performance gelcoat is the *best* of the *best* the RV industry has to offer. "True" gelcoat is thicker, stronger with higher impact resistance and flexural strength to virtually eliminate sidewall repairs. *"True" gelcoat is the only product that will retain it's high gloss finish and includes side compartment and entry doors!*





5/8" TONGUE AND GROOVE, MARINE GRADE PLYWOOD FLOOR

TAP TEST!

You will be surprised how many competitors use false foam in their fascia. Silverback's solid wood fascia gives "A" quality difference you can hear and feel!

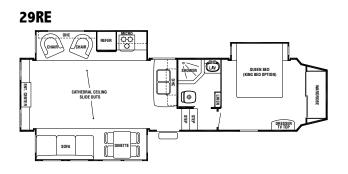


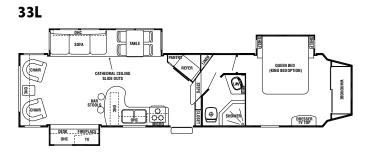




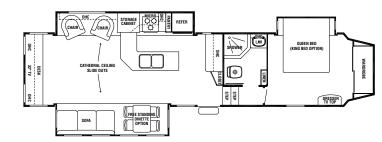
The aerodynamic, front cap achieves a FULL 90 degree (plus a little extra) turning radius even when towed by short bed trucks. Accept no limited imitations!

SILVERBACK FLOORPLANS

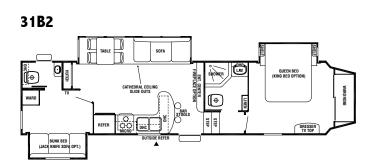




35**RE**



35QB4



Gây

QUEEN BED (KING BED OPTION

> DRESSEP TV TOP

WARDROB

HOWER

STEP



SILVERBACK MODEL	29RE	29RL	31B2	33L	35RE	35QB4
Exterior Length	34' 7"	34' 6"	37' 4"	37' 3"	38' 6"	38' 6"
Exterior Height with Air Conditioner	12' 9"	12' 9"	12' 9"	12' 9"	12' 9"	12' 9"
Exterior Width	96"	96"	96"	96"	96"	96"
Front Bedroom Interior Height	6' 4"	6' 4"	6' 4"	6' 4"	6' 4"	6' 4"
Hitch Weight	1,615	1,765	1,585	1,870	2,062	1,947
Axle Dry Weight	8,175	8,249	9,040	8,655	9,406	10,229
Unloaded Vehicle Weight	9,790	10,014	10,684	10,525	11,468	12,176
GVWR	13,615	13,765	13,585	13,870	15,500	15,500
Gross Carrying Capacity	3,766	3,751	2,901	3,345	4,032	3,324
Dual Axles (2)	6,000#	6,000#	6,000#	6,000#	7,000#	7,000#
Electric Awning Size	15'	15'	21'	21'	18'	21'
Furnace Size	35,000 BTU	35,000 BTU	35,000 BTU	35,000 BTU	42,000 BTU	42,000 BTU
Demand Fresh Water Capacity	66	66	66	66	66	66
Black and Grey Water Capacity	3 (40 Gal.)	3 (40 Gal.)	4 (40 Gal.)	3 (40 Gal.)	3 (40 Gal.)	5 (40 Gal.)
Sleeping Capacity	6	6	6-8	6	6	8-10

29RL

OHC Sofa

CATHEDRAL CEILI

ENT. CENTER WITH OPT. FIREPLACE

o 008 80

> CL'OSET) PANTRY

SILVERBACK FEATURES

SILVERBACK EXPLORER PACKAGE:

LCD Flat Panel HD Ready Television, 12v. CD/DVD, MP3 Player, I-Pod Docking Stereo System with 2 Exterior Patio Speakers, 8 Cu. Ft. Refrigerator, Hidea-Bed Sofa with Air Mattress, Over the Range Microwave with Vent, True Nobel Classic Fiberglass Gelcoat Exterior, Black Tank Flush, 16" Tires, E-Z Flex Suspension, Bathroom Breeze Power Fan in Bathroom, Rear Stabilizer Jacks, Tinted Safety Glass, Entire Water Filtration System, Cedar Creek Switch Control Center, Winegard HD Roof Satellite Prep

STANDARD FEATURES

- 10 Gallon Water Heater
- 12 Volt Heated Holding Tanks
- 15,000 BTU Air Conditioner
- 16" Aluminum Rims
- 50 Amp Converter with Charger
- All Solid Wood Fascia
- Bathroom Breeze Fantastic Fan
- Brace & Wire for 2nd Air Conditioner
- Cathedral Living Area Slide-Rooms
- Create-a-Breeze[™] Fan with Thermostat & Rain Sensor in Kitchen
- Digital Thermostat for Heat & Air Conditioner
- Docking Station with Easy Access By-Pass Valves for the Water Heater Systems
- Enclosed & Insulated Underbelly
- Dexter E-Z Flex Rubber Equalization System with Grease Zerks
- Front Storage for Spare Tire
- Full Extension Drawer Roller Guides
- La-Z-Boy[®] Fabric Recliners (W/A)
- LED Tail Lights
- Lighted Entry Step
- New Interior—Newport Cherry
- Hide-A-Bed with Air Mattress
- Porcelain Toilet
- Serta[®] Residential Mattress
- "Soft Top" Vinyl Storm Doors

DEXTER AXLES/BRAKES/SUSPENSION PERFORMANCE & SAFETY!

Nev-R-Adjust[™] Brakes are Always
Properly Adjusted for Improved
Stopping Power in Half the Distance

- E-Z Flex[™] Rubber Equalization System with 8 Grease Zerks per Side
- Heavy Duty Axles with Bronze Bushings in Shackles (No Plastic Bushings Like Our Competitors)

OPTIONS

- Washer / Dryer Prep (Combination Only) and 50 AMP Service
- Penguin 2nd Air Conditioner
- Exterior 12 Volt Stereo System
- Jack-Knife Sofa Replacing Bottom Bunk (35QB Only)
- Booth Dinette Replacing Freestanding Table and Chairs
- King Bed
- Thermopane Windows
- Dirt Devil Central Vac System
- Fireplace (29RE)

ALL ALUMINUM SUPER STRUCTURE

ROOF - R VALUE = 38

- Radiant Shield Insulation, 97% Reflective / 3% Emission
- Full Length 3/8" Wood Roof Decking for a Full Walk on Roof
- Triple Layer Insulation Supplements the Cohesive Retention Factors of Roof Decking and Rubber Membrane
- 2 x 2 16" OC 4" Truss Roof Frame Combined with Uniroyal® Silaprene
- 2 Ply Tuff Ply Rubber Roof Membrane with Built in Fire Retardant and 12 Year Warranty
- Full Length Drip Rails from the Front to the Rear of the Unit
- Roof is Bolted to Sidewall with 5/16" x 3-1/2" Carriage Bolts
- Attic Vents for Air Circulation

SIDE WALLS - R VALUE 9

• Handmade 2" x 2" / 16" (or less) On Center Sidewalls and Individually Fastened Custom "L" Brackets Combined with Uniroyal® Silaprene Adhesives for a Strong Flexible Frame without Welding or Lamination. (475 PSI at 2" Per Minute, Marine Grade)

- "True" Fiberglass Classic Performance Plus Gelcoat on all Exteriors—The Best of the Best in Fiberglass. Don't Accept Hi-Gloss Fiberglass - Only True Gelcoat Stands the Test of Time.
- All Baggage Doors and Entry Doors are Made out of "True" Classic Performance Gelcoat to Prevent Uneven Aging of Your Unit!!
- Automotive UV Clear Coat Paint Coats each Refrigerator Vent to Prevent Early Discoloration (Guaranteed for 7 Years)
- Sidewalls are Bolted to the Floor with 5/16" x 6-1/2" Carriage Bolts at each Outrigger
- Glued R-7 Fiberglass Insulation Expanded to Full Capacity within the Sidewall Frame
- Designed by Forest River, a Unique Slide-Out Seal System for Tighter, Stronger Water Protection - First of Its Class - Compare It!
- 5 Direction Insulation in all Slide-Out Rooms

FLOORS - R VALUE = 38

- Radiant Shield Insulation, 97% Reflective / 3% Emission
- Triple Layer Insulation Enhances the Protective Values of Plywood, Vinyl, Carpet, Carpet Pads, Tank Heaters Etc.
- 3" Aluminum Frame Floor w/In-Floor Heat Ducting and Custom "L" Brackets Combined with Silaprene Adhesives
- 5/8" Tongue & Groove Plywood
- Cambered 10" I Beam "Z" Frame with Large Support Outriggers & Full Length Welds
- Darco Waterproof Underbelly (Fully Enclosed 4' x 8' ABS Removable Panels for Easier Access Into The Underbelly)



This innovative exterior kitchen is great for tailgating and outdoor parties complete with sink, pull out faucet, counter extension, refrigerator, and grill.



DECOR OPTIONS



FOREST RIVER'S PRE-DELIVERY **INSPECTION FACILITY**

is a state of the art testing facility which gives immediate daily feedback to production for quality assurance in every unit built by Cedar Creek

Travel Trailers

Fifth Wheels

Tent Campers ROADSIDE SSISTANC Motorhomes

Company

orest River

A Berkshire-Hathaway

The Smart Choice for the Experienced RV'er FOREST RIVER INC. CEDAR CREEK DIVISION 501 Hawpatch Road / Topeka, IN 46571 Ph: 260-593-2404 / Fax: 260-593-2447 On The Web at: **www.forestriverinc.com**



Scan this barcode using a QR Reader on your smart phone to learn more about Forest River.

YOUR SILVERBACK DEALER

All illustrations and specifications contained in this literature are based on the latest product information at the time of publication. Forest River, Inc. reserves the right to make changes in prices, colors, materials, equipment and specifications at any time without notice and assumes no responsibility for any error in this literature. All units are shipped F.O.B. Topeka, Indiana. • CONSULT YOUR LOCAL DEALER FOR WARRANTY INFORMATION F-66-354 2010 Forest River, Inc. Litho U.S.A.