




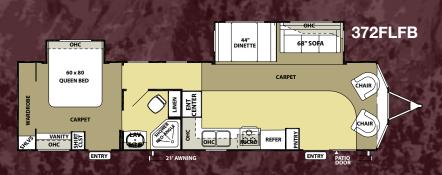
- The Salem Villa Series is built and furnished like a fine home to offer you the best in mobile living. You will find Salem coaches in a variety of popular lengths with plenty of family tested floorplans to choose from.
- Simplicity coupled with serenity can be a dangerously successful combination. It's no wonder Salem's Villa Classic has been turning heads since its inception. Our new 8' wide, 84" interior height coach boasts increased storage area allowing you to bring more of home with you. From self-edge countertops and mission style cabinetry to our oversized, u-shape dinette (322NCK only) and large picture windows, you'll be sure to enjoy good old "Classic" comfort.
- The rear bunk area is a great entertainment area, but is also a spacious second bedroom. It offers plenty of room to stretch out, and an abundance of natural light from it's large picture window. The bunks are rated for 300 Lbs.
- New for 2010 is an optional campside kitchen (shown right). No longer will you miss out on the fun, just fire up the grill or make some popcorn in the microwave and enjoy time with friends and family.



Eloospic Classic












	322HBK	322NCK	372FLFB	372FBRB	422-2B	
Hitch Weight (lb)	1000	1280	1210	TBA	1185	Ŷ
Axle Weight	7720	7700	7495	TBA	8925	
Dry Ship Weight	8720	8980	8705	TBA	10110	ŀ
GVWR	11160	11440	11370	TBA	13185	
CCC (Cargo Capacity)	2381	2400	2606	TBA	3016	
Ext Length	36' 4"	38' 3"	38' 5"	42' 0"	42' 2"	
Ext Height	11' 9"	11' 9"	11' 9"	11' 9"	11' 9"	
Int Height	84"	84"	84"	84"	84"	
Fresh Water Cap (gal)	42	42	46	42	42	
Black Water Cap (gal)	43	32	32	35	35	
Grey Water Cap (gal)	64	43	32	43	43	
Tire Size (in)	15"	15"	15"	15"	15"	
Awning Size (ft)	21'	21'	21'	21'	21'	

SALEM VILLA CLASSIC SERIES DECOR OPTIONS



VILLA CLASSIC STANDARDS AND OPTIONS

COMFORT AND CONVENIENCE

- · 84" interior height and 8' wide
- · Black framed tinted safety glass windows
- · Water heater by-pass
- 6-gallon gas/electric DSI water heater
- Double entry doors (most floorplans)
- · Large Pass thru storage (per floorplan)
- Dometic[®] 13,500 BTU
 central air conditioner w/ quick
 cool feature
- In-floor ducted heat with 35K BTU furnace
- Stain resistant carpet with padding
- · Flush-floor slide rooms
- · Systems monitor panel
- · 6' 2" tall slide rooms
- · Black tank flush
- · Ultra lube axles
- Solid wood drawer fronts with ball bearing drawer glides
- · 2 outside speakers
- · Beau-Floor Durabac flooring

KITCHEN

- 12-volt power range hood with light
- · Microwave with carousel (black)
- Acrylic 60/40 residential style kitchen sink
- · Sink cover
- Built in knife holder
- Kitchen base cabinet with recess at floor level
- · 3 burner Piezeo ignition range oven
- Pull out sprayer faucet at kitchen sink
- · Kitchen waste basket
- · Pantry with shelves
- Mission style cabinet doors and drawer fronts

LIVING ROOM

- Swivel rocker chair(s) (per floorplan)
- · AM/FM/CD stereo system with remote control
- · Surround sound with TV hook-up
- · TV antenna w/ booster
- · Cable and satellite ready
- Extra large picture window at dinette
- Extra large 44" pedestal dinette for more comfortable dining and sleeping
- · Hard lambrequin valance
- Decorative lights mounted in slide-out

BEDROOM

- · Fitted bedspreads
- · Bedroom roof vent
- · Lift-up beds with gas struts
- · 300 lb. bunk rating
- · Cable TV hook-up
- Stain resistant carpet with padding
- Privacy doors or sliding curtain (per floorplan)

BATHROOM

- Built-in wood medicine cabinet and mirror
- Ceiling light with convenient wall switch
- · China foot flush toilet(s)
- · ABS tub and shower with one-piece surround

EXTERIOR

- Smooth fiberglass radius baggage doors with thumb pulls and holdbacks
- A & E side awning onepiece vinyl
- · Diamond plate rock guard
- Steel framed 30" smooth fiberglass radius entry door
- · 15" radial tires
- · Entry assist handle
- 2-30 lb. LP tanks with automatic change over and EZ access
- · LP tank cover
- City water fill

CONSTRUCTION

- 10" Extruded I-beam frame Cambered chassis
- · Fresh water tank
- · 2" x 3" floor joists 12" on center
- 5/8" 5-ply tongue and groove plywood floor decking
- · 2" wall studs maximum 16" on center
- Steel framed 6' entrance doors
- · 5" bowed truss roof rafters
- · 3/8" walk-on roof decking
- Seamless one-piece rubber roof w/ 12 year warranty
- · R-7 insulation

SECURITY AND SAFETY

- · Smoke detector
- · Fire extinguisher
- · Carbon monoxide detector
- · LP gas leak detector
- · Amber porch light with interior switch
- · Screen door with safety latch (per floorplan)
- · GFI receptacles and covered patio outlet
- . Welded heavy duty safety chains
- · Hitch light
- · E-Z open entry steps
- Lockable fiberglass radius baggage doors
- · ANSI 119.5
- Certified to meet all National Highway Traffic Safety Administration Specifications

POPULAR OPTIONS

- · Fiberglass exterior
- · Patio door (some models)
- · 10-gallon gas/electric DSI water heater
- · Skylight over tub
- Extra large 8 cu. ft. double door RV refrigerator
- Double sofa air hide-a-bed
- Free standing dinette with
 4 chairs and flip leaf
- · Phone jack
- · Bar stools (per floorplan)
- · Stabilizer iacks
- · Outside shower
- · Spare tire, carrier and cover
- · Double insulation (floor and roof)
- · Cloth pull down night shades
- Thermostatically controlled heated holding tanks



NERIORS 199

"There's no place like home."

We, at Salem, understand the importance of bringing residential living to the outdoors. That's why you'll find a plethora of amenities aimed at providing the most comfortable experience possible. Aside from our spacious 102" wide body design with 84" interior heights, you'll find such luxuries as our Deluxe Window Package, 26" Flat Screen TV's (select models), Residential Refrigerator, Free Standing 4-Burner Range, and our exclusive Serta Mattress. With multiple floorplans to choose from, let Salem's Villa Estate be your "home away from home."





392FLFB Shown With La-Z-Boy® Decor



FOREST RIVER









"Luxury you can afford"

The Salem Grand Villa, without a doubt, sets the bar for luxury in the destination camping market. Our 8' interior ceiling heights and 102" wide body design open up possibilities that have never been offered before. Where else will you find a dishwasher, garbage disposal, undermount sink, and a faucet with pull-out sprayer?

Plentiful counter space, storage, a Free Standing 4 Burner Range, and an 18 cubic foot residential refrigerator with ice maker (shown top right) are among many other features to appreciate.

The sitting area offers plenty of natural light and headroom in our cathedral slide featuring skylights and large panoramic windows. Relax in comfort in our exclusive La-Z-Boy® rocker recliners, and feel free to set the mood with our adjustable lighting and standard electric fireplace with stone facade.

And when the day is done you'll be sure to sleep well in our spacious master suite. With a King/Queen size Serta® Dreamscape Mattress and Comfort Flex® bed frame, this truly is your home away from home.










VILLA ESTATE and GRAND VILLA FEATURES



5/8" 5-Ply Tongue in Groove Floor Decking



Durable Self Edged Countertops




Under Mount Sink with Pull Out Sprayer Faucet



Comfort Flex Bed Frame



Full Extension Ball Bearing Drawer Guides



Beau-flor™ Durabac Flooring



10 Blade Fantastic™ Fan



Serta® Dreamscape Mattress, a Forest River Exclusive



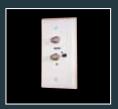
Whole Unit Water Filter



20 Gallon Electric Water Heater



Porcelain Foot Flush Toilet



Cable and Satellite Connections



Deluxe Window Package at Free Standing Dinette



60" Patio Door with Amber Safety Light



Free Standing Range with 20" X 20" Door Opening



Black Frame Tinted Windows



Radius Triple Entry



18 Cubic Foot Residential Refer with Automatic Icemaker

Grand Willa UPGRADES



3 ceiling paddle fans w/ light kits (110v)



Residential style exterior water spigot



Whirlpool® Dishwasher



Electric Fireplace on Select Models

Milla SERIES CONSTRUCTION



- A. Triple Entry Steps
- B. 102 in. Exterior Width for Increased Living Space (96" Villa Classic)
- C. Tinted Windows
- D. Hitch Light
- E. Standard 60" Patio Door (Per Floorplan)
- F. 15" Radial Tires (16" with Optional Fiberglass Exterior)

- G. 12" I-Beam Powder-Coated Frame with Cambered Chassis
- H. 5/8" Tongue & Groove Plywood Flooring
- I. Carpet w/ Padding
- J. Fender Skirt
- K. 2" Wall Studs 16" on Center
- L. 2" X 3" Floor Joists 12" on Center
- M. 15K BTU Ducted A/C (13.5K on Classic)
- N. Seamless Rubber Roof (12 yr. Warranty)

- O. 3/8" Roof Decking (Full Walk-On Roof)
- P. R-7 Fiberglass insulation Throughout
- Q. Dual Bottle cover w Easy Access
- R. 5" Truss Roof Rafters (16" On Center)
- S. Flood Light (Villa Estate, Grand Villa Only)
- T. .024 Aluminum Siding (Fiberglass Opt.)
- U. 84" Interior Height Villa Classic/Estate, 96" in Grand Villa

VILLA ESTATE and GRAND VILLA STANDARDS, OPTIONS AND UPGRADES

COMFORT AND CONVENIENCE

- 102" exterior width for increased living space
- · 84" interior height (Estate)
- · Black framed tinted glass windows
- WaterPur[™] whole house water filtration system
- Water heater by-pass
- 20-gallon electric water heater
- · Ducted Dometic® 15,000 BTU central air conditioner w/ quick cool feature
- · In-floor ducted heat w/ 40K BTU furnace
- · Stain resistant carpet w/ padding
- Beau Floor Durabac Flooring
- · Flush-floor hydraulic slide rooms w/ manual override
- Systems monitor panel50 amp electrical service and 65 amp 12 volt converter
- · Solid hardwood drawer fronts
- · 26" LCD/HD TV (per floorplan)

KITCHEN

- · 20" freestanding 4 burner gas range w/ oven (black)
- · 18 cu. ft. residential electric refrigerator w/ icemaker (black)
- · Microwave with carousel and range hood (black)
- · Stonecast 60/40 residential style undermount sink
- · Pull out sprayer faucet
- · Sink cover (1)
- · Pantry (per floorplan)
- · Self edge countertops

LIVING ROOM

- · Swivel rocker chair(s) (per floorplan)
- · AM/FM/CD/stereo system
- w/ remote control
- · Forest River sound system w/ 100 watt subwoofer for true surround sound
- · Surround sound TV hook-up
- · TV antenna w/ booster
- · Cable and satellite door side hookup
- · 60" glass sliding patio door w/ vertical blinds
- · Extra large panoramic window at dinette
- · Angled overhead cabinets
- · Coordinating wallpaper border

BEDROOM

- · Serta® mattress standard all king and queen beds
- · Comfort flex steel bed frame w/ lift system
- · Bedspréads and bunkspreads
- · Bedroom roof vent
- · TV shelf
- · Cable TV hook-up
- · Stain resistant carpet w/ padding
- · Solid privacy doors
- · 300 Lb. Bunk rating

BATHROOM

- · Built-in wood medicine cabinet
- · Ceiling light w/ convenient wall switch
- · China foot flush toilet(s)
- · ABS tub and shower w/ one-piece surround w/ curtain
- · Oversized garden tub (per floorplan)
- · 12" 10-blade Fantastic Bath Fan™

- · Smooth fiberglass radius baggage doors w/ thumb pulls and holdbacks
- · A & E side awning one-piece vinyl
- Diamond plate rock guard (n/a 392FLFB, 403FB)
- · 15" radial tires (per floorplan)
- · 30 lb. double LP tanks w/ automatic change over
- · EZ access LP tank cover
- · City water fill w/ brass valve
- · Swing out assist handle

CONSTRUCTION

- · 12" forged I-beam frame
- · Cambered chassis
- · Seamless holding tanks
- · Color coded water lines
- \cdot 2" x 3" floor joists 12" on center
- 5/8" 5-ply tongue and groove plywood floor decking
 2" wall studs maximum
- 16" on center
- · Steel framed 6' patio doors
- · 5" bowed truss roof rafters
- · 3/8" walk-on roof decking
- · Seamless one-piece rubber roof w/ 12 year warranty
- · Double wipe slide-out seal
- · R-7 insulation throughout (floors, walls, ceilings, and slide-outs)
- Galvanized steel wheel wells w/ fiberglass insulation

SECURITY AND SAFETY

- · Smoke detector
- · Fire extinguisher
- · Carbon monoxide detector
- · LP gas leak detector
- · Flush door latch w/ integral dead bolt lock
- · Main entry step light w/ interior switch
- · Amber porch light w/ interior switch
- · Main entry doorside flood light
- Screen door w/ safety latch
- · GFI receptacles and covered patio outlet
- · Welded heavy duty safety chains
- · Hitch light
- EZ open entry stepsLockable fiberglass radius baggage doors · ANSI 119.5
- · Certified to meet all National
- Highway Traffic Safety Administration **Specifications**

POPULAR OPTIONS

- · Palisades cherry or fulton light cherry cabinets
- · Gelcoat fiberglass exterior w/ 16" tires and 6,000 lb. axles
- · Skylight over tub
- · Garden tub glass door (per floorplan)
- · Garden shower w/ glass door
- (per floorplan) La-Z-Boy® living room furniture (a Forest River exclusive)
- · Double sofa air hide-a-bed
- · Queen size hide-a-bed w/ flip-up footrests (some models)
- Phone jack
- · Bar stools (per floorplan)
- · Stabilizer jacks
- Detachable hitch
- Outside shower
- · 10-gallon gas/electric DSI
- water heater (IPO 20 gal electric)
- Spare tire, carrier and cover
 Ceiling paddle fan(s) w/ wall switch
- Double insulation (floor and roof)
 Cloth nite shades IPO mini blinds
- · Thermostatically controlled heated holding tanks

Grand Villa

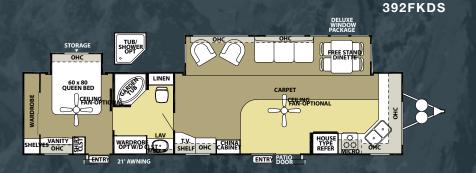
UPGRADES

- · 96" (8') interior height
- · Cathedral slide (main slide room)
- Dishwasher in kitchen
- · Garbage disposal at kitchen sink
- · Under mount bathroom sink
- · Fluorescent lighting in kitchen
- · 3 ceiling paddle fans w/ light kits (110v)
- · 110v lighting in coach area ceiling
- · Skylights in main slide above dinette w/ shades
- · Window above main patio door
- · Stone facade around fireplace
- · Residential porch light
- · Double air hide-a-bed in main slide
- · Adjustable lighting in kitchen soffit
- · Outside water spigot
- · Wine rack above refrigerator
- · Custom designed linen window valances
- · Cloth night shades
- · Residential master bed comforter
- · Decorative pillows
- · Box springs and Serta® Dreamscape mattress
- · Wood surround for fireplace
- · Garbage can in kitchen · Recessed lighting with dimmer switches

- OPTIONAL EQUIPMENT
- · Fantastic vent w/ wall switch in kitchen
- · La-Z-Bov rocker recliners
- · La-Z-Boy sofa w/hide-a-bed · Spellbound luxury tan carpet
- · 2 glider recliners
- · Detachable hitch
- · Gel coat exterior upgrade








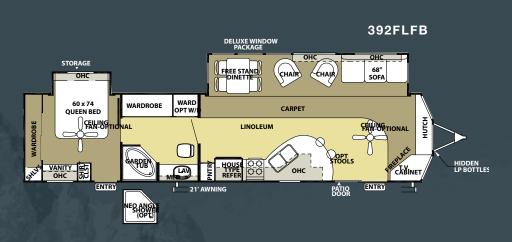


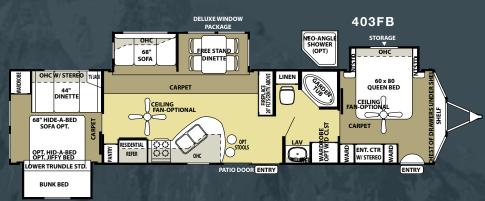




SALEM VILLA ESTATE AND GRAND VILLA SERIES DECOR OPTIONS



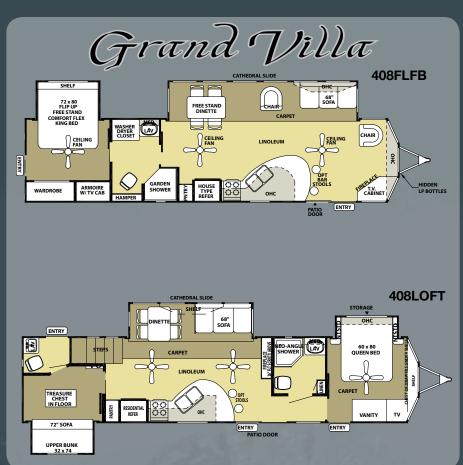




SALEM VILLA ESTATE/GRAND VILLA SPECIFICATIONS

	392QBEC	392FBRB2Q	392FKRB	392FKDS	392RLDS	392FLFB	403FB	408FLFB	408LOFT
Hitch Weight (lb)	1405	1000	1390	1550	1150	1500	1385	1790	1515
Axle Weight	9175	8600	8670	8520	8980	8700	9685	9405	10685
Dry Ship Weight	10580	9600	10060	10070	10130	10200	11070	11195	12200
GVWR	11805	11400	11550	11950	11310	11660	13385	13790	13515
CCC (Cargo Capacity)	1225	1740	1430	1820	1120	1400	2255	2536	1256
Ext Length	42'	42'	42'5"	42'	42'	42'	42'	38' 3"	41'6"
Ext Height	11' 9"	11' 9"	11' 9"	11' 9"	11' 9"	11' 9"	11' 9"	12' 9"	12' 9"
Int Height	84"	84"	84"	84"	84"	84"	84"	96"	96"
Fresh Water Cap (gal)	42	42	42	42	42	42	42	60	60
Black Water Cap (gal)	45	35	35	45	45	27	35	43	86
Grey Water Cap (gal)	43	43	43	64	43	38	43	43	86
Tire Size (in)	15"	15"	15"	15"	15"	15"	15"	15"	15"
Awning Size (ft)	21'	21'	21'	21'	21'	21'	21	25'	25'

All lengths include bumper and hitch







JOIN THE SALEM FAMILY OF QUALITY BUILT TRAVEL TRAILERS, FIFTH WHEELS AND PARK TRAILERS



























PEACE OF MIND.



YOUR SALEM VILLA DEALER



Elkhart, IN 46514 (574) 389-4600 www.forestriverinc.com www.forestriveraccessories.com

Forest River Encourages You to Buy Locally

Forest River, Inc. strongly encourages our retail customers to purchase from their local dealership whenever possible due to the following factors:

- Our Dealers are as a rule, independently owned and operated businesses. Outside of those customers they personally sold products to, they are not contractually obligated to perform warranty service on Forest River products that were purchased elsewhere. There may be an occasion that you would be required to return to the point of purchase to satisfy warranty requirements.
- Although many dealerships will eventually service products not purchased at their place of business, they will usually take care of their customers and other Forest River customers who are traveling away from their local dealer as they would their own.
- Local purchases allow a customer to establish a relationship with a dealer close to home. This relationship provides the customer with a convenient location for service and support from a "home town" professional.
- The opportunity for a thorough PDI (Pre Delivery Inspection) and product orientation is an additional benefit of buying from your local dealer. Further providing the opportunity for refresher courses or the ability to get questions answered much more conveniently.
- For our Canadian customers, there are also requirements which must be met to bring an RV purchased out of the country to their home. Although not insurmountable, these requirements may involve such things as additional inspections and certifications, taxes and fees. Your local Canadian Dealer is a professional at meeting these requirements.

Forest River's goal is for all RV Owners to fully enjoy their RV experience. In light of this goal, and considering the advantages of buying local, we encourage you to be thorough when determining what product to purchase and which dealer to purchase it from as both are key to your ultimate satisfaction and the realization of your dreams.

All specifications contained herein are based on the latest product information at time of printing. Forest River reserves the right to make changes in colors, materials, equipment and specifications at any time without notice and assumes no responsibility for any errors in this brochure. PIP 041808