DIPLOMAT[®] 11





DRIVING YOUR DREAM.





SMART. STYLISH. A TRUE DIPLOMAT.

The 2011 Diplomat has arrived — and it's more powerful and luxurious than ever. Beginning with the Roadmaster RR10R chassis with tag axle, standard on 42 and 43-foot models, along with a powerful standard Cummins® ISL 425 horsepower engine, this beauty brings the muscle. And prepare to be wowed with the Diplomat's four new creative floorplans, including a full-wall slide, bath-and-a-half and fiveslide designs, along with ceramic tile throughout the living area, kitchen and bath, hardwood cabinetry, and safety-minded features everywhere. (Pictured: 43DFT/Thoroughbred/Newport Cherry)



PAMPERED CHEF.

Every thoughtful detail and decorative touch says Diplomat luxury. Nowhere is this more evident than in the kitchen, with polished radius solid surface countertops and stainless steel sink, backsplashes in decorative ceramic tile with glass accents, and a handy pull-out countertop extension with drawers (on 42 and 43-foot models). Impressive options include a residential refrigerator on all floorplans, and the ultimate convenience — a central vacuum system. (Pictured: 43DFT/Thoroughbred/Newport Cherry)



12

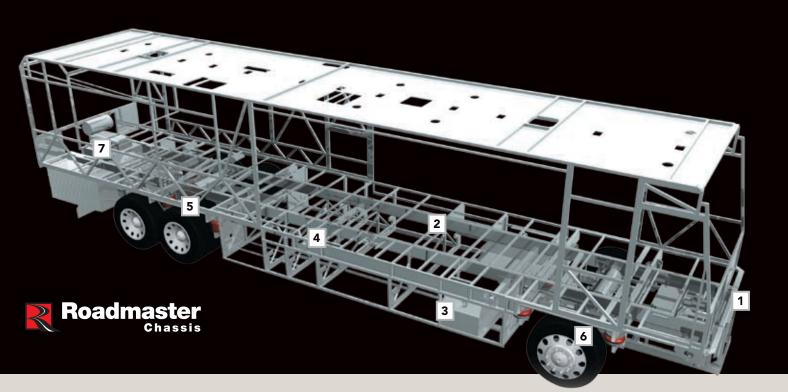
20



BED, BATH-AND-A-HALF AND BEYOND

Diplomat's luxurious bedroom features beautiful raised panel hardwood cabinetry throughout, plush carpet, day/night pleated blackout shades, solid surface nightstands and a large 26-inch LCD television (with optional DVD player). Another nice touch includes the stackable washer/ dryer option. The 42PAQ and 43DFT are bath-and-a-half floorplans that feature a full private bath beyond the bedroom (shown above). Highlights include a one-piece round shower, double vanity with solid surface countertop and tile backsplash, along with plenty of storage. (*Pictured: 43DFT/Thoroughbred/Newport Cherry*)





ROADMASTER RR8R AND RR10R RAISED RAIL CHASSIS

(Roadmaster RR8R: 40PDQ; Roadmaster RR10R Tag Axle: 42PAQ, 43DFT AND 43PD5)

1 Every Roadmaster chassis features a steel firewall for added protection in the cockpit.

2 The main rails feature an exclusive raised rail design which provides for larger full pass-through storage bays with flush floors. Other highlights include a 3/8" thick frame rail — compared to the 1/4" of other absorbers on the 40PDQ, manufacturers — and a stacked aluminum intercooler and radiator for optimum heat transfer and cooling.

3 Dual fuel fill allows you to fill the tank from either side of the coach, for greater convenience and flexibility at the pump. 4 The steel truss system is engineered as part of the chassis and provides outstanding strength and rigidity plus

pass-through storage. In addition, the structure is pre-primed and coated with a rust-inhibiting paint for extra protection.

5 Cushion Air Glide

Suspension features eight outboard-mounted air bags and eight shock and ten air bags (eight outboard-mounted) and

ten shock absorbers on the 42PAQ, 43DFT and 43PD5. Monitored leveling sensors continually adjust the air pressure at each axle to maintain a level ride and eliminate nosediving, weight transfer, and floating on curved roads. This system also stabilizes the coach on uneven surfaces.

6 Automatic Traction Control (ATC) eliminates wheel slippage in slick conditions and heightens control. The Anti-Lock Braking System (ABS) gives you superior stopping power, especially on steep grades. Together, these sophisticated systems offer the very best safety on the road.

7 The Diplomat features a gutsy standard Cummins[®] ISL 425 horsepower engine with Allison[®] 3000 MH 6-speed World Transmission and electronic shifter. A 10,000 lb. tow hitch is the highest rating in its class.

THE ULTIMATE FOUNDATION.

Take the wheel of a luxury motorhome, and you're taking the wheel of the chassis it rides on. That's why Diplomat rides exclusively on a Roadmaster chassis that is custom built to deliver the very best diesel motorhome experience. Roadmaster's construction utilizes advanced design and engineering to distribute stress evenly throughout the entire chassis, reducing the possibility of twisting and increasing durability and reliability. It's really the ultimate foundation for a luxury ride.

CUMMINS POWER

For 2011, the Diplomat boasts a powerful Cummins[®] ISL 425 HP diesel engine with 1,200 lbs./ft. of torque standard on on all four floorplans.



AROUND-THE-CLOCK SERVICE AND SUPPORT

When you take delivery of your new recreational vehicle, it's just the beginning of our exclusive around-the-clock Owner Advantage Program. We offer an extensive support program that provides complete roadside assistance and special motor club benefits that follow you wherever your travels take you. We've teamed up with the largest RV emergency road service company in the country to give you immediate access to fast, dependable service when and where you need it. Add our toll-free service appointment assistance, plus a technical assistance hotline, and you have the security of full-time support at your fingertips.

For details, call toll-free (877) 211-8135

WARRANTIES

- 12 month/24,000 mile basic limited warranty
- 5 year/50,000 mile limited warranty on aluminum or steel frame structure
- 3 year/50,000 mile limited warranty on **Roadmaster Chassis**

(*Review your coach's limited warranty in full for complete terms and conditions.)

2011 DIPLOMAT® CONSTRUCTION

ROOF CONSTRUCTION

- One-piece peaked fiberglass roof
- Luaun backing
- Thick, tapered bead foam insulation
- Aluminum double I-beam superstructure filled with fiberglass insulation
- Vapor barrier
- Structure foam: thermal insulative barrier
- 1/2" bead foam insulation
- Foam padding for extra insulation
- Padded vinyl ceiling

SIDEWALL CONSTRUCTION


- Wallpaper
- Décor board
- 1-1/2" x 1-1/2" square tubular aluminum frame
- High performance thermal insulation
- Gel coat fiberglass composite sidewall

FLOOR CONSTRUCTION

- Structurwood™
- 1-1/2" tube
- High-performance thermal insulation foam
- Luaun
- 3-ply backer









EXTERIORS, FABRICS & WOOD





NEWF

NEWPORT CHERRY GLAZE

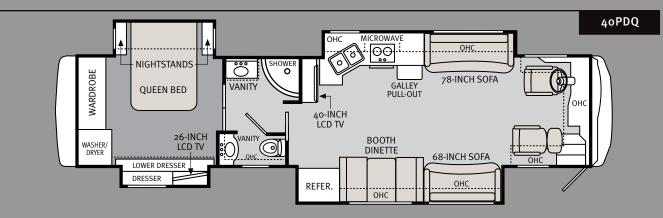


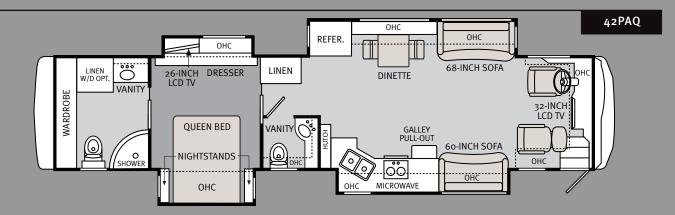


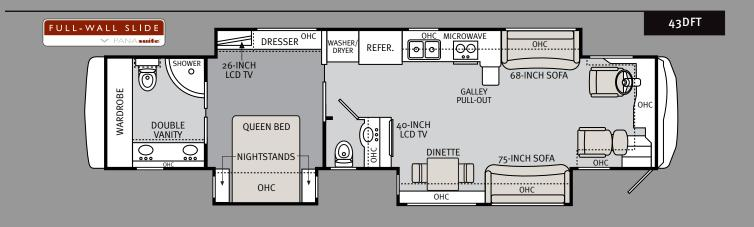
MAKE IT ALL YOUR OWN.

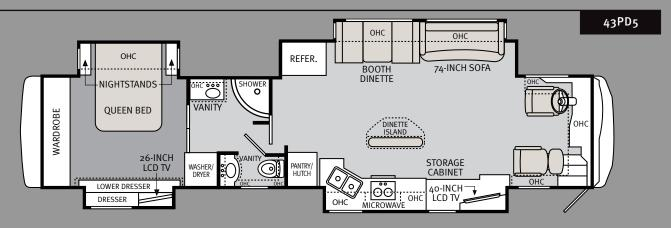
Choosing the Diplomat was easy. Now, it's time to make it all your own. For 2011, we're pleased to present an array of décor and cabinetry styles and combinations, not to mention four creative new floorplans in lengths of 40, 42 and 43 feet from which to choose, including full-wall slide, bath-and-a-half and five-slide designs.



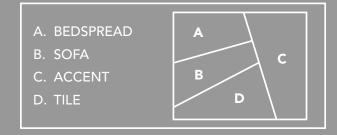












Note: Colors depicted are a reasonable representation though they may not be an exact match of the actual colors due to variances in processing and production. See your dealer for actual fabric and paint chip samples.

2011 DIPLOMAT*

SPECIFICATIONS

Due to continuous product improvement, please visit us online at monacocoach.com for the latest in standards and options, specifications, and technical data.

_		40PDQ	42PAQ	43DFT	43PD5
WEIGHTS	Gross Vehicle Weight Rating (Lbs.)	36,000	43,000	43,000	43,000
	Gross Combined Weight Rating ¹ (Lbs.)	46,000	53,000	53,000	53,000
	Front Gross Axle Weight Rating (Lbs.)	13,000	13,000	13,000	13,000
	Rear Gross Axle Weight Rating (Lbs.)	23,000	20,000	20,000	20,000
	Tag Axle Weight Rating (Lbs.)	N/A	10,000	10,000	10,000
MEASUREMENTS	Wheelbase	261"	261"	273"	273"
	Overall Length	41' 5"	43' 3"	44' 3"	44' 3"
	Overall Height	12' 7"	12' 7"	12' 7"	12' 7"
	Exterior Width	100.5"	100.5"	100.5"	100.5"
	Interior Height	84"	84"	84"	84"
TANK CAPACITIES 2	Gray Tank (Gal.)	62	62	62	62
	Black Tank (Gal.)	40	40	40	40
	Fresh Tank (Gal.)	100	100	100	100
	Fuel Tank (Gal.)	100	100	100	100
	LP Tank (Gal.)	39	39	39	39

Towing capacity is limited by GCWR; your vehicle's towing capacity s the difference between the GCWR and the actual vehicle weight, ncluding all water, fuel, passengers and cargo. Your towed vehicle should be equipped with auxiliary brakes if the weight of the towed rehicle exceeds 1,000 lbs. Consult your owner's manual for further owing information.

The actual overall length of the recreational vehicle may differ irom that indicated in the brochure due to variances in the manufacturing process and/or installed components. The actual ength may be greater or less than that indicated. Due to the large variety of options and floorplan arrangements available to our sustomers, actual weights for each unit can differ significantly. Monaco provides a weight sticker on each unit we produce which ncludes that unit's tank capacities and approximate weight. Consult your local Monaco dealer for unit availability and further nformation. The information printed in this brochure reflects product design, fabrication, and component parts at the date of printing. The manufacturer reserves the right, at any time, to make tank capacities are estimated based upon calculations provided he tank manufacturers and represent approximate capacities. The ual "usable capacity" may be greater or less than the estimated actities based upon fabrication and installation of the tanks. tual filled LP capacity is 80% of listing due to safety shut-of juired on tank.

ts sole option, without notice. This includes the substitution of ponents of a different brand or trade name which will result in parable performance. All information printed in this brochure is ject to change after the date of printing. Some features shown or titioned in this brochure are optional and may only be available elected floorplans. Photographs may depict a floorplan option has been discontinued or is no longer available at the time of r purchase. Photographs may show props or decorations that not standard equipment. Monaco, the Monaco logo and its ign, are registered trademarks. Other products and company peet wholders. While the color of the motorhome's exterior the interior fabrics depicted in this sales brochure are fair and asonable depictions, the colors depicted may not be an exact atch of the actual colors because of the variances in photooccessing and printing. Due to product improvements, changes uring the model year and/or transcription errors that may occur, formation represented within this brochure may not be accurate the time of your purchase. If certain information is significant your purchasing decision, please confirm the information with pur dealer. Component part and appliance manufacturers issue mited warranties covering portions of the recreational vehicle not wored under the Limited Warranties issued by Monaco RV, LLC. To arn specific details regarding warranty coverage, please contact bur selling dealership or review the warranty packet inside the creational vehicle.

BODY CONSTRUCTION	 Laminated Sidewall Construction Peaked One-Piece Fiberglass Roof with Fiberglass Insulation One-Piece Front Windshield Smooth Gel Coat Fiberglass Exterior Walls Deluxe Full-Body Paint 	 Full Pass-Thro Out Tray Pull-Out Gen. Electric Flush Chrome Dual Heated Exteri Indicator Light
BOD	 Standard Run Package: Keyless Entry, Central Vacuum, Power Cord Reel, RV Sani Con System, Exterior Tank Monitor 	Gauges, Auto
CHASSIS / ENGINE / SUSPENSION	 Roadmaster Raised Rail Chassis RR8R (40PDQ Only) Cushion Air Glide Suspension with 8 Shock Absorbers and 8 Outboard- Mounted Air Bags (40PDQ Only) Roadmaster Raised Rail Chassis RR10R (N/A: 40PDQ) Cushion Air Glide Suspension with 10 Air Bags (8 Outboard-Mounted) and 10 Shock Absorbers (N/A: 40PDQ) Tag Axle with Anti-Lock Braking System (N/A: 40PDQ) 	 Cummins[®] ISL Allison[®] 3000 Transmission; Engine Displa Aluminum Rea Cooler Dual Fuel Fill 160 Amp Alte Rear Axle Rati Tires: 275/80F Pre-Wire for S System
СОСКРІТ	 In-Dash Driver's Message Center In-Dash AM/FM/CD Stereo Radio with Sirius-Ready Compatibility, Aux-in- Connection, SD Card Slot and Weather Band Power Windshield and Manual Driver/ Passenger Solar Screens w/ Blackout Shades GPS Navigation System Sirius Satellite Radio Tuner with Antenna 	 Adjustable Bra 3-Camera Col Lighted VIP Sr Steering Whee Windshield W Control Intermittent W Roof-Mounted 10 Disc CD Ch
APPLIANCES / ACCESSORIES	 > Large Four-Door Refrigerator with Ice Maker > High-Output Sealed Burner Cooktop without Oven > 32" Flatscreen LCD TV in Front Cockpit Overhead (42PAQ Only) > Removable Solid Surface Range Covers 	 Spacesaver Cd 40" Flatscreer Locations (N/A 26" LCD TV w Home Theater Curbside: Exter Cable and 110
APPLIANCES ,	 High-Output Sealed Burner Range with Oven Residential Refrigerator Central Vacuum with Toe Kick Inlet Stackable Washer/Dryer 26" LCD TV with Remote in Cockpit Overhead (N/A: 42PAQ) 	 Bedroom DVE R5 KVH In-Mo Include Receiv Network Only Multi-Satellite Not Include R

Standards Optio



rough Storage Bay Slide-

- n. Tray w/ One-Piece Door sh Floor Stepwell Cover al Head Power Controlled erior Mirrors with Turn ghts
- › Side-Hinged Baggage Doors
- One-Piece Polyethylene Pass-Through Storage Compartment
- Full-Length Mud Flap
- > 3M Film Front Mask
- › Rear Ladder
- Undercoating

to Gen Start

- SL 425 HP Engine with 0 MH 6-Speed World n; Torque: 1,200 lbs./ft. Max; lacement: 8.9L/538 cu. in. ear Mount Radiator w/ CAC
- ill Iternator atio: 4.30:1 30R/22.5 r Supplemental Braking
- Polished Aluminum Wheels
- Anti-Lock Braking System with Full Air Brakes
- Automatic Traction Control
- > Variable Geometry Turbo Exhaust brake
- > Automatic Hydraulic Leveling System
- 10,000-lb. Hitch Receiver with Dual Connector 4-Pin or 7-Pin

- Brake and Accelerator Pedals color Rear Vision System Smartwheel® Multiplexed neel with Controls for Wipers, ICC and Cruise
- Windshield Wipers ed Air Horn
- Changer

- CB Radio Prep
- Ultraleather[™] Six-Way Power Pilot and Co-Pilot Seats (Co-Pilot Seat with Powered Footrest)

onvection Microwave to Exterior n LCD TV Midship TV › Digital Satellite System Prep A: 42PAQ) Interior Cable TV Hookup and ith Remote in Bedroom Telephone Jacks r System > Exterior Gas Line Hookup Prep for LP erior Patio Hookups for Accessories 0V Outlet with Hatch Door › Washer/Dryer Prep) Player > Exterior Entertainment Center with tion Satellite (Does Not 40" LCD TV and Single DVD Player in vers; R5 HDTV for Dish Storage Bay Ceiling) (N/A in Canada) › Winegard Stationary Dish-Star (Canada) HD KU/KA Dish (Does Only) eceiver) (N/A in Canada)

INTERIOR	 Hardwood Cabinetry Refrigerator with Raised Panel Hardwood Inserts Polished Radius Solid Surface Kitchen Countertop with Stainless Steel Kitchen Sink and Two Sink Covers 	 Pull-Out Countertop Extension with Drawer and Corian® Top (N/A: 40PDQ) Kitchen Galley Backsplash: Ceramic Tile with Decorative Glass Accents All Other Countertops Polished Corian Polished Solid Surface Bathroom Countertop with Integrated Sink 	 Ceramic Tile in Kitchen, Living Room and Bath Designer Carpeting in Bedroom Day/Night Pleated Blackout Shades in Living Area and Bedroom Soil Repellant Protection on Fabrics
	 Décors: Thoroughbred II, Lunar Eclipse and Electric Ave. 	 Wood: Newport Cherry and Glazed Newport Cherry 	 Manual Solar Screens with Blackouts Ceramic Tile in Bedroom (N/A: 40PDQ)
	 Free-Standing Dinette with Full-Length Wall Cabinet, Two Free-Standing Chairs and Two Folding Chairs (N/A: 43PD5) 	 36" Arched-Back Wood Booth Dinette with Hardwood Side Sliding Dinette Table Top, Storage Access Door at End of Rear Seat Base and Drawer at Front 	Seat Base (43PD5 Only)
FURNITURE	 King Bed, No Nightstands (40PDQ, 42PAQ) King Bed, 2 Nightstands (43DFT, 43PD5) Queen Bed Select Comfort Air Mattress King Bed Select Comfort Air Mattress Roadside: Fabric Hide-A-Bed w/ Air Matt. Roadside: UltraLeather Jackknife Sofa Roadside: UltraLeather Hide-A-Bed with Air Mattress Roadside: UltraLeather Booth Dinette Ensemble (42PAQ, 43PD5) 40" Arched-Back Wood Booth Dinette w/ Hardwood Side Sliding Dinette Table Top and Storage (Deletes Island and Adds Corian Galley Pull-Out Countertop Extension with Drawer (43PD5 Only) 	 Roadside: 36" UltraLeather Booth Dinette Ensemble (43PD5 Only) Roadside: 36" UltraLeather Booth Dinette Ensemble with Hide-A-Bed w/ Air Mattress (43PD5 Only) Roadside: 42" UltraLeather Booth Dinette Ensemble (Deletes Island and Adds Corian Galley Pull-Out Countertop Extension with Drawer (43PD5 Only) Roadside: 42" UltraLeather Booth Dinette Ensemble with Hide-A-Bed w/ Air Mattress (Deletes Island and Adds Corian Galley Pull-Out Countertop Extension with Drawer (43PD5 Only) Roadside: 42" UltraLeather Booth Dinette Ensemble with Hide-A-Bed w/ Air Mattress (Deletes Island and Adds Corian Galley Pull-Out Countertop Extension with Drawer (43PD5 Only) Free-Standing Dinette with Computer Workstation (N/A: 43PD5) 	 Curbside: UltraLeather Booth Dinette Ensemble with Hide-A-Bed w/ Air Mattress (40PDQ, 43DFT) Curbside: Two Leather Euro Recliners without Table (40PDQ, 43DFT) Curbside: UltraLeather Hide-A-Bed w/ Air Mattress (43PD5: Deletes Storage cabinet w/ Pull-Out Desk and Relocates 40" TV to Front Overhead)(N/A: 42PAQ) Curbside: UltraLeather Jackknife Sofa (43PD5: Deletes Storage cabinet with Pull-Out Desk and Relocates 40" TV to Front Overhead) Curbside: UltraLeather Booth Dinette Ensemble (40PDQ, 43DFT)
HEATING / VENTS / AC	 Dual 15M BTU Air Conditioners with Ducted Air, Heat Pumps and Digital Thermostat Control (40PDQ Only) 	 Three 15M BTU Air Conditioners with Ducted Air, Heat Pumps and Digital Thermostat Control (N/A: 40PDQ) Dual Zone Electronic Ignition Furnaces 	 › Kitchen: 12V Attic Fan with Wall Control › Bath: 12V Attic Fan with Wall Control › 12V Heater in Wet Bay
HEATING	 Three 15M BTU Air Conditioners with Ducted Air and Heat Pumps (Requires 	10kW Generator Option) (40PDQ Only) › Ceiling Fan Bedroom	

PLUMBING / LP SYSTEMS	 Demand Water System and Water Pump 10 Gallon LP Gas/Electric Water Heater with Electronic Ignition Single Lever Kitchen Faucet with Pull- Out Sprayer Central Water Filtration System 	 Water Pump Switch at Kitchen Galley, Bathroom(s) and Service Bay Area Shower Inside Wet Bay with Hot/Cold Water and Shower Head with Shut-Off Holding Tank Rinsing System Gravity and Pressurized Water Fill 	 One-Piece Round Shower China Toilet China Toilet Electronic Silent Plus (42PAQ, 43DFT)
PLUM	› RV San-Con Holding Tank Flush System	› Water Hose Reel	 Exterior Tank Monitor Gauge in Wet Bay
ELECTRICAL / LIGHTS	 50 Amp 12V Distribution Panel and Power Cord Onan[®] 8.0 kW Quiet Diesel Generator on Manual Slide-Out Tray (40PDQ Only) Onan[®] 10.0 kW Quiet Diesel Generator on Manual Slide-Out Tray (N/A: 40PDQ) 	 Power Control System Two 6V Deep Cycle Batteries Two 12V Heavy-Duty Chassis Batteries Battery Boost Switch in Cockpit 2000-Watt Inverter Recessed Docking Lights 	 > 120V Outlet in Outside Storage Compartment > Hallway Convenience Center > Pre-Wire for Solar Panel
ELECT	› Auto Generator Start	 10 kW Quiet Diesel Generator (40PDQ Only) 	 Solar Panel w/ Controller and Display Power Cord Reel
WINDOWS / DOORS / AWNINGS	 Radius Flush-Mount Dual-Pane Safety Glass with Dark Tinted Slider Windows Front Entry Door with Removable Screen and Anti-Skid Steps Automatic Front Door Awning Topper Slideout Awnings Living Area and Bedroom Automatic Patio Awning 	 Window Awnings on All Slideout House Windows, Except Kitchen, Private Bath and Slideout Windows Under Patio Awning Tinted Skylight in Bathroom with Protecta Glaze 	
MINDO	› Keyless Entry		
SAFETY	 > Fire Extinguisher > Deadbolt Lock on Entrance Door > 120V GFI Protected Circuit (Kitchen, Bath and Exterior) > LP Gas Detector > Smoke Detector 	 Carbon Monoxide Detector Driver and Passenger Three-Point Seat Belts Third Brake Safety Light Egress Windows 	

BUY LOCALLY. ENJOY EVERYWHERE.

Standards Options

Monaco RV strongly encourages its retail customers to purchase from their local dealerships whenever possible. Buying a new Monaco RV locally allows a customer to establish a relationship with a dealer close to home and provides convenient service and support from product-trained technicians. On our end, Monaco RV will continue to provide our dealer partners and customers with the finest recreational vehicles in the industry.

ALL ROADS LEAD TO MONACOCOACH.COM

Wherever the road takes you, you're never more than a click away from your friends at Monaco. Just go to **monacocoach.com** for all the latest product news, club dates and destinations, a dealer locator function, and factory tour information. You can also e-mail us directly through the site at any time.





11 DIPLOMAT[®]





91320 Coburg Industrial Way, Coburg, OR 97408 | monacocoach.com | 877 252 4666

NAVISTAR

STRONGER THAN EVER.

When you buy a new Monaco RV, you get all the great things you expect: state-of-the-art products, innovative floorplans and first-class customer service. You also get the confidence that comes with being part of a 175-year-old parent company like Navistar, a world leader in transportation. To learn more about Navistar and its affiliates, visit **navistar.com**.