





Whether it's game time, meal time, or bedtime - this flexible dinette is perfect for the kids.!

> Wide open, spacious floorplans are the norm in the NORTH TRAIL line of ultra light weight towables. While large kitchens like this are typically reserved for coaches costing thousands more, this NORTH TRAIL model provides a truly wide-open feel, as well as large base cabinet and overhead storage, over-sized windows and a sofa and dinette that both convert into beds for additional sleeping capacity.

(Radial Tires on King Slides

and Fifth Wheels Only)





INCREDIBLE TOWING AND BALANCE!



NORTH TRAIL ultra lightweigth towables are designed with young families in mind! Just take a look at this model with a convenient dinette built right in the bunkhouse area, as well as an entertainment center, large base cabinet storage for clothes and games and more. The dinette makes into a bed for added sleeping space.





When it comes to underbed storage - NORTH TRAIL has thought of you - providing two deep pull-out drawers which can bet accessed even when someone is on the bed!

This bedroom is typical of most NORTH TRAIL units, featuring a large queen bed, an abundance of overhead cabinets, matching shirt closets, nightstands, and two windows for great ventilation.

Preserving our environment is very important to HEARTLAND. We strive to reduce, reuse and recycle in every facet of

the corporation. We are reducing paper waste with new electronic processing, our vendor partners reuse packaging and crating for many components and we recycle all aluminum scrap, wood cutoffs, skids, wire, cardboard and plastic containers.

Heartland is doing our part to preserve the environment so you and your children's children can enjoy RVing in all that our precious environment has to offer.



LUXURIOUS DECORS

Four elegant decors featuring durable fabrics on the furnishings and window coverings.



Heartland's optional ToyLok is perfect for quickly and easily securing bikes, grills, furniture and anything else that needs to be secured when you leave your site unattended.



More Storage!

NORTH TRAIL ultra lightweight towables by Heartland simply offer more well-thought-out, planned storage opportunities than any other brands in their class! Just look at the incredible amount of storage provided in just the kitchen area of this one NORTH TRAIL travel trailer! You will be amazed at what you can take with you when you travel in a NORTH TRAIL.



NORTH TRAIL is one of the few ultra lightweights to feature full-extension, steel ball-bearing drawer guides for maximum storage space, strength and ease of use. Don't settle for less - choose NORTH TRAIL as the best overall value for your money!







YOUR LAMINATED WORLD...





Some companies stand behind their products. We stand on top of ours. These 21 North Trail employees are so confident in the quality of their own work they eagerly jumped at the opportunity to demonstrate the strength and durability of Heartland's laminated construction.



While you want to avoid walking on other light weight towables roofs - we were able to easily put this Rhino[™] four wheeler with a driver on the roof of the NORTH TRAIL Trailer featuring ALL ALUMINUM trusses with tapered Block Foam Bricks - laminated together for a longer lasting, much STRONGER construction!



NORTH TRAIL'S LAMINATED Floor Construction easily supported over 1,800 lbs. of Water Jugs in one spot - resulting in less than 1/4" of flex!!

NORTH TRAIL'S LAMINATED Floor System is one of the STRONGEST FLOORS in the industry! Featuring sturdy 2.5" Aluminum Framing; thick Block Foam Insulation; One-Piece Seamless Decking and a Thermo-Board Luan on the bottom. All of this is Laminated together for Maximum Strength and Insulation R Value - virtually eliminating flex in the floor!

Heartland builds recreational vehicles with as many residential features and construction methods as possible and we are excited to introduce this 3" Laminated Floor System in our top three lines of fifth wheels.

Choose Heartland for Maximum Strength; Maximum Insulation Value: and Minimal Flex!!




* 3" Floor construction on King Slide Travel Trailers and Fifth Wheels 2" Floor construction on Travel Trailers.

Strength, Durability & Comfort BEYOND COMPARE!

LAMINATED ROOF SYSTEM

The combination of these three systems bring you the Strongest and Lightest construction available while also providing unparalleled noise reduction, thermal insulation and durability. Protecting your investment is important to HEARTLAND. Laminated construction provides that protection in addition to offering peace of mind that you will be spending more time enjoying your family and travels than worrying about repairing your RV.

LAMINATED WALL SYSTEM





Strength, Durability & Comfort BEYOND COMPARE

SOUND BARRIER THERMAL EFFICIENT SUPER STRENGTH







KING SLIDES

ONLY WEIGH 6,590 lb



Length: 32'-6" Height: 10'-10"

TE THE TEND ADVANTE OF THE PROPERTY OF THE PRO

NT 26BRSS



I ONLY WEIGH 5,899 lb



GVWR: 8,600 lb. Dry: 5,899 lb. Hitch: 542 lb. Length: 30'-2" Height: 10'-10"

GVWR: 8,600 lb. Dry: 6,590 lb. Hitch: 718 lb.

NT 26 LRSS

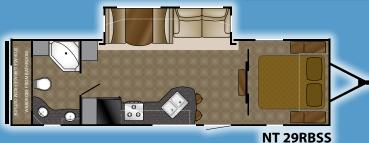
I ONLY WEIGH 7,398 lb

Simply press the TV back down when you are done watching or ready to pack up.



GVWR: 8,600 lb. Dry: 7,398 lb. Hitch: 822 lb. Length: 35'-8" Height: 10'-10"

I ONLY WEIGH 6,450 lb



GVWR: 8,600 lb. Dry: 6,450 lb. Hitch: 718 lb. Length: 33'-5" Height: 10'-10"

I ONLY WEIGH 6,493 lb

NT 31BDSS



ONLY WEIGH 6,470 lb



GVWR: 8,600 lb. Dry: 6,470 lb. Hitch: 730 lb. Length: 33'-5" Height: 10'-10"

ONLY WEIGH 6,612 lb

GVWR: 8,600 lb. Dry: 6,612 lb. Hitch: 786 lb. Height: 10'-10"

NT 31RLSS

I ONLY WEIGH 7,125 lb



GVWR: 8,600 lb. Dry: 7,125 lb. Hitch: 814 lb. Height: 10'-10"

NT 32BHDS

I ONLY WEIGH 7,391 lb



GVWR: 8,600 lb. Dry: 7,391 lb. Hitch: 890 lb. Length: 36'-9" Height: 10'-10"

I ONLY WEIGH 6,999 lb



GVWR: 8,600 lb. Dry: 6,999 lb. Hitch: 708 lb. Length: 35'-5" Height: 10'-10"

I ONLY WEIGH 7,299 lb



GVWR: 8,600 lb. Dry: 7,299 lb. Hitch: 655 lb. Length: 35'-10" Height: 10'-10"



TRAVEL TRAILERS

SETIMO ADVANIAGE IN THE SETIMON OF T

I ONLY WEIGH 4,361 lb



GVWR: 6,900 lb. Dry: 4,361 lb. Hitch: 390 lb. Length: 26'-4" Height: 9'-10"

I ONLY WEIGH 5.050 lb



GVWR: 6,900 lb. Dry: 5,050 lb. Hitch: 325 Est. Length: 29'-7" Height: 9'-10"

ONLY WEIGH 4,980 lb

GVWR: 6,900 lb. Dry: 4,980 lb. Hitch: 352 lb. Length: 28'-8" Height: 9'-10"



I ONLY WEIGH 5,154 lb

GVWR: 6,900 lb. Dry: 5,154 lb. Hitch: 620 lb. Length: 30'-3" Height: 9'-10"



I ONLY WEIGH 5,200 Est.



GVWR: 6,900 lb. Dry: 5,200 Est. Hitch: 550 Est. Length: 31'-2" Height: 9'-10"

I ONLY WEIGH 5,290 lb



GVWR: 6,900 lb. Dry: 5,290 lb. Hitch: 690 lb. Length: 32'-0" Height: 9'-10"

NT 28RLS

I ONLY WEIGH 5,025 lb



GVWR: 6,900 lb. Dry: 5,025 lb. Hitch: 482 lb. Length: 31'-7" Height: 9'-10"

I ONLY WEIGH 5,434 lb



GVWR: 6,900 lb. Dry: 5,434 lb. Hitch: 610 lb. Length: 32'-7" Height: 9'-10"

I ONLY WEIGH 5,429 lb



GVWR: 6,900 lb. Dry: 5,429 lb. Hitch: 675 lb. Length: 33'-5" Height: 9'-10"

INTERIOR

- Radius Counter Tops
- Smoke Detector
- LP Detector
- Fire Extinguisher
- 8 ft. Wide-Body Design
- 78" Interior Height (T.T.)
- Monitor Panel in Bathroom
- Cable TV Prep
- Dual Ducted 13.5 A/C
- AM/FM CD/DVD Player
- LCD TV (T.T.)
- Raised Panel Overhead Cabinets Doors
- TV Antenna w/Booster

KITCHEN

- Steel Ball-Bearing Drawer Guides -Full Extension
- Hi-Rise Kitchen Faucet
- Conventional Oven
- 3-Burner Range
- Residential Quality Linoleum Flooring
- Power Range Hood w/Light
- Double Door Refer
- Solid Surface Counter Tops
- Stainless Steel Sink with Cover

BATH AREA

- Shower Skylight
- Tub Surround with Built-in Shelves
- Hardwood Medicine Cabinet
- Bathroom Power Vent w/Wall Switch
- Porcelain Foot Flush Toilet

BEDROOM

- 74" Oueen Bed, Foam (80" in 5th)
- Pullout Drawers in Bedbase (most models)
- Bedroom Night Stands
- Reading Lights
- 120V Outlets on Both Night Stands

EXTERIOR

- 1-Piece ABS
- **Heated & Enclosed Underbelly**
- E-Z Lube Hubs
- 4 Stab Jacks T.T. (2 on 5th)
- 14"Tires T.T. (15" on 5th)
- Outside Speakers
- Outside Shower
- Power Awning (T.T.)
- Spare Tire
- Exterior 120V Outlet
- Large Assist Entry Handle
- One Piece Rubber Roofing Material

FEATURES

- Diamond Plate Front Rock Guard (T.T.)
- 25.000 BTU Furnace (35,000 BTU on King Slide Models)
- The FIRST UDC (Universal Docking Center) in a Lightweight, Mid-Pro 5th Wheel! (5th only)
- 6 DSI Gas/Electric Water Heater (T.T.)
- Fresh Water 36 Gal (T.T.) 47 Gal (5th)
- Gray/Black 37 Gal (T.T.) 40 Gal (5th)
- Electric Slide Outs
- Black Tank Flush System
- Texas Style Storage Doors
- XLT KITCHEN PACKAGE:
- Upgraded Oil Rubbed Bronze Hardware
- Upgraded Decorative Glass Inserts
- Removable Dinette Table (inside/outside) (most models)
- Large Viewing Window in Kitchen (T.T.)
- Full Extension Ball Bearing **Drawer Guides**
- Deep Pantry with Removable Shelves (most models)

OPTIONS

- RVO Grill (T.T.)
- Aluminum Wheels (T.T.)
- Power Stability Jacks (T.T.)
- 78" Pillow-Top Matress (T.T.)
- Glazes Chestnut Maple (T.T.)
- Free Standing Dinette (King Slides)
- 15K A/C (T.T. & 5th)
- TovLok (T.T. & 5th)
- 32" LCD TV (5th)
- Power Awning (5th)

* Lightweight Strength Package:

- Laminated Crowned Roof System
- Block Foam Brick Insulation
- Aluminum Construction (front, back and side walls, floor, roof)
- Enclosed and Heated Underbelly
- Radius Double Entry Step
- Tinted Safety Glass Windows
- 2"Thick (R-7) Sidewall Construction
- 4 Stabilizer Jacks with Sand Pads (T.T.)
- WIDE-TRAX Axle Placement (T.T.)
- HD Leaf Spring Suspension
- Dual 20 lb. LP Tanks (T.T.) Dual 30 lb. LP Tanks (5th)




Optional electric stability jacks with switches inside the storage compartment





on-porous surf

fifth wheels in terms of interior eye appeal and features!



Med To Control of the Control of the

NORTH TRAIL's sleek, aerodynamic front cap translates into increased fuel efficiency for our owners which adds to the tremendous value of this coach.

Surrounded by beautiful Amish-crafted hardwood cabinetry including large overheads, a pantry and entertainment center built for today's popular flat screen TVs, the roomy dinette in this NORTH TRAIL fifth wheel.



The NORTH TRAIL's large neo-angle shower and nice sized lav base and mirrored medicine cabinet rival those found in much larger coaches - costing thousands more!

> Competitors Smaller 70" Beds Leave Your Feet Hanging Over the Edge!!

Midden Hinges

You'll appreciate the interior spaciousness found in the bedroom and bath area of the NORTH TRAIL fifth wheel - smartly designed with deep wardrobes, a built-in shelf in the headboard area with electrical outlets and individual lights.



Talk about Strength! The NORTH TRAIL's Laminated Roof is not only strong enough to walk on, it's strong enough for you and your friends to watch the race from!



NORTH TRAIL 5th
Wheels feature
Heartland's famous
Universal Docking
Center (UDC)
where many of the
unit's hook-ups
are concealed in
one easy to access
compartment!



The CROWNED LAMINATED ROOF is unique in the ultra lightweight towable marketplace - promoting snow, water and debris run-off!

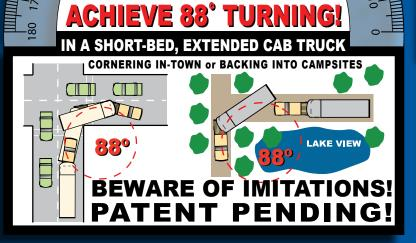


Our owners enjoy the benefit and flexibility provided by our Inside/ Outside Free Standing Dinette Table. Take it outside when you want to Grill while listening to your favorite music through our stereo Exterior Speakers!



NORTH TRAIL'S TRULY AERODYNAMIC Front Fiberglass Cap design offers MAXIMUM Fuel Efficiency, while the Upgraded LED Lights Provide Long-Term Durability and Safety as they are Brighter and Easier to See!

You'll be impressed with the NORTH TRAIL 5th wheel's enormous pass-through exterior storage compartment - with room for all your travel storage needs!





FIFTH WHEELS.

DOTTO TENTENDE





GVWR: 11,295 lb. Dry: 6,610 lb. Hitch: 1,135 lb. Length: 26'-4" Height: 11'-10"



GVWR: 11,430 lb. Dry: 6,792 lb. Hitch: 1,270 lb. Length: 28'-5" Height: 11'-10"



GVWR: 11,580 lb. Dry: 7,180 lb. Hitch: 1,420 lb. Length: 30'-5" Height: 11'-10"



GVWR: 11,580 lb. Dry: 7,120 lb. Hitch: 1,420 lb. Length: 30'-5" Height: 11'-10"



GVWR: 11,360 lb. Dry: 7,120 lb. Hitch: 1,200 lb. Length: 30'-5" Height: 11'-10"



Heartland Recreational Vehicles 1001 All-Pro Drive • Elkhart, IN 46514 • 574-262-5992

Community. Convenience. Close-to-home.

Where you purchase your recreational vehicle is ultimately your decision but Heartland urges you to consider buying at your local dealer. Dealers are part of your community, providing jobs and contributing to your local economy. These dealers are under obligation to provide warranty service for products they sell, but are not legally required to service products purchased from other dealers. At some point, you may need to return to the dealer you buy from - why not stay close to home? After all, home is where your Heartland is!

BENEFITS OF PURCHASING YOUR RV LOCALLY:

- You enjoy valuable relationship building with Dealer Representatives, close to your home, who will explain the features and benefits of the product.
- You receive a full product orientation prior to delivery, which includes handson directions for many of the coach's systems and functions. You are also introduced to the Dealership's Service/Parts/Warranty personnel who are at the ready to help you with any issues you may encounter, now and in the future.
- You enjoy customer PRIORITY. Dealerships generally service their purchasing customers first - others may experience long delays and miss opportunities to use their RV. What is it worth for you to have a dealership's full attention and motivation to satisfy you when you need service – in a timely manner?
- · Valuable TAX dollars and jobs stay in YOUR community which pays for your roads, schools, police and fire departments.

DON'T UNDERESTIMATE CUSTOMER SERVICE AND PERSONAL CARE!

For Canadian Residents: If you purchase an RV out-of-country, there are additional fees, taxes and inspections that must be met before bringing your product home. Your local Canadian dealers are experts in these provisions.

Your Authorized Heartland Dealer:



Experience:

Product Walk-Through Videos Side By Side Comparisons Feature Videos • Photo Galleries

Virtual 360° Tours **Detailed Floor Plans Customer Service** Service Locator Owners Club • More at our Informative Web Site



BY HEARTLAND

Call Direct, **Fast Results!** 800# LABEL **IN EVERY HEARTLAND**

We provide a convenient sticker in each coach listing the warranty phone numbers of our most common vendor partners so that if you choose to, you may work directly with them to more quickly resolve issues or obtain replacement items.



Over 40 men and women located in a dedicated facility servicing our customers every day. With a dealer network of over 400 locations across the U.S. and Canada, you're never far from an authorized Heartland dealer.

Product information is as accurate as possible as of the date of publication of this brochure. Due to Heartlands commitment to continuous product improvement - floorplans, materials, components, features, specifications, options, etc. are subject to change without notice or obligation to Heartland Recreational Vehicles. Product information and specifications apply to coaches beginning with serial number

Tow Vehicle Caution: Owners of Heartland recreational vehicles are solely responsible for the selection and proper use of tow vehicles. All customers should consult with a motor vehicle manufacturer or their dealer concerning the purchase and use of suitable tow vehicles for Heartland products. Heartland disclaims any liability or damages suffered as a result of the selection, operation, use or misuse of a tow vehicle. Heartland's limited warranty does not cover damage to the recreational vehicle or the tow vehicle as a result of the selection of the tow vehicle.

See your nearest Heartland dealer to review a current model. 30,000 Litho 1/10