



AFFORDABLE LUXURY

The all-new SUNDANCE by Heartland Recreational Vehicles is without doubt the most value-packed mid-profile fifth wheel on the market today. With exciting new features such as solid surface counter tops, oil-rubbed bronze hardware, elegant highbacked dinette chairs, air-mattress hide-a-bed sofas, solid hardwood cabinetry with steel ballbearing drawer guides and optional Euro recliners - SUNDANCE simply offers more for the money! Choose from a variety of multiple slide-out floorplans, including six different triple-slides offering the ultimate in interior spaciousness. Another great SUNDANCE feature is the location of our main air conditioning unit. By placing the A/C at the rear of the unit, not only does it lower the overall height of the coach, but tests show that the energy and cooling efficiency of the unit is increased up to 20% by only having to blow air a single direction (forward) versus two ways.

STANDARD


Model 3300 RLB



Model 3200 RE

You'll appreciate the open, spacious floorplan designs in each of the SUNDANCE fifth wheels - accentuated by large electric slide-out rooms, elegant ceiling fans and warm hardwood cabinetry with solid-surface

counter tops, elegant slide fascia designs, hard sided window valances, day/night shades and loads of base cabinet and overhead storage.



HARDWOOD CABINET DOORS & DRAWERS

Be sure to check when shopping whether other brands have the typical, thin hardwood veneers over chipboard - or real Amish-crafted hardwood doors like SUNDANCE.

beauflor





SUNDANCE

3300 RLB **REAR LOFT - PERFECT FOR FAMILIES**

RESOURCEFUL USE OF LIVING SPACE SUNDANCE offers a unique loft design. Perfect for families, couples, or anyone interested in accommodating extra guests. Imaginative use of floorspace, including an UPSTAIRS!!! SUNDANCE is the answer to easy, fun living. Just up the stairs you find more sleeping area

or extra storage space, you decide.



ILLUMINATED STAIRCASE

SUNDANCE offers an illuminated staircase for SAFE and Easy access to the loft for children and adults alike.





Yet another SUNDANCE smart design - the air-mattress hide-a-bed sofa offers the ultimate in comfort, as well as a deep drawer that is perfect for storing throw blankets and other items.





LUXURIOUS DECORS

Choose from four elegant decors featuring durable fabrics on the furnishings and window coverings.



CEDAR



МОСНА



SAHARA




SADDLE

SUNDANCE

MORE STORAGE!

You'll love the way SUNDANCE maximizes storage opportunities by smart engineering and utilizing each and every square inch of the coach to provide our customers with more room for their belongings!









Yet another SUNDANCE smart design - the airmattress hide-a-bed sofa offers the ultimate in comfort, as well as a deep drawer that is perfect for storing throw blankets and other items.



UNIVERSAL DOCKING CENTER

The FIRST of its kind in a mid-profile fifth wheel! The SUNDANCE UDC offers all of the unit systems hook-ups, including tank pull handles, in a single, concealed exterior compartment! Normally reserved for coaches costing tens of thousands more - SUNDANCE brings this feature to a price point where customers will really appreciate its everyday value. Because the underbelly of the SUNDANCE is enclosed and heated and insulated, the gate valves are protected against the elements.

SUPERIOR CONSTRUCTION AND DESIGN TRANSLATE INTO A SUPERIOR VALUE!

Perfect for Short-Bed, Extended-Cab Trucks **No Slider Hitch Necessary**



BEWARE OF IMITATIONS! PATENT PENDING

STUNNING FRONT CAP DESIGN

The fiberglass front cap for the SUNDANCE is all new with sleek radiuses and design lines flowing through it. The Patent Pending turning radius design is perfect for short-bed, extended-cab trucks!

ND ADI

Urface Coun



Just an 1/8" thick foam cup protects your hand from scalding imagine what nearly 2" of block foam does for your Laminated

Preparation

Porous Su

ZEROPTESTEDA

Construction has been subjected to rigid testing in the famous DOMETIC™ extreme temperature testing chamber where it passed with flying colors! The chamber is set to 0° to test the unit's heating efficiency, 100° to test it's cooling efficiency. With our thick 2" laminated walls enclosed and heated underbelly; and insulated floor - the interior of the Heartland coach remained warm and comfy during the sub-freezing test and nice and cool during the heat test!



TRUE SOLID-SURFACE.

SUNDANCE's HANEX™ TRUE **RESIDENTIAL SOLID SURFACE Counter** Tops increase the

usability, beauty and value

of our coaches. The advanced blend of natural materials and pure, acrylic polymer is formed over a strong plywood base, providing design versatility and long-term performance to our customers. Hanex[™] is one of the toughest counter tops in the world that is both durable and RENEWABLE.

RENEWABLE means it is the same consistency through and through and if scratched or chipped, can be easily repaired so that it looks like new!

The competition on the other hand... offers only a thin layer of FIBERglass, adhered to lesser quality particle board material that disintegrates when it gets wet. The FIBERS of these counter tops tend to stick out of the bottom edges and are painful to the touch.

vs. THIN FIBERGLASS.




SUNDANCE



MORE GREAT FEATURES...

SUNDANCE customers can enjoy listening to their favorite CD or radio station outside the coach through the **EXTERIOR SPEAKERS.** True fifth wheel enthusiasts love the standard 16" aluminum rims and radial tires - providing better towing. The standard HITCH COVER provides not only a great look - but improved aerodynamics.







AND ADV For FOOD **Preparation** n-porous sur

Stainless steel double sink mounted in true solid surface countertops with matching solid surface sink covers. Sundance's solid surface countertops are Certified for food preparation making food preparation safer for your family.



Built-In Black Tank Flush System No more dragging hoses inside and using messy toilet wands. Our built in black tank flush system offers spray heads INSIDE the black tank acting like a power washer to assist in making sure the tank is properly and completely emptied when dumping!






OPTIONAL 50-AMP SERVICE FOR DUAL A/Cs

This detachable, 50-Amp electrical power cord is rarely available on a coach in this price point. More and more

campers are staying for longer periods of time and the SUNDANCE offers both the spaciousness and amenities for even the most discriminating buyers. The diamond-plated steel bumper provides a great place for bike racks while protecting the coach when maneuvering.



STANDARD FEATURES EXTERIOR

- Universal Docking Center Hook-Ups Concealed in One Easy-to-Access Compartment
- E-Z Lube Hubs
- Rain Gutters w/Downspouts
- Unbeatable Pass-Through Storage
- Chrome Rear Ladder
- Diamond-Plated Accent Bumper
- Front Jacks w/Quick Release Pins
- Flush Floor Electric Slides
- Electric Outlet for Awning Lights
- Exterior Stereo Speakers
- Cable TV Jack Doorside
- 1-Piece ABS Underbelly
- FLEXFOIL Insulation in Underbelly
- FLEXFOIL Insulation on Bath/Bed Deck
- 1-Piece Rubber Roofing Material
- Amber Porch Light
- Sewer Hose Storage in Bumper
- Large Assist Entry Handle
- Dual 30 lb. LP Tanks
- Exterior Propane Quick Connect
- 10" I-Beam Frame Fifth Wheels
- 8" I-Beam Frame Travel Trailers
- Radius Entry Step w/ Light & Switch
- 30" Radius Entry Door w/Dead Bolt at Main Entry
- Water Heater Bypass
- 30 Amp Electrical Service
- Security Light
- Forced Air Heated & Enclosed Holding Tanks and Valves
- Aerodynamic Fiberglass Front Cap with LED marker lighting
- High-End Graphics Package
- Patio Awning
- Triple Entry Step
- Break Away Switch
- Electric Powered Front Jacks (5W)
- Overall Height Under 12' (most models)
- Hitch Cover (5th Wheel only)
- Spare Tire
- Outside Shower
- 15" Aluminum Wheels w/5,200# axles (TT only)
- 16" Aluminum Wheels w/6,000# axles (5ths only)

STANDARD FEATURES PREMIER KITCHEN

- Larger Overhead Cabinets
- Large Stainless Steel Kitchen Sink
- Full Extension Ball-Bearing Drawer Guides
- Spice Rack in Cabinet Base
- Trash Can Space in Cabinet (some models)
- Hi-Rise Kitchen Faucet w/Sprayer
- Beauflor Residential Quality Linoleum
- Power Range Hood w/Light
- Oven with igniter
- 8 Cu. Ft. Refrigerator

BATH

- Neo-Angle Shower
- Medicine Cab. w/Mirror & Lights
- Porcelain Toilet

BEDROOM

- Laundry chute
- Deluxe Innerspring Mattress
- Lift-Up, Finished Bed Storage
- Shoe Rack in Closet Bedroom Slide Models
- LCD TV Shelf in Bedroom
- Second A/C Prep
- Cherry Headboard
- Bedside Shelf

LIVING AREA

- Multiple Electrical Outlets in Living Area
- Enclosed Control Panel at Entry
- 10 gal. W/H Gas/Electric DSI (16.2 gallon / hour quick recovery)
- Residential Style Light Switches
- High-End Residential Rockers
- High-End Window Valances
- Plush Carpet with Padding
- Jackknife Sofa
- Two Rocker Chairs (most models)
- Coat Closet (most models)
- Flush Floor Slide-Outs
- Smoke Detector
- Carbon Monoxide Detector
- Slide Windows in Both Ends of Slide Outs
 Adjustable A/C Vents for Improved Air Flow
- · Air Mattress Sofa-Bed w/Drawer
- Ceiling Fan

POPULAR FEATURES:

- PATENTED Turning Radius
- achieve a 88° turn on a short bed truck!
- Black Tank Flush System
- 12V AM/FM CD/DVD & MP3 Player
- 60" x 80" Queen Bed
- Hidden Hinges
- Day/Night Shades Living Area
- Snap Jack Pins for Landing Gear
- Universal Docking Center
- Porcelain Toilet
- 35,000 BTU Furnace
- Dark Tinted Safety Glass Windows
- Storage in the Dinette Chairs

OPTIONS:

- Solid Surface Countertops (Forced Option)
- Solid Surface Countertop extension (where avail)
- 50 Amp Service with 2nd AC Prep
- Electric Rear Jacks (N/A 3300 RLB, 3300 RCB)
- Fireplace (where available)
- High-Back, Padded Free Standing Dinette Chairs and Table with Storage in Both
- Leather Euro Recliners with Ottoman
- Equa-Flex (Forced Option)
- Electric Power Awning
- 15,000 BTU A/C
- Dual Pane Windows
- Retractable Toy Lock
- 32"TV OptionCherry Wood
- Pillow Top Memory Foam Mattress





FIFTH WHEELS

Note: Overall Length defined as tow point (Ball coupler for travel trailers / King pin for 5th wheel trailers) to rear bumper. It does not include the rear ladder. Add 9" w/ Extended Pin Box



Dry: 9,020 lb. Hitch: 1,930 lb.

Fresh: 57 gal. Gray: 80 gal. Black: 40 gal.





GVWR: 13,970 lb. Dry: 9,025 lb. Hitch: 1,970 lb.

Length: 32'-10" Height: 12'-0"

Fresh: 57 gal. Gray: 80 gal. Black: 40 gal.





GVWR: 13,970 lb. Dry: 9,700 lb. Hitch: 1,970 lb.

Length: 32'-10" Height: 12'-0"

Fresh: 57 gal. Gray: 80 gal. Black: 40 gal.



GVWR: 13,840 lb. Dry: 10,185 lb. Hitch: 1,840 lb.

Length: 34'-9" Height: 12'-0"

Fresh: 57 gal. Gray: 80 gal. Black: 40 gal.



GVWR: 13,965 lb. Dry: 10,759 lb. Hitch: 1,965 lb.

Length: 35'-9" Height: 12'-4"

Fresh: 57 gal. Gray: 80 gal. Black: 40 gal.



GVWR: 14,229 lb. Dry: 9,240 lb. Hitch: 2,229 lb.

Length: 36'-10" Height: 12'-4"

Fresh: 57 gal. Gray: 80 gal. Black: 40 gal.



GVWR: 13,900 lb. Dry: 9,850 lb. Hitch: 1,910 lb. Length: 35′-9″ Height: 12′-7″ Fresh: 57 gal. Gray: 80 gal. Black: 40 gal.



TRAVEL TRAILERS



GVWR: 11,345 lb. Dry: 8,490 lb. Hitch: 1,185 lb. Length: 35'-6" Height: 11'-5" Fresh: 57 gal. Gray: 40 gal. Black: 40 gal.



GVWR: TBD Dry: TBD Hitch: TBD Length: 35'-6" Height: 11'-5" Fresh: 57 gal. Gray: 40 gal. Black: 40 gal.



GVWR: 11,320 lb. Dry: 8,257 lb. Hitch: 1,160 lb. Length: 34'-9" Height: 11'-5" Fresh: 57 gal. Gray: 80 gal. Black: 40 gal.



GVWR: TBD Dry: TBD Hitch: TBD Length: 34'-6" Height: 11'-5" Fresh: 57 gal. Gray: 40 gal. Black: 40 gal. **SD 3200RL**



Heartland Recreational Vehicles 1001 All-Pro Drive • Elkhart, IN 46514 • 574-262-5992

Community. Convenience. Close-to-home.

Where you purchase your recreational vehicle is ultimately your decision but Heartland urges you to consider buying at your local dealer. Dealers are part of your community, providing jobs and contributing to your local economy. These dealers are under obligation to provide warranty service for products they sell, but are not legally required to service products purchased from other dealers. At some point, you may need to return to the dealer you buy from - why not stay close to home? After all, home is where your Heartland is!

BENEFITS OF PURCHASING YOUR RV LOCALLY:

- You enjoy valuable relationship building with Dealer Representatives, close to your home, who will explain the features and benefits of the product.
- You receive a full product orientation prior to delivery, which includes handson directions for many of the coach's systems and functions. You are also introduced to the Dealership's Service/Parts/Warranty personnel who are at the ready to help you with any issues you may encounter, now and in the future.
- You enjoy customer PRIORITY. Dealerships generally service their purchasing customers first - others may experience long delays and miss opportunities to use their RV. What is it worth for you to have a dealership's full attention and motivation to satisfy you when you need service – in a timely manner?
- · Valuable TAX dollars and jobs stay in YOUR community which pays for your roads, schools, police and fire departments.

DON'T UNDERESTIMATE CUSTOMER SERVICE AND PERSONAL CARE!

For Canadian Residents: If you purchase an RV out-of-country, there are additional fees, taxes and inspections that must be met before bringing your product home. Your local Canadian dealers are experts in these provisions.

Your Authorized Heartland Dealer:



Experience:

Product Walk-Through Videos Side By Side Comparisons Feature Videos • Photo Galleries

Virtual 360° Tours **Detailed Floor Plans News** • Testimonials **Customer Service** Service Locator Owners Club • More at our Informative Web Site





Call Direct, **Fast Results!** 800# LABEL **IN EVERY HEARTLAND**

We provide a convenient sticker in each coach listing the warranty phone numbers of our most common vendor partners so that if you choose to, you may work directly with them to more quickly resolve issues or obtain replacement items.



Over 40 men and women located in a dedicated facility servicing our customers every day. With a dealer network of over 400 locations across the Ú.S. and Canada, you're never far from an authorized Heartland dealer.

Product information is as accurate as possible as of the date of publication of this brochure. Due to Heartlands commitment to continuous product improvement - floorplans, materials, components, features, specifications, options, etc. are subject to change without notice or obligation to Heartland Recreational Vehicles. Product information and specifications apply to coaches beginning with serial number 212116

Tow Vehicle Caution: Owners of Heartland recreational vehicles are solely responsible for the selection and proper use of tow vehicles. All customers should consult with a motor vehicle manufacturer or their dealer concerning the purchase and use of suitable tow vehicles for Heartland products. Heartland disclaims any liability or damages suffered as a result of the selection, operation, use or misuse of a tow vehicle. Heartland's limited warranty does not cover damage to the recreational vehicle or the tow vehicle as a result of the selection of the tow vehicle.

See your nearest Heartland dealer to review a current model. 25,000 LITHO 1/10