

Genuine Livability, Unmatched Quality.

and and



and the second

SEVEN FOOT CEILINGS You'll enjoy the open, spacious feeling that you get in each NORTH COUNTRY travel trailer made possible by the full seven foot ceiling height that makes you feel like your at home! Taller ceilings mean six foot head clearance in the sliderooms on all slide out models.



FREE-STANDING DINETTE TABLE The free-standing dinette table offers maximum flexibility. You can even take the table outside for lunch to enjoy outdoors. *CREATIVE, FUNCTIONAL FLOORPLAN DESIGNS* The all-new NORTH COUNTRY features exciting new interior concepts offering loads of rich cabinets, plush interior furnishings, abundant counter top space, and several windows that provide a great view of your surroundings and living room design that are perfect for entertaining guests or relaxing while on vacation.



AND ADI

ARTLAND ADVANA BARTLAND ADVANA BARTLAND ADVA BARTING B

STEEL BALL BEARING DRAWER GUIDES Smart designs - NORTH COUNTRY leads the way with convenient and helpful concepts like full-extension steel ball bearing drawer guides. The extra strong drawer guides allow us to offer larger drawers which extend past the cabinet face for maximum usage.



BONUS STORAGE Everywhere there is useful storage we have made it accessible with a door or open face. AND ADVA

Cleanup Mitchen Harmony

> **RESIDENTIAL 50/50 SINK** No more little travel trailer sink, a real sink for a real kitchen

NORTH COUNTRY DETERTION

HARDWOOD CABINET DOORS Be sure to check when shopping whether other brands have the typical, thin hardwood veneers over chipboard - or real Amishcrafted hardwood doors like NORTH COUNTRY.







ROOMY BEDROOMS Large beds and room to get around them make North Country bedrooms comfortable and very livable.

LUXURIOUS DECORS

Choose from three elegant decors featuring durable fabrics on the furnishings and window coverings.





MINERAL

MULBERRY

ND AD

HARD

МОСНА

ENTERTAINMENT SYSTEM

Entertain family and friends with our full featured AM / FM, CD / DVD, MP3 Player with speaker selectors for inside and outside speakers.

K DE DE DE





18" overhead cabinet doors with taller cabinets and larger openings (as opposed to 15" or smaller) mean more valuable interior storage space for all of the camping necessities.



Living Area Side





Bedroom Side

ROTATING TV CABINET Easy to operate and is a finished cabinet that blocks the view through to the bedroom providing privacy

and a very finished look.

Every North Country floorplan has a designated compartment for a useful size trash can.

AND ADVA

en Trash Recen

Unlike our competitors whose roof rafters are simply stapled, North Country's roof rafters are screwed securely to the sidewalls, meaning no worries about the structural integrity and solidity of North Country's roof system!



Our construction methods using screws and additional hurricane style strapping creates a unibody out of the floor, sidewalls and roof. This insures a tight fitting, long lasting, strong structure for years of use and enjoyment.


STANDARD 30 LB. LP TANKS W COVER





Preserving our environment is very important to HEARTLAND. We strive to reduce, reuse and recycle in every facet of the corporation. We are reducing paper waste with new electronic processing, our vendor partners reuse packaging and crating for many components and we recycle all aluminum scrap, wood cutoffs, skids, wire, cardboard and plastic containers.

Heartland is doing our part to preserve the environment so you and your children's children can enjoy RVing in all that our precious environment has to offer.



NORTH COUNTRY DE MERATLAND


and and a start of the start of

Nonmetallic ducts eliminate condensation buildup in the attic that can cause water damage.



DUAL DUCTED AC

Comfort is key. NORTH COUNTRY'S dual ducted AC distributes the cool air evenly throughout the travel trailer rather than cooling one spot and relying on fans to spread it around.



QUALITY BAGGAGE DOORS:

 Painted aluminum door frame - won't chalk or oxidize and looks great.
 Enhanced color band to match body metal.
 Clean installation with no oozing putty.





RELIABILITY:

- 1. Automotive rubber bulb seal prevents leaks and lasts for years of use.
 - 2. Clean one piece deep flange finishes the baggage door opening, no cheap gimp or exposed painted wood.
 - 3. Hidden, side mounted screws provide extra strength and clean appearance.

RADIUS ENTRY DOOR & OVERSIZED GRAB HANDLE: Safety first, the oversized grab handle assists young and old alike for safe entry and exit of your coach. This radius entry door provides added durability and longevity protecting your investment.



Porcelain Stool-Foot Flush Easy maintenance durable finish for years of reliable service and great looks*

OPTIONAL

Aerodynamic Front Profile: Decreased wind resistance while traveling, helping to maximize every precious gallon of gas. Enjoy better handling and great looks brought to you by our sleek front profile. Radius diamond plate debris guard transitions to a tapered, radius metal skirt.





RADIUS ENTRY STEPS: These steps provide a safe entry into the North Country.The radius front edge eliminates the sharp corners and gives you more step for added safety.



NORTH COUNTRY EVERTLACE







NC 28SRL











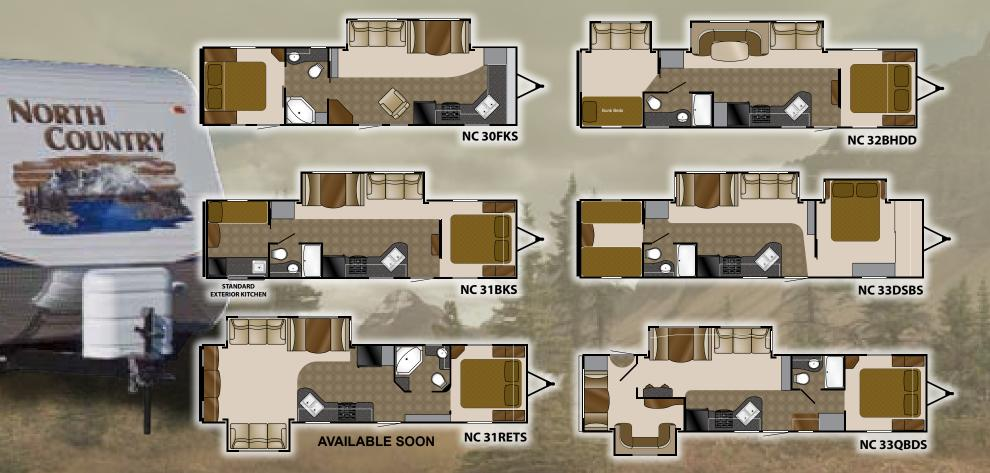




NC 27BHS

NC 26SRL





MODEL	20 FS	22 FB	24 RKS	26 BH	26 RBS	26 RLS	26 SRL	27 BHS	28 SRL	29 RLS	29 RKS	30 BHS	30 FKS	31 BKS	32 BHDD	33 DSBS	33 QBDS
Dry Weight	4,586	4,676	6,496	5,016	6,621	TBD	6,756	6,716	7,310	7,632	7,534	7,196	8,015	TBD	8,766	8,692	8,741
Hitch Weight	604	460	507	640	761	TBD	630	751	918	972	748	780	1,318	TBD	1,070	1,292	976
Length	24' - 7″	26'-8″	29'-0"	29' - 8″	29'- 10″	30'-3″	29' - 6″	30′ - 7″	33'-5"	35'-0"	34'-10"	34' - 6"	34' - 10″	34'-6"	37'-10″	37'- 10″	37' - 10″
Interior Height	7ft.	7ft.	7ft.	7ft.	7ft.	7ft.	7ft.										
Axles	2 x 3,500	2 x 3,500	2 x 5,200	2 x 3,500	2 x 5,200	2 x 5,200	2 x 5,200	2 x 5,200	2 x 5,200	2 x 5,200	2 x 5,200						
GVWR	6,900	6,900	10,400	6,900	10,400	10,400	10,400	10,400	10,400	10,400	10,400	10,400	10,400	10,400	10,400	10,400	10,400
Fresh Tank	37 gal.	37 gal.	50 gal.	37 gal.	50 gal.	50 gal.	50 gal.	50 gal.	50 gal.	50 gal.	50 gal.						
Gray Tank	37 gal.	2 x 37 gal.	37 gal.	2 x 37 gal.	37 gal.	37 gal.	37 gal.	37 gal.									
Black Tank	37 gal.	37 gal.	37 gal.	37 gal.	37 gal.	37 gal.	37 gal.										
Furnace BTUs	35,000	35,000	35,000	35,000	35,000	35,000	35,000	35,000	35,000	35,000	35,000	35,000	35,000	35,000	35,000	35,000	35,000
AC BTUs	13,500	13,500	13,500	13,500	13,500	13,500	13,500	13,500	13,500	13,500	13,500	13,500	13,500	13,500	13,500	13,500	13,500
LP Capacity	2 x 30 lb.	2 x 30 lb.	2 x 30 lb.	2 x 30 lb.	2 x 30 lb.	2 x 30 lb.	2 x 30 lb.										
Water Heater	6 gal.	6 gal.	6 gal.	6 gal.	6 gal.	6 gal.	6 gal.										

Note: Overall Length defined as tow point (Ball coupler for travel trailers / King pin for 5th wheel trailers) to rear bumper. It does not include the rear ladder. Add 9" w/ Extended Pin Box

Construction Features

- .024" Aluminum Exterior Skin
- R-7 Fiberglass Insulation Sidewall, Roof, and Floor
- 5/8" Main Floor Decking
- Roof Rafters
- Wood Tapered 4-1/2"Trusses
- 1/2" Dinette, Bed and Bunk Platforms
- Unique Aerodynamic Radius Front Profile
- Wall Studs on 16" Centers
- Electric-Powered Slide Rooms (all slide-out models)
- Prep for Rear Ladder
- Fully Walkable Roof w/ 3/8" Decking
- One-Piece, Seamless Rubber Roof
- 8' Exterior Width
- 84" (7ft.) Interior Ceiling Height
- 71" (6ft. 1in.) Slide-Room Ceiling Height
- 2" x 3" Longitudinal Floor Joists on 16"-18" Centers
- Cambered Structural Steel I-Beam Frame

Heat, Air ,Power and Water Equipment

Hook-Up for City Water

- Systems Monitor Panel
- 12V Demand Water Pump
- 13.5 Central A/C w/ Louvered Directional Ceiling Vents & Wall Thermostat.
- Fast-Blast A/C Grill
- 12V Electrical System w/ Deluxe 110V 45-Amp Power Converter
- 6 Gal. Gas/Electric DSI Hot Water Heater
- 30-Amp Power Cord
- 110V GFCI Protected Exterior Receptacle
- Auto-Ignition Furnace with Wall Thermostat (35k)
- In-Floor Ducted Heat
- ABS Holding Tanks
- Water System Winterization Kit
- Water Heater Bypass

Bathroom Equipment

- Black Tank Flush
- Shower Curtain with Curved Shower Track for Tubs
- ABS Tub / Shower Surround
- Glass Door for Neo-Angle Showers
- Bathroom Power Vent
- Bathroom Door Casing
- Porcelain Stool with Foot Flush
- Toilet Paper Holder

- Large Sink in Bathroom
- Medicine Cabinet w/Mirror
- Vinyl Flooring
- Flat Panel Bath Door

Standard Kitchen Equipment

- Microwave Oven with Carousel
- High-Rise Faucet
- Acrylic Residential-Style Sink (50/50)
- 3-Burner Cook Top
- w/ HO Front Burner and Piezo Igniter
- Range Hood w/Light and Exhaust Fan
- Extra Large Picture Window at Dinette
 Ball Bearing Drawer Guides
- Spice Rack, Built-In Under Kitchen Sink (select models)
- Large Oven
- Arched Raised Panel Kitchen Overhead Cabinet Doors
- Trash-Can Cabinet in Kitchen
- Double Door Refer
- Paneled Refer Front

Standard Bedroom Equipment

- Bedroom Roof Vent
- Full Length Shirt Wardrobe in Bedroom
- Innerspring Mattress (select models)
- Foam Mattress for Bunk Beds
- Bedspread
- Carpet w/ Padding (select models)
- TV Shelf w/ Hook-Up
- Built in Headboard Storage
- Under-Bed Storage w/ Gas Struts

Standard Exterior Equipment

- Heated and Enclosed Underbelly
- Extra Large Folding Grab Handle
- Pull Out Bumper Extension / Bike Rack
- Diamond Plate Lower Front
- 15" Radial Tires w/ White Steel Rims (slide models only)
- Chrome Hub-Caps
- Front Hitch Light
- 2 Outside Speakers on Door Side • Deluxe Patio Awning
- ABS Propane Gas Bottle Cover
- Bumper w/Drain Hose Carrier, End Caps
- Lighted Pass-Thru Exterior Storage
- Thick, Insulated, Radius-Cornered Baggage
- Doors
- Straight Axles w/ Electric Brakes

- E-Z Lube Axles
- Painted Lower-Bodyside Metal
- Radius Painted Lower-Bodyside Skirt Metal & Matching Door Stripping

and the second second

Standard Safety Equipment

Dual Hitch Safety Chains

Multiple Earess Windows

Carbon Monoxide Alarm

• Tinted Safety Glass Windows

Dead-Bolt Lock on Entrance Door

Propane Alarm

Smoke Alarm

OPTIONS:

EXTERIOR OPTIONS

- Aluminum Rims

- Stabilizer Jacks

- Exterior Shower

- Electric Awning

INTERIOR UPGRADES

- Pillowtop Mattress

- Oak Refer Fronts

- Skylight in Shower

- Dual Pane Windows

- Range Cover

- Free Standing Dinette

ONLY)

- Rear Ladder

- Spare Tire and Carrier

- Toy Lock (N/A 24RKS, 26SRL, 28SRL, 29RLS)

- Pac-n-Play Door (20, 26BH, 27BHS, 30 BHS,

- Hide-a-bed Sofa w/Air Mattress (N/A 24, 26SRL)

- Rear Dinette IPO Lower Bunk (30BHS, 33DSBS

33DSBS ONLY -- STD ON 32BHDD)

- DVD Entertainment System (12V)

- 19" LCD Flat Screen TV (12V)

- Night Shades in Living Room

(N/A 20FS, 22FB, 24RKS, 26BH)

HEATING & COOLING UPGRADES

- 15,000 A/C BTU IPO 13,500 A/C

- Patio Door (30FKS ONLY)

• Fire Extinguisher

Break-Away Switch

NORTH

In sec.

COUNTRY

- Amber Patio Light w/ Inside Switch
- Radius-Cornered Fiberglass Entrance Door w/ Screen Door
- Molded Rain Guttering w/ Drip Spouts
- Radius Retractable Entrance Step (Dbl: non-slide / Triple: slide)
- Black Framed Radius
- Tinted Safety Glass Windows
- LP Quick Connect

Standard Interior Equipment

- Sliding Pocket-Style Doors (select models)
- Pocket Screwed Cabinets

w/ 2 Doors on the Ends

in Non-Slide Models

in Super-Slide Models

AM/FM/CD w/2 Speakers

Dinette Table

Convertible Sofa

• Extra Large 40"x76" Dinettes

• Extra Large 45"x76" Dinettes

Multi-Purpose Inside/Outside

Double Light Over Sofa and Dinette

• Full Width (72") Sofas (select models)

Cable TV Hook-Up w/ RG6 Coax Cabling

• Swivel rocker(s) (1 or 2 on select models)

Crank-Up TV Antenna w/ Signal Booster

• Carpet w/ Padding (select models)

• O.H.C. Above Sofas in Sofa-Slides

Roof Mounted Antenna for Radio

Fabric Covered Box Valances

• Fresh Water 37 gal - Non Slides

• Fresh Water 50 gal - Slide Models

37 gal

with Lambreguin Legs

Mini-Blinds thru-out

Wallpaper Border

Black water 37 gal

2 x 30 lb LP Gas Bottles

w/ Auto Changeover

Capacity

• Grev

- Wrapped Slide Fascia
- OH Cabinet Over Sofa in Super-Slides
 Solid Wood Drawer Fronts

Radius Dinette Booth Backs (top)

XLT EXTENDED STAY MODELS





NC 38DBDS XLT

XLT Extended-Stay Standard Highlights

- 10 Gallon DSI Gas/Electric Water Heater
- 60x76 Sliding Patio Door
- Detachable Hitch
- 50 Amp Electrical Service w/ 65 Amp Converter
- Free Standing Dinette w/ 4 Chairs
- Vertical Blind for Patio Door
- Washer/Dryer Prep
- Residential 110V Refer
- Residential Free-Standing Range

MODEL	36 FLDS	38 DBDS	40 DBTS		
Length	39' - 9"	40' - 10"	42' - 9″		
Interior Height	7ft.	7ft.	7ft.		
Axles	2 x 6,000	2 x 6,000	2 x 6,000		
Fresh Tank	50 gal.	50 gal.	50 gal.		
Gray Tank	2 x 37 gal.	2 x 37 gal.	2 x 37 gal.		
Black Tank	37 gal.	37 gal.	2 x 37 gal.		
Furnace BTUs	40,000	40,000	40,000		
AC BTUs	13,500	13,500	13,500		
LP Capacity	2 x 30 lb.	2 x 30 lb.	2 x 30 lb.		
Water Heater	10 gal.	10 gal.	10 gal.		

Opt. A

Opt. B

Note: Overall Length defined as tow point (Ball coupler for travel trailers / King pin for 5th wheel trailers) to rear bumper. It does not include the rear ladder. Add 9" w/ Extended Pin Box



Heartland Recreational Vehicles 1001 All-Pro Drive • Elkhart, IN 46514 • 574-262-5992

Community. Convenience. Close-to-home.

Where you purchase your recreational vehicle is ultimately your decision but Heartland urges you to consider buying at your local dealer. Dealers are part of your community, providing jobs and contributing to your local economy. These dealers are under obligation to provide warranty service for products they sell, but are not legally required to service products purchased from other dealers. At some point, you may need to return to the dealer you buy from - why not stay close to home? After all, home is where your Heartland is!

BENEFITS OF PURCHASING YOUR RV LOCALLY:

- You enjoy valuable relationship building with Dealer Representatives, close to your home, who will explain the features and benefits of the product.
- You receive a full product orientation prior to delivery, which includes handson directions for many of the coach's systems and functions. You are also introduced to the Dealership's Service/Parts/Warranty personnel who are at the ready to help you with any issues you may encounter, now and in the future.
- You enjoy customer PRIORITY. Dealerships generally service their purchasing customers first others may experience long delays and miss opportunities to use their RV. What is it worth for you to have a dealership's full attention and motivation to satisfy you when you need service in a timely manner?
- Valuable TAX dollars and jobs stay in YOUR community which pays for your roads, schools, police and fire departments.

DON'T UNDERESTIMATE CUSTOMER SERVICE AND PERSONAL CARE!

For Canadian Residents: If you purchase an RV out-of-country, there are additional fees, taxes and inspections that must be met before bringing your product home. Your local Canadian dealers are experts in these provisions.

Your Authorized Heartland Dealer:



Call Direct, Fast Results! 800# LABEL IN EVERY HEARTLAND

We provide a convenient sticker in each coach listing the warranty phone numbers of our most common vendor partners so that if you choose to, you may work directly with them to more quickly resolve issues or obtain replacement items.

www.HEARTLANDRVS.com

Experience:

Product Walk-Through Videos Side By Side Comparisons Feature Videos • Photo Galleries

Virtual 360° Tours Detailed Floor Plans News • Testimonials Customer Service Service Locator Owners Club • More at our Informative Web Site



NORTH COUNTRY

MST WRACK

HEARTLAND CUSTOMER SERVICE WE'VE GOT YOUR BACK!

Over 40 men and women located in a dedicated facility servicing our customers every day. With a dealer network of over 400 locations across the U.S. and Canada, you're never far from an authorized Heartland dealer.

Product information is as accurate as possible as of the date of publication of this brochure. Due to Heartlands commitment to continuous product improvement - floorplans, materials, components, features, specifications, options, etc. are subject to change without notice or obligation to Heartland Recreational Vehicles. Product information and specifications apply to coaches beginning with serial number 212477.

Tow Vehicle Caution: Owners of Heartland recreational vehicles are solely responsible for the selection and proper use of tow vehicles. All customers should consult with a motor vehicle manufacturer or their dealer concerning the purchase and use of suitable tow vehicles for Heartland products. Heartland disclaims any liability or damages suffered as a result of the selection, operation, use or misuse of a tow vehicle. Heartland's limited warranty does not cover damage to the recreational vehicle or the tow vehicle as a result of the selection of the tow vehicle.

See your nearest Heartland dealer to review a current model. 42,000 LITHO 1/10