# Let's hit the trail.










# Stake your claim.






319FBH / Autumn

The 2010 Homestead is your home away from home, no matter how far your travels may take you. Designed for relaxation, convenience and supreme value, the Homestead is a comfortable retreat for you and your loved ones. With a combination of high-quality construction techniques, amenities and finishing touches, you're certain to enjoy it for years to come.

294RL / Slate





## **DURABILITY**

Homestead is built for the long haul, with all-weather roofing, smooth Filon® exterior finish and welded tubular aluminum sidewall framework.



# **TOWABILITY**

New for 2010: the Homestead travel trailer, with many of the same amenities of home but much lighter and easier to tow.



# **SIMPLICITY**

With Homestead, you'll never pay for features and gadgets you'll never use. Our campers are built for camping. Nothing more, and nothing less.

# Stay awhile.

Homestead's expandable, comfortable and convenient floorplans make it easy to visit friends and family for a weekend, a week or an extended period of time. No matter how long you stay, you'll feel right at home, thanks to Homestead's expansive bedroom, spacious living areas, large bathroom and ample storage space. With modern appliances like a three-burner range, refrigerator and microwave, you'll never miss a home-cooked meal.







319FBH / Autumn

Homestead's contemporary bathroom features a large sink, glass shower door, medicine cabinet and skylight.

319FBH / Autumn

You'll feel right at home in Homestead's comfortable bedroom with an innerspring mattress, quilted bedspread and matching pillows.

294RL / Slate

There's plenty of room to prepare and enjoy a delicious meal in Homestead's kitchen area, with modern appliances and seating for the whole family.

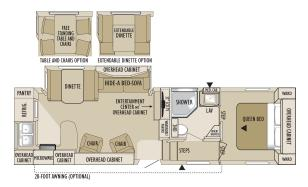
MICRO. = microwave OHC. = overhead cabinets REFRIG. = refrigerator WARD. = wardrobe



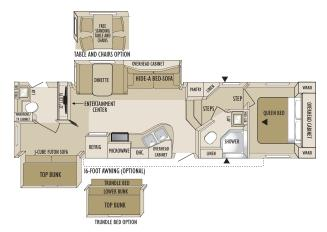
Travel Trailer 254RK



Travel Trailer 314RE



Fifth Wheel 295RKSA



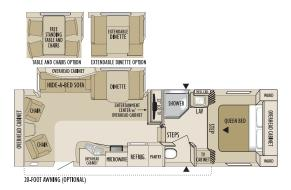
Fifth Wheel 308RBSA



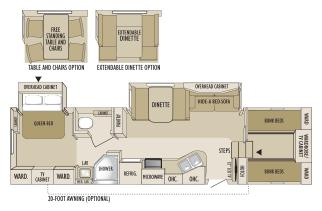
Travel Trailer 294RL



Fifth Wheel 256RKU



Fifth Wheel 295RL



Fifth Wheel 319FBH

# STANDARDS AND OPTIONS

Foil insulation in roofs and slideout floors

FRP smooth fiberglass sidewall exteriors

Fully-decked roof with 3/8" plywood

<b>*</b>	HOMESTEAD TRAVEL TRAILERS	•	HOMESTEAD TRAVEL TRAILERS	•	HOMESTEAD TRAVEL TRAILERS
	HOMESTEAD FIFTH WHEELS		HOMESTEAD FIFTH WHEELS		HOMESTEAD FIFTH WHEELS
STANDARD BATHROOM EQUIPMENT			Heated and enclosed fresh water tank and holding tanks	•	Overhead cabinets in slideout room above sofa
		<b>*</b> *	I-Class® cambered structural-steel I-beam frame	<b>*</b> *	Pleated night shades
<b>♦</b>	Bar and towel ring	•	Pin box, long	<b>*</b> *	Residential furniture, designed and made by Starcraft®
<b>*</b> *	Glass shower door (select models)	•	Platforms for dinette, bed and bunks, constructed	•	Rocker recliner(s) (select models)
<b>*</b> *	Marine toilet with foot flush		of 1/2" plywood	<b>*</b> *	Roof-mounted antenna for radio
<b>*</b> *	Medicine cabinet with mirror	<b>*</b> *	Poly Flex <sup>™</sup> one-piece covering for underbelly	•	Solid hardwood interior grab handle for main entrance door
<b>*</b> *	Residential 6-panel passage door	••	Seamless one-piece rubber roof	•	Swivel rocker(s) (select models)
•	Shower curtain with curved shower track (select models)	••	TuffShell™ vacuum-bonded laminated sidewall and floor	• •	Trackless carpeting with pad
	Skylight in tub/shower (select models)	• •	Welded tubular aluminum floor and sidewall frame work	•	Vinyl flooring
	Switches for all lights	• •	Weided tabalar araminiani noor and sidewan maine work	-	Wallpaper border
• •	Toilet paper holder	CTANDA	RD EXTERIOR EQUIPMENT	•	wanpaper border
•	Towel holder	JIANDA	ND EXTERIOR EQUIPMENT	CTANDAD	D HEAT DOWED AND WATER COMPMENT
				- STANDAK	D HEAT, POWER AND WATER EQUIPMENT
• •	Towel ring	•	2-5/16" hitch coupler	-	
•	Vinyl flooring	••	15" radial tires	<u> </u>	6-gal. gas/electric DSI auto-ignition water heater
		•	ABS fender skirt	••	12V demand water pump
TANDA	RD BEDROOM EQUIPMENT	•	Adjustable axle hangers	<b>*</b> *	12V electrical system with deluxe 120V 45-amp power
		•	Aerodynamic front profile		converter
•	312-coil innerspring mattress	<b>*</b> *	Amber patio lights with inside switch	••	30-amp power cord
•	Accordion door to bedroom (select models)	<b>*</b> *	Baggage doors, lockable, insulated and radius-cornered	<b>*</b> *	120V G.F.C.I. protected exterior receptacle
•	Coordinated, quilted bedspread	••	Big Easy" entrance step with 10" deep treads	••	A/C Chillgrille™
	Decorative headboard	•	Bike rack/cargo tray system	• •	ABS holding tanks
	Decorative reading lights	• •	Bumper with drain hose carrier and end caps	• • •	Auto-ignition furnace with wall thermostat
•	Hardwood decorative headboard with bookshelf (n/a 319FBH)	**	Chrome hub caps	- *	Battery box for two batteries
			Durable fender skirts	-	
	Innerspring mattress	•		_	Black holding tank sprayer
	Large pass-through storage	•	Electric-powered front jacks	<u> </u>	Double 30-lb. propane gas bottles, with auto regulator
•	Laundry hamper	<b>*</b> *	Exterior speakers, high-output marine-grade (2)		Gravity fill for water
•	Privacy curtains (select models)	<b>*</b> *	E-Z Lube® axles	••	Hookup for city water
•	Roof vent	<b>*</b> *	Foldable, exterior grab handle	<b>*</b> *	In-floor ducted heating
•	Shirt wardrobe	•	Front jacks with quick-release pins	•	Outside shower
•	TV cabinet (select models)	<b>*</b> *	Galvanized-steel wheel wells	•	Rotocast fresh water holding tanks
•	Under-bed storage, bed lifts easily on gas struts	<b>*</b> *	MOR/ryde® CRE 3000 axle equalizers	••	Systems monitor panel
		•	Outdoor media center	•	Water heater bypass system
TANDA	RD KITCHEN EQUIPMENT	••	Molded rain guttering with drip spouts	• •	Water system winterization kit
	no minima equi mem	• •	Painted bottom radius skirting	-	Water System Winter Zation Mit
•	3-burner range with 9,000-BTU SuperBurner™	•	Pass-through storage compartment	CTANDAD	D SAFETY EQUIPMENT
	and piezo igniter	••	Prep for outside grill	- SIANDAN	D SAFETT EQUIPMENT
			_ · ·	• •	B. I
• •	6-cu. ft. flush-mount refrigerator	••	Polished aluminum wheels	_	Breakaway switch
•	Brown Sugar raised-panel refrigerator front	•	Rear stabilizer jacks	•	Dual hitch safety chains
•	Color-coordinated countertops	••	Roof ladder	<b>*</b> *	Deadbolt lock on entrance door
<b>*</b>	Deep storage drawer under booth dinette seat	<b>*</b> *	Screened egress bunk windows	••	Egress window
•	Deep storage drawer under booth dinette seat, door	•	Security light, door side	<b>*</b> *	Fire extinguisher
	on other dinette seat	•	Spare tire with carrier	<b>*</b> *	Propane/carbon monoxide alarm
•	Drawer for silverware, divided for utensils	<b>*</b> *	White-framed radius fiberglass main entry door	<b>*</b> *	Smoke alarm
•	Dream Dinette™ mechanism, raises and lowers			<b>*</b> *	Tinted safety-glass windows
	dinette table top	STANDA	RD INTERIOR EQUIPMENT		
• •	Extra large picture window at dinette			OPTIONS	
	High-rise mixing faucet	•	22" LCD HDTV in living area	- 01 110113	
	Mini blind	*		-	Dodroom sarnet
<b>.</b>			26" LCD HDTV in living area (304RE)	-	Bedroom carpet
	Oversized 21" oven		32" LCD HDTV in living area	<b>*</b> •	Canadian standards
•	Range hood with light and exhaust fan	••	Ball bearing drawer guides 50-lb. capacity	<b>*</b> *	Customer Convenience Package
•	Sink cover/cutting board (1)		with full-drawer extension	••	Customer Convenience Package with 15,000-BTU A/C
•	Silver, residential-style, double-bowl kitchen sink	•	Brown Sugar raised-panel doors and drawers in kitchen	<b>*</b> *	Extendable dinette (select models)
<b>*</b>	Sponge holder under sink		and living area	<b>*</b> *	Free-standing table with 4 chairs (select models)
•	Wallpaper border	•	Brown Sugar raised-panel doors and drawers throughout	•	Hide-a-bed (n/a 254RK)
		••	Cable and satellite TV prepped	•	Linoleum in living area (n/a 319FBH)
ΤΑΝΠΔ	RD CONSTRUCTION FEATURES	••	Crank-up HDTV antenna with signal booster	• •	Outside grill
חשווייי		*	Decorative nickel lighting over sofa and dinette	- *	Reese® Revolution™ pin box
	/-1/2" arched truce roof rafters with D = inculation	**		- 🔻	
•	4-1/2" arched truss roof rafters with R-7 insulation		Fabric-covered box valances with lambrequin legs	<b>▼</b>	Rocker recliners (2) in lieu of swivel rockers (2) (294RL)
*	81" ceiling height	•	Hardwood message center (select models)	- ••	Satellite kit
•	Aerodynamic wrap-around front fiberglass cap	•	Hide-a-bed sofa		Spare tire with carrier and cover
•	Bead-foam insulation (R-7 sidewalls, R-9 floor)	•	J-Steel™ convertible sofa	•	Trundle bed in lieu of futon (308RBSA)
<b>*</b> *	Electric-powered slideout	<b>*</b> *	Linoleum floor in entryway	<b>*</b> *	Water purifier
			40 L L L L 41 L L	-	

Nickel cabinet hardware

Nickel cabinet hardware and decorative lighting

Overhead cabinets in slideout room

#### **CUSTOMER CONVENIENCE PACKAGE**

- 6-gal. gas/electric DSI auto-ignition water heater
- 13,500 or 15,000-BTU A/C with wall thermostat and louvered directional ceiling vents
- ABS gas bottle cover
- ABS tub surround
- Bathroom power vent

- •• Bi-fold range cover
- Carefree® Travel'r™ 12V electric patio awning **\*** \*
  - Double 30-lb. propane gas bottles with regulator
- Microwave oven with carousel
- Multi-Media Premium Sound System™ AM/FM/CD/DVD stereo with MP3 and iPod® input jack
- Outside shower
- Oversized oven

- Quilted bedspread
- Shirt wardrobes in bedroom
  - Sink cover/cutting board
- Skylight in tub/shower
- Stabilizer jacks (2 pairs)
- Water heater bypass system

### DÉCOR



AUTUMN



SLATE







WOOD OPTION

4 Wall panel



- 1 Sofa (two-tone) and accent fabric
  - 5 Drapery
- 2 Chair 6 Countertop
- 3 Bedspread 7 Flooring
- 8 Carpet

### **SPECIFICATIONS**

	Floorplan	Exterior Length	Exterior Height w/AC	Interior Height	Unloaded Vehicle Weight (lbs.)	Dry Hitch Weight (lbs.)	Gross Vehicle Weight Rating (lbs.)	Cargo Carrying Capacity (lbs.)	Fresh Water Capacity (gal.) (includes water heater)	Gray Waste Water Capacity (gal.)	Black Waste Water Capacity (gal.)
TRAVEL	254RK	28' 2"	133"	81"	5,755	705	7,500	1,745	36.5	65	32.5
TRAILER	294RL	31'3"	133"	81"	6,190	810	7,950	1,760	36.5	32.5	32.5
	314RE	33' 5"	132"	81"	TBD	TBD	7,950	TBD	36.5	65	32.5
FIFTH	256RKU	28' 11"	151"	77"	7,670	1,380	10,000	2,330	46	65	32.5
WHEEL	295RKSA	31' 11"	150"	72"	8,150	1,635	10,700	2,550	49	65	32.5
	295RL	30' 11"	150	77"	7,935	1,550	10,200	2,265	49	65	32.5
	308RBSA	34' 2"	153"	72"	9,095	1,595	11,400	2,305	46	65	65
	319FBH	34' 5"	151"	68"	8.785	1,750	11,200	2.415	46	65	32.5

Unloaded Vehicle Weight (UVW): Sometimes referred to as "Dry Weight," UVW means the typical weight of this trailer as built at the factory. The UVW, as used in product literature and other promotional materials, does not include cargo, fresh water, propane, options or dealer-installed accessories.

Gross Vehicle Weight Rating (GVWR): GVWR means the maximum permissible weight of the trailer, including the UVW plus passengers, personal items, all cargo, fluids, options, and dealer-installed accessories. The GVWR is equal to or greater than the sum of the UVW and the CCC.

Cargo Carrying Capacity (CCC): CCC means the maximum weight of all passengers, personal items, food, fresh water, propane, tools, other cargo and dealer-installed accessories that can be carried by the trailer. CCC is equal to or less than GVWR minus UVW. The addition of options will decrease the CCC.

Hitch Weight (HW): The hitch weight, as used in product literature and other promotional materials, does not include cargo, fresh water, propane gas, options or dealerinstalled accessories. The addition of these types of items will either add to or subtract from the stated hitch weight.

It is important for your safety and enjoyment that your tow vehicle be adequately sized and equipped to tow and handle the GVWR of the RV you select. Review weights and rating of your tow vehicle and consult a competent advisor for questions or advice. Whether you are new to RVing or a veteran, get a feel for the performance of your tow vehicle and the RV together before heading out on the roadways. When you tow an RV, you must drive differently than you do when driving a single vehicle. Practice hooking up, driving, backing up and braking in a safe environment or seek out professional instruction. Starcraft affixes a weight label to each RV which lists weight information for that vehicle. See specification chart above.

# Built right.

We built our reputation making affordable, reliable and durable campers with an Amish-inspired attention to detail. We use the highest-quality materials available, state-of-the-art production techniques and time-tested design principles. Because the last thing you need to worry about when you're camping is your camper.



#### **FLOOR**

Because a camper is only as strong as its foundation, we vacuum-bond a welded tubular aluminum frame and %" plywood to create one of the industry's strongest floors.



#### WALLS

Our walls combine TuffShell" vacuum-bonding with welded aluminum frames and metal backers to create a durable structure designed to handle the toughest conditions.



#### ROOF

The combination of 4-½" arched wood rafters, ½" Structurwood® decking, fiberglass insulation and a one-piece seamless rubber membrane give our roof the strength to fight off aging, moisture.

# Built on tradition.

The Starcraft name has been around for more than 40 years – becoming one of the most dependable names in the camping industry. Today, our strong balance sheet and family-oriented business approach means we'll be around for decades to come. And you can bet our campers will continue to come with everything you need to have a great time in the great outdoors, at a price that guarantees you will.

### Why a Local Starcraft Dealer is Important to You

Establishing a solid relationship with your local Starcraft dealer is a key component in the enjoyment of your new Starcraft. By purchasing from a local dealer, you will have a convenient location for sales, parts and service support.



#### One-year warranty

The Starcraft warranty is a manufacturer's limited warranty. Each Starcraft is warranted to the original purchaser for twelve (12) months from the original date of purchase against defects in materials and workmanship. Starcraft's limited warranty is not transferable. For a copy of the limited warranty with full terms and conditions, ask your local Starcraft dealer.

Starcraft RV • PO Box 460 • Middlebury, IN 46540 
www.starcraftcamping.com

See dealer for further information and prices. All information in this brochure is the latest available at the time of publication approval. Starcraft reserves the right to make changes and to discontinue models without notice or obligation. Photos in this brochure may show optional equipment and props for photography purposes. RV's built for sale in Canada may differ to conform to Canadian codes.

©2010 Starcraft RV 10-HSTD - PL - 0909- 50K Printed in USA.

