CEDAR CREEK

By Forest River

THE EXPERIENCED
RV'ER.











Cedar Creek ~ 36RE

Experience the pinnacle of RV living with custom designed interiors that abound with beauty, comfort, and amenities. The 36RE is one of eight spacious floorplans that offer residential features and fine quality throughout.



This Hoosier cabinet includes a ceiling-tofloor pantry along with an appliance garage to store your kitchen gadgets and a 2-foot extendable Corian® countertop for extra workspace.

34SATS

Exquisite solid cherry wood cabinetry throughout the interior provides an abundance of beautiful storage space.



This efficient L-shaped kitchen is an efficient step saver with everything you need conveniently arranged for quick and easy meal preparation.

The quality Dimplex® fireplace is the focal point of this gracious living room while La-Z-Boy® fabric recliners provide cozy seating. Lots of natural lighting emanates from the expansive windows which are the largest in the industry.



The home-like bathroom contains a lighted vanity mirror and roomy fiberglass shower with seat and curved shower enclosure.



A plush Serta® pillow top mattress tops this optional king size bed dressed with luxurious bedspread, pillows, and shams. Your comfort is enhanced with a 6'8" high ceiling in the bedroom.



A deep sliding closet provides additional storage and is also plumbed to house an optional washer/dryer. Mounted on a tip-out "Thule" bracket, the 19" TV can be easily dismounted and moved outside.







This lovely kitchen features an elegant smoked mirror backsplash.

All Cedar Creek kitchens include large size residential appliances, full twin stainless steel under-mounted sinks, and an abundance of extra deep cabinets for storage.

B The freestanding dining table is surrounded with large windows for pleasurable dining with a view. Another important feature is the aisle door. This extra door allows an exterior off side exit as an added safety and convenience feature.

A beautifully detailed archway provides passage from the kitchen into the private living room where you'll find a large main slide-out with a full 6'7" ceiling height. Slide-out fascias are constructed of solid wood instead of vinyl wrapped foam used in other brands.

EXTERIOR KITCHEN



This innovative model is perfect for entertaining. It features a convenient exterior kitchen that's great for tailgating and outdoor parties. An extra rear exterior door allows entry into a half bath and lounge area complete with optional Hidea-Bed sofa and entertainment center. The main interior features a huge open area with easy-care Congoleum® vinyl flooring, TV, fireplace, desk, and other signature Cedar Creek features.



CEDAR CREEK FEATURES

























DaBoda "Level-Up"™ **6 Point Hydraulic Stabilization System**



RATED #1 CUSTOMER PREFERRED OPTION

Leveling and stabilizing a fifth wheel has never been an easy task until now. DaBoda's patent pending "Level-Up" technology makes set ups easier, faster, and a lot safer than the old style 4 point system. With DaBoda's IR wireless remote you can visually observe coach and slide-room movement, side to side and front to back.

Stabilization is one of the most important features of this option, allowing no movement within the coach once the legs have been set. The system is even powerful enough that if you need to achieve a level unit, with the tires off of the ground, this system can handle it.

- REMOVABLE "SOFT TOP" VINYL STORM DOORS allow light and visibility without losing cooling or heating. (CCEP*)
- LA-Z-BOY® FABRIC RECLINERS Comfort is what they do! 2.
- HIDE-A-BED SOFA with pillows, air mattress, and hidden linen storage drawer.
- KEY FOB REMOTE for front and rear landing legs, slide-outs, electric awning and security entrance lighting.
- 20" TALL GRAVITY DISCHARGE PORCELAIN TOILET with Power Flush Rim Wash.
- THULE® EXTERIOR TV MOUNTING BRACKET designed for 19" LCD Televisions. In Addition, (1) Exterior 110v. outlet and cable hook-up allow continuous viewing whether you are inside or outside.
- CEDAR CREEK'S ORIGINAL DESIGN "Z" FRAME. This frame gives our customers over 100 cu. ft. of STORAGE SPACE, turning their front storage compartment into a front storage shed.
- ALUMINUM METAL IS WRAPPED all the way to the frame for a clean, crisp looking exterior.
- AUTOMOTIVE FRAMELESS WINDOWS give this coach's exterior an elegance only seen in high dollar fifth wheels.
- FREE STANDING TABLE, LEAF EXTENSION, AND HIDDEN STORAGE CHAIRS - STANDARD.
- 11. DOCKING STATION includes outside shower, black tank flush, and water tank fills for centralized convenience. (CCEP*)
- 12. Animal lovers will adore our HIDDEN WATER AND FOOD BOWLS. An added bonus is that the bowls are off the floor and out of the way when not in use.
- 13. 9100 SERIES A & E ELECTRIC AWNING provides outside comfort. (CCEP*)
- **DIRT DEVIL® CV950 CENTRAL VAC CLEANING SYSTEM** with VacPan™ automatic dustpan at entry door.

*CCEP: Cedar Creek Explorer Package

DECOR OPTIONS



COGNAC TAUPE

Bedroom



Living Area



OAK LEAF

Bedroom



SATIN SPRUCE

Bedroom

Living Area



Living Area

Living Area

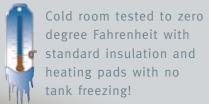


WHEAT TAPESTRY





ALUMINUM FRAME CONSTRUCTION

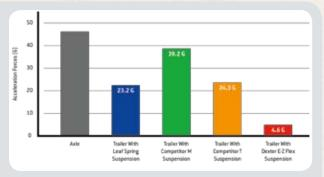






Side Walls: R-Value = 9

- Handmade 2 x 2 16" (or less) OC Sidewalls with Individually Fastened Custom "L" Brackets Combined with Uniroyal® Silaprene Adhesives for a Strong Flexible Frame without Welding or Lamination. (475 PSI at 2" Per Minute, Marine Grade)
- Nobel Classic True Gelcoat Exterior The Best of the Best in Fiberglass
- All Baggage Doors and Entry Doors are Made out of Nobel Classic True Gelcoat Exterior to Prevent Uneven Aging of Your Unit
- Automotive UV Clear Coat Paint, Guaranteed for 7 Years, on all Refrigerator Vents, Microwave Vents, and Entry Door Window Frames, Preventing Early Discoloration
- Sidewalls are Bolted to the Floor with 5/16" x 6-1/2"
 Carriage Bolts at each Outrigger
- Glued R-7 Fiberglass Insulation Expanded to its Full
 Capacity within the Sidewall Frame
- Designed by Forest River, a New Unique Slide-Out Seal System for Tighter, Stronger Water Protection — First of its Class — Compare It!
- 5 Direction Insulation in all Slide-Out Rooms



SUPERIOR PERFORMANCE E-Z FLEX® HEAVY DUTY EQUALIZATION SYSTEM

Compare for yourself. Illustrated here are the acceleration forces experienced by an axle and trailer while traveling over railroad tracks at 30 MPH. The E-Z Flex® System provides up to an 80% reduction in forces on the trailer frame versus a standard equalizer. In addition, E-Z Flex® significantly outperforms all other competitors in the same road test. The result? A smoother, more protective ride for your trailer and its cargo.

Floors: Calculated R-Value = 38/80 Degree Ambient Temperature


- 3" Aluminum Frame Floor with In-Floor Heat Ducting and Custom "L" Brackets Combined with Uniroyal® Silaprene Adhesives
- 5/8" Tongue and Groove Plywood, Marine Grade
- Cambered 10" I Beam "Z" Frame with Large Support Outriggers and Full Length Welds
- The Tongue and Groove Plywood Floor is Attached to the Aluminum Frame with Silaprene and Screwed every 5"
- Darco Waterproof Underbelly
- Fully Enclosed 4' x 8' ABS Removable Panels for Easier Access into the Underbelly
- R-14 Fiberglass Insulation Only Plywood, Vinyl, Carpet, Tank Heaters, Carpet Pad, etc. are not Included within These R-Values
- 12V. Tank Heaters on all Tanks
- Radiant Shield Insulation* 97% Reflectivity, 3% Emission

Roof: Calculated R-Value = 38/80 Degree Ambient Temperature


- Full Length 3/8" Wood Roof Decking for a Full Walk-On Roof (Screwed Not Stapled)
- R-14 (Fiberglass Insulation Only) Roof Decking and Rubber Membrane are not Included within This R-Value
- • $2 \times 2 - 16$ " OC - 4" Truss Roof Frame Combined with Uniroyal® Silaprene
- 2 Ply Tuff Ply Rubber Roof Membrane with Built-In Fire Retardant
- Full Length Drip Rails with Spouts from the Front to the Rear
- Roof is Bolted to Sidewall with 5/16" x 3-1/2" Carriage Bolts
- New 3" Roof Radius
- Radiant Shield Insulation* 97% Reflectivity, 3% Emission

*Transitioned in as standard in the Fall and Winter of 2009

State-of-the-art construction techniques along with top grade building components give Cedar Creek its reputation for long-lasting quality.









CONSTRUCTION FEATURES



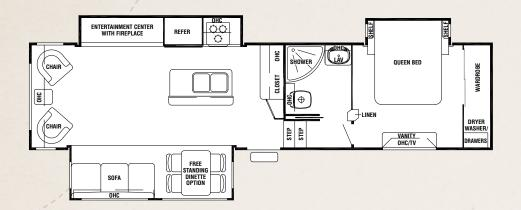




CEDAR CREEK

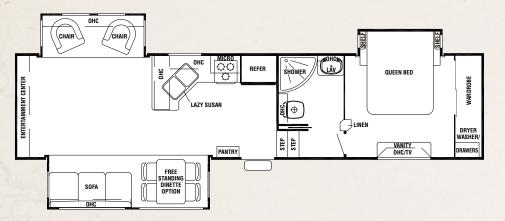
FYI

FLOORPLANS



34RLSA

Exterior Length	. 36' 8"
Hitch Weight	. 2,085
Axle Dry Weight	. 9,484
Unloaded Vehicle Weight	11,569
GVWR	14,085
Gross Cargo Capacity	. 2,516
Optional Awning Size	16'



34SATS

Exterior Length	. 37' 6"
Hitch Weight	. 1,760
Axle Dry Weight	. 9,551
Unloaded Vehicle Weight.	11,311
GVWR	13,760
Gross Cargo Capacity	. 2,449
Optional Awning Size	18'



36B2

Exterior Length	41'
Hitch Weight	. 2,244
Axle Dry Weight	10,894
Unloaded Vehicle Weight	13,134
GVWR	15,500
Gross Cargo Capacity	. 2,366
Optional Awning Size	21'



36CKTS

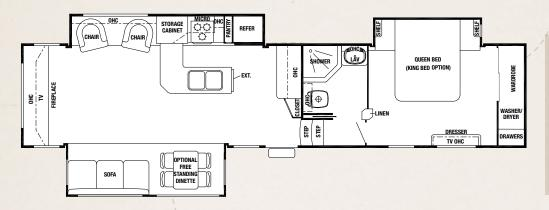
Exterior Length		39'
Hitch Weight		2,389
Axle Dry Weight		9,687
Unloaded Vehicle Weight	. 1	2,076
GVWR	. 1	5,500
Gross Cargo Capacity		
Optional Awning Size		18'

Exterior Height w/AC 12' 11"	Furnace Size
Exterior Width96"	Demand Fresh Water Cap 66 Gal.
Front Bedroom Int. Height 6' 8"	Black/Grey Water Cap 120 - 160 Gal.
Axles (2) 6,000#/7,000#	Sleeping Capacity



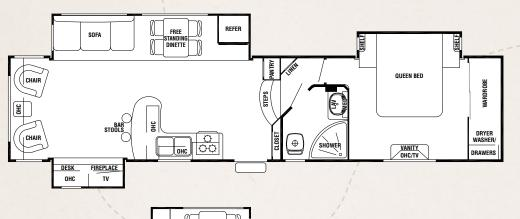
36RD5S

Exterior Length	. 39' 6"
Hitch Weight	. 1,763
Axle Dry Weight	10,563
Unloaded Vehicle Weight.	12,416
GVWR	15,500
Gross Cargo Capacity	
Optional Awning Size	18'



36RE

Exterior Length	39'
Hitch Weight	2,431
Axle Dry Weight	9,664
Unloaded Vehicle Weight	. 12,095
GVWR	. 15,500
Gross Cargo Capacity	3,405
Optional Awning Size	18'



36RL

Exterior Length	39'
Hitch Weight	2,310
Axle Dry Weight	9,225
Unloaded Vehicle Weight	. 11,594
GVWR	. 15,500
Gross Cargo Capacity	
Optional Awning Size	21'



40RL5

Exterior Length		TBD
Hitch Weight		TBD
Axle Dry Weight		TBD
Unloaded Vehicle Weight		TBD
GVWR		TBD
Gross Cargo Capacity		TBD
Optional Awning Size		TBD

CEDAR CREEK STANDARD FEATURES

EXTERIOR FEATURES

- #30 Gas Bottles with Automatic Change Over
- (2) Scare Lights, Door Side and Off Door Side w/Separate Wall Switches
- 12V. Battery Disconnect
- 15,500 Lb. Rated Extended Pin Box
- 16" Tire Underbelly Carrier
- 12V Storage Lights in Below Bath Deck and Front Storage Areas
- 30", True Gelcoat, 1" Thick Compartment Doors for Side-to-Side Storage, Turning your Front Storage Area into a Front Storage Shed
- 30" Radius Front Door Entry w/Deadbolt Lock and Drip Cap with "Soft Top" Entry Storm Doors that Allow Full View to the Outdoors
- 50 Amp Service
- 55 Amp Power Converter
- All Exterior Compartment Doors, Exterior Lights and Corners are Sealed with Butyl Rubber & Silicone - Proven to be the Best Sealant in the Industry - No Putty or Foam Tape
- · Aluminum Rims*
- Cambered 10" I-Beam with Unique "Z" Frame Storage (34RLSA)
- Cambered 10" I-Beam with an Additional 2" Under Mounted Beam with Unique "Z" Frame Storage (34SATS, 36RL, 36RE, 36RD5S, 40RL5)
- Convenient Single Access Phone Jack & Cable TV Connections
- Enclosed and Double Layer Insulated Underbelly (R21)
- Folding White Enamel Assist Handle at Entry Door
- Tinted, Frameless Automotive Windows (Safety Glass) Helps Control Black Streaks
- Hard Heat Duct Boot Leading into your Front Upper Deck for 2x More Efficient Delivery of Heat
- Hitch Light
- Hydraulic Front Landing Jacks Placed Outside the Frame with 8"
 Round Landing Pads
- LED High Bright Lights on the Front and Rear of the Coach
- Lighted Entry Step
- Remote Control System which Controls Lights, Slide-Outs, Front & Rear Jacks and Electric Awning
- Selector Switches for Slide-Rooms
- True Gelcoat Lockable Clamp Ring Exterior Baggage Doors with Thumb Grip & Door Catch
- "Thule" Exterior Mounting Bracket with TV Prep, 110 Outlet, and Outside Speakers*
- · Opaque Jalousie Window in all Toilet Areas
- "Soft Top" Vinyl Storm Doors
- Porch Light
- Radius Wrapped Bottom Metal Skirt

- Smooth, Easy Operating, Easy Grip, Entry Steps Extra Wide for Confident Footing
- UV Automotive Paint Coating is Placed on Refrigerator Vents to Prevent Premature Color Changes
- White Enamel Rear Ladder

INTERIOR FEATURES

BEDROOM

- 19" LCD Television with Tip-Out "Thule" Mounting Bracket Front Bedroom Only
- 9 8" Deep, Drawers in Main Bedroom Area
- Bedroom Roof Vent
- Bedroom Slide 60 x 80" Queen Bed (Optional 72 x 80" King Bed), 2 x 2 Finished Bed Base w/Gas Lifts, Side Ventilation Windows, Designer Residential Style Headboard, with a Large Capacity Storage Area under the Bed
- · Braced and Wired for 2nd Air Conditioner
- Ceiling Mounted, Individually Switched, Overhead Reading Lights
- Full 6'8" of Headroom
- Luxurious Bedspread and Pillows which Includes Elastic Mattress Grips, Pillows, and Shams with Solid Wood Shelves
- One of the Deepest Closets in the Industry
- Serta® Pillow Top Residential Mattress
- Solid Wood Dresser Top (No Formica)
- Washer/Dryer Prep that Allows for Either Combination or Stack Washer/Dryer

KITCHEN

- 9 Cu. Ft. Refrigerator with Exterior Digital Temperature Gauge & Thermostat
- 30" Over the Range Microwave with Built-in Vent
- Congoleum® Diamondflor® Armorguard® Vinyl Floor Covering
- True Corian® Countertops with Full Twin Stainless Steel Under-Mounted Sinks*
- Crown Molding Complementing all Overhead Cabinets in Kitchen Area
- Dirt Devil® Central Vacuum System with Attachments
- Entire Water Filtration System which Includes Tank and City Water -Even Your Shower Water is Filtered
- Free Standing Table with Hidden Table Leaf Extension and 4 Chairs with Hidden Storage
- Larger 66 Gallon Demand Water System*
- Pantry (Where Applicable)
- Outside Kitchen (36B2 Only)
- Residential Style Roller Drawer Guides with Travel Locks No Binding
- Silverware Drawer

- Solid Cherry Drawer Fronts w/Baltic Birch Sides and Ends Convenient
 5" & 8" Sizes
- Solid Cherry Arched Cabinets Doors with Hardwood Cherry Styles*
- Toe Kicks at the Base of the Kitchen Cabinet
- Hidden Animal Bowls
- Hoosier Cabinet (34RLSA, 36CKTS, 36RE) with 2' Extendable Countertop & Appliance Garage

MISC. APPLIANCES

- 12 Gallon Gas/Electric Water Heater*
- LP Gas Detector
- · Carbon Monoxide Detector
- Smoke Detector
- Single Residential Digital Thermostat for Heating and Cooling
- Solid State 55 Amp Power Converter
- · Suburban 35,000 (Minimum) BTU Furnace
- · Wall Mount Monitor Panel
- · Water Heater By-Pass System for Winterization

LIVING ROOM

- · Ceiling Fan with Light
- Create-A-Breeze Fantastic Fan w/Thermostat and Rain Sensor in the Kitchen
- Day/Night Shades
- Dimplex® Fireplace The World Leader in Electric Fireplaces
- · Lambrequin Style Valance with Curtains Throughout Except Bedroom
- La-Z-Boy® Fabric Recliners
- LP Detector
- Main Slide-Room Height 6'7"
- Queen Ann Style End Table Where Available
- Solid Wood Fascias Most Competitors have Switched to False Wood Foam
- Trackless Plush Pile Carpeting in all Living Room and Bedroom Areas
- TV Cable, Satellite, and Phone/Data Port Jack in Living Area
- · Upgraded Lighting at Sofa and Decorative Overhead Dinette Light

BATHROOM

- 18" Tall Porcelain Toilet with Circular Flow Flush System*
- 2"/10 Blade Bathroom Breeze Power Bath Vent with Convenient Wall Switch
- Designer Metal, 3 Tier Bath Towel Rack and Toilet Paper Holder
- · Large Bathroom Mirror Medicine Cabinet w/Overhead Make-Up Lights
- One-Piece Radius, Residential Style, Fiberglass Shower w/Seat that won't Deteriorate with Age
- Skylight over Tub
- Wall Switched Ceiling Lights in Key Locations

JUST A FEW OF THE ADDITIONAL OPTIONS

- · 2nd Penguin Air Conditioner for Two Total
- 12 Cu. Ft. Side-by-Side Refrigerator
- 18 Cu. Ft. Electric Refrigerator w/Inverter
- 30" Amana Convection Oven/Microwave with 3 Burner Cooktop

- 72 x 80" King Size Bed with Serta® Mattress
- A & E Electric One Touch Electric Awning w/Remote & Wind Sensor
- Create-A-Breeze Fantastic Fans with Thermostat and Rain Sensor in the Bedroom Area
- · Bike Rack Hitch
- Electric Dump Valves
- Jackknife Sofa Replacing Bottom Bed with Hinged Upper Bunk (36B2)
- Leather La-Z-Boy™ Rocker Recliners
- "Level-Up" Hydraulic Stabilization System
- LP Generator Prep w/Carbon Monoxide Detector (Requires 50 Amp Service)
- Splendide® Combination Washer/Dryer
- Splendide® Stackable Washer & Dryer Wired Individually to Allow Simultaneous Wash & Dry Cycles
- · Mirrored Bath Door
- Onan 5.5 Marquis Gold LP Generator
- Slide Room Awning Toppers
- Thermal Pane Windows
- Trail Air™ Air Ride Hitch Coupler
- Dinette in Place of Free Standing Table and Chairs

CEDAR CREEK EXPLORER PACKAGE WILL INCLUDE:

- (1) LCD Flat Panel HD
 Television with Full Dolby Digital
- Dolby Prologic
- Surround Sound Stereo -DVD/CD/Tuner and MP3 Player
- Central Docking Station
- 30" Residential Microwave
- "Soft Top" Vinyl Storm Doors
- · Hide-a-Bed with Air Mattress
- True Gelcoat Exterior
- Black Tank Flush
- 16" Tires
- Sealed Bearing System
- E-Z Flex Suspension

- Rear Cap
- 15,000 BTU Air Conditioner
- Large Surface 12V. Heating Pads on all Tanks
- Fantastic Fan with Rain Sensor in the Kitchen
- 9100 Electric Awning
- Rear Electric Jacks
- Tinted Safety Glass
- Entire Water Filtration System
- Cedar Creek Switch Control Center
- Winegard® HD Ready Pre-Wire
- One Year of Coach Net Roadside Assistance

^{*}Transitioned in as standard in the Fall and Winter of 2009

EXTERIOR GRAPHICS OPTIONS

CEDAR CREEK "TOURING EDITION" FULL BODY PAINT

Full Body Paint, adorned with Cedar Creek graphics, will turn heads wherever you travel. This bold new exterior option is offered along with our Standard Graphics, Creek Side Paint, and Custom Paint choices.











CREEK SIDE PAINT



CUSTOM PAINT

Travel Trailers

Fifth Wheels



Tent Campers

Motorhomes

GRIDAR GRIDAK

Forest River, Inc.

501 Hawpatch Road / Topeka, IN 46571 Ph: 260-593-2404 / Fax: 260-593-2447



A Berkshire-Hathaway Company

ON THE WEB AT:

www.forestriverinc.com

YOUR CEDAR CREEK DEALER

All illustrations and specifications contained in this literature are based on the latest product information at the time of publication. Forest River, Inc. reserves the right to make changes in prices, colors, materials, equipment and specifications at any time without notice and assumes no responsibility for any error in this literature. All units are shipped F.O.B. Topeka, Indiana.

• CONSULT YOUR LOCAL DEALER FOR WARRANTY INFORMATION

66-255 2010 Forest River, Inc.

Litho U.S.A.