

LUXURY FIFTH WHEELS

nal









ELEGANT

At Cardinal we have set the standard for luxury fifth wheels. From our Corian[®] countertops to a Serta[®] Dreamscape mattress (a Forest River exclusive) we surround you with the finest appointments. Our interiors are styled with a play on contrasts: light cherry wood and cream textiles alternate with lush fabrics to create a setting that is warm and comfortable. But it doesn't stop there, we have perfected the construction of the unit as well, Cardinal has been building laminated sidewalls longer than most of our competitors have been in business. When you buy Cardinal you buy quality. Finish the strong, sleek exterior with a tasteful exterior option like our full body paint (pictured above). The spirit of the Cardinal series is to offer you elegant living on the road.







INVITING.

Cardinal offers you inviting comfort with features like La-Z-Boy[®] recliners (a Forest River exclusive), oversized picture windows with day/night shades, and large screen LCD HD TV's. These items and many more make the interior of the Cardinal series a great place to watch a movie or relax with your favorite book. The handcrafted cabinets and fascia provide a polished finish to a thoughtfully designed interior. Optional custom paint exterior graphics (pictured below) are sure to get you noticed wherever your travels may take you.





FUNCTIONAL.

Cardinal's numerous amentities are designed to provide you with all the comforts of home. A full size free standing dinette that is not only beautiful but functional as well, providing you with an innovative under table top storage feature. Residential style 60/40 undermount ceramic sink with pull out sprayer, these amentities are are just the tip of the iceberg in the Cardinal. We have orchestrated the interior of the Cardinal series to be a welcome haven for you and your guests, to protect you from the elements in any climate, and afford you relaxed living at your favorite destination.





CONTEMPORARY


Contemporary styling throughout all Cardinal units is a hallmark of our commitment to customer satisfaction. Our professionally designed and decorated master suite complete with handcrafted fascia will provide you with quiet comfort as you travel. A neo-angle shower in the spacious master bath will help you to relax and refresh after the days activities. Our dedication to contemporary design carries over to all aspects of our product, from the tasteful interiors, to the hand-crafted trim around our 30° x 76° entry door, even the styling of the unit 's front cap goes thru a meticulous design process (shown with optional custom paint). Cardinal is often imitated but never duplicated.





SPACIOUS.

Each Cardinal floorplan is carefully created with you in mind, the result is masterful optimisation of the space available. Attention to detail is evident with the bottom storage on the Air-Hide-A-Bed sofa, and a spacious pass thru storage area that can hold over 15 of these large plastic bins, keeping everything you need within your reach. The dining area offers a luminous, airy and tastefully decorated setting with innovative under seat cushion storage. The dynamic, modern design of the kitchen features a full range of high end appliances, ample Corian[®] bull-nose countertops, and generous cabinet space. Entertaining in your Cardinal is truly an enjoyable experience.





VERSAULE

At Cardinal the Designers and Sales staff hold frequent meetings to address the needs of the consumer. These meetings ensure that we are able to offer our clients a unit that is able to fulfill their camping and travelling needs. In our catalog of versatile floorplans customers will find a vast array of diverse amentities such as a bunkhouse complete with it's own wardrobe and a couch that can convert into a bed. The master suite includes it's own LCD HD TV, and an oversized window to let in plenty of natural light. Extra storage was requested by loyal customers, you asked and Cardinal delivered!

























EQUPPED.

A fully equipped unit is our trademark. On our units you will find: [1] Goodyear[®] radial tires [2] Trailair[®] equa-flex suspension, improves the ride by up to 50 percent.[3] optional trailer hitch-great for bike racks, small trailers etc... [4] 50 amp service-power all of your items without blowing a circuit. [5] Optional panoramic windows at the dinette in the LX package allows for better cross-ventilation and a great view. [6] Trailair[®] roto-flex standard hitch, helps cushion the ride, less stress on the tow vehicle, and less stress on the coach. [7] Rear electric stabilizer jacks-easy to use, no manual cranking needed. [8] Heated and enclosed underbelly-unit is rated to 0 degrees and protected from road debris. Also prevents sagging keeping your Cardinal in mint condition. [9] Full size spare tire protected from the elements in the pass thru storage area [10] Superior strength laminated aluminum and fiberglass sidewalls-built to last. [11] The legendary comfort of our exclusive La-Z-Boy[®] recliners (shown in optional leather). [12] Convenient pantry storage with removeable and adjustable baskets. [13] For your convenience an optional ALTA remote to control the front and rear jacks, slides, and awnings in the LX package. [14] Solid wood drawers with ball bearing drawer guides-strong full extension drawers allow you access to the whole drawer and years of trouble free service. [15] conveniently located exterior docking station with easy access to all your controls during hook-up. [16] residential style porcelain foot flush toilet-with super flush. The porcelain toilet allows for easy maintenance.



BUILT TO STAND THE TEST OF TIME

It is both quality construction materials and innovative engineering techniques that have set the Cardinal apart from the competition. Cardinal's ultra-strong steel Z-beam frame serves as the foundation for our floor, sidewall and roof systems which are the strongest, most durable in the industry. By taking the time to integrate each structural component, we are drastically improving the Cardinal's ability to take the wear and tear of road travel. This means that every Cardinal is built to stand the test of time – inside and out!

- A. DARK TINTED CLAMP RING WINDOWS
- **B. 2 ATTIC VENTS (FRONT AND REAR)**
- c. Deluxe Graphics package
- D. GEL COAT FIBERGLASS EXTERIOR (INCLUDING ALL SIDEWALLS, DOORS, COMPARTMENT DOORS, END WALLS OF SLIDE-OUTS, AND FRONT CAP)
- E. LUAN BACKER
- F. BLOCK FOAM INSULATION
- G. DECORATIVE WALL BOARD
- H. ELECTRO-GALVANIZED SHEET (EGS)
 - METAL BACKING STRIP

- I. WELDED TUBULAR ALUMINUM STUDS (2" WALL)
- J. PLUSH CARPET
- K. SOFT FOAM PADDING
- L. TONGUE AND GROOVE PLYWOOD FLOOR DECKING (5/8" SCREWED)
- M. HEATED AND ENCLOSED UNDERBELLY WITH 12V HEATING PADS ON ALL HOLDING TANKS
- N. 2" X 3" ALUMINUM ROOF TRUSSES
- **O. FIBERGLASS INSULATION (R-14)**
- P. BLACK POLYMAX MOISTURE BARRIER
- Q. 10" POWDER COATED STEEL I-BEAM WITH Z-FRAME

- **R.** GALVANIZED UNDERBELLY
- s. Trail-air® roto-flex extended hitchpin
- T. GOODYEAR® TIRES
- U. 3/8" roof decking (screwed)
- v. One-piece epdm rubber roof (12 yr. warranty)
- W. TRAIL-AIR® EQUA-FLEX SUSPENSION
- **x. Extended radiused entry step**
- **Y.** EXTRA-WIDE FRONT JACKS W/ QUICK RELEASE PINS
- z. 30" X 76" entry door with light

INTERIOR STANDARDS

Sculptured residential carpet and pad Deluxe oil rubbed bronze hardware GLAZED, RAISED PANEL CHERRY CABINET DOORS LA-Z-BOY HIGH-BACK SWIVEL FABRIC RECLINERS PLEATED DAY/NIGHT WINDOW SHADES 32" HD LCD TV ON SWING ARM BRACKET (3100RK, 3804BH) 40" HD LCD TV on swing arm bracket (3150RL, 3450RL) 40" HD LCD TV ON ELECTRIC LIFT (3515RT, 3625RT, 3640RTS) HDMI CABLE FOR LIVING AREA AND BEDROOM TV's Residential 110V home theatre system, AM/FM/CD/DVD, 5.1 SOUND INDEPENDENTLY-SWITCHED READING LIGHTS Flush floor slideouts RESIDENTIAL CABINET CONSTRUCTION W/ **CROWN MOLDING AND FLUTED SPINDLES OVERHEAD CABINET IN MAIN SLIDEOUT** WOOD EXIT-ASSIST GRAB HANDLE CORKBOARD MESSAGE CENTER CROWN MOLDING ALONG ENTIRE CEILING PERIMETER DECORATIVE METAL ACCENTS (3515RT, 3625RT, 3640RTS)

EXTERIOR STANDARDS

DROP FRAME PASS THRU STORAGE COMPARTMENT 30" X 76" ENTRY DOOR WITH LIGHT HYDRAULIC ACTUATED SLIDEOUTS PATIO LIGHT EXTRA WIDE FRONT JACKS WITH QUICK RELEASE PINS (SEE ILLUSTRATION FOR MORE STANDARDS)

CONSTRUCTION STANDARDS

Welded, aluminum framed, laminated 2" sidewalls Welded, aluminum framed, laminated rear wall Welded, aluminum framed, laminated rear out walls and roof Living room & kitchen flush floor hydraulic slide-outs Floor insulation (R- 18) Double insulation (R- 18) Double insulation in roof (R-14) Sidewall insulation (R-9) 10" powder coated steel i-beam with z-frame (See illustration for more standards)

KITCHEN STANDARDS

Armstong linoleum flooring Residential overhead cabinets with shelves Deluxe oil rubbed bronze plumbing fixtures and hardware Dometic 9 cu. ft. double door refrigerator 3-burner high-output range, w/ 22" oven and range covers LP leak detector Double bowl sink Single-lever pull-out faucet Manual roof vent Flush floor slideouts w/ decorative fascia (3450RL, 3515RL, 3625RT) Wrought iron decorative accent (3640RTS)

BEDROOM STANDARDS

60" x 80" Serta innerspring queen mattress (3100RK, 3150RL, 3804BH) 72" X 80" SERTA INNERSPRING KING MATTRESS (3450RL, 3515RT, 3625RT, 3640RTS) ULTRA DELUXE BEDSPREAD, PILLOWS AND HEADBOARD (2) BEDSIDE WINDOWS IN SLIDEOUT FOR CROSS-VENTILATION MANUAL ROOF VENT SLIDING MIRRORED CLOSET DOORS CLOSET SHOE RACK **CEDAR-LINED CLOSET UNDER-BED STORAGE** PRE-WIRED FOR BEDROOM TV INDEPENDENTLY-SWITCHED READING LIGHTS SAFE

BATHROOM STANDARDS

GLASS SHOWER DOOR DELUXE OIL RUBBED BRONZE PLUMBING FIX-TURES AND HARDWARE COSMETIC LIGHT FANTASTIC POWER FAN CORIAN LAVATORY COUNTERTOP RESIDENTIAL SIZE PORCELAIN SINK MEDICINE CABINET W/ MIRRORED DOOR ARMSTONG LINOLEUM FLOORING SOLID PANEL BATHROOM DOOR W/ OIL RUBBED BRONZE HANDLES LAUNDRY CHUTE W/ BAG (N/A 3150RL, 3625RT) LAMINATE LAVATORY COUNTERTOP (REAR BATH IN 3804BH)

APPLIANCES/SYSTEM STANDARDS 65 AMP 12 VOLT CONVERTER 30LB LP BOTTLES

35K FURNACE (3050RL, 3100RK, 3150RL) 42K FURNACE (3450RL, 3515RT, 3625RT, 3640RTS, 3804BH) HEATED & LIGHTED EXTERIOR COMPARTMENT WASHER/DRYER PREP WATER HEATER BYPASS WATER PURIFIER - WHOLE HOUSE LIGHTED DOCKING STATION (OUTSIDE SHOWER, BLACK TANK FLUSH, CITY WATER INLET, WATER FILTER, GATE VALVE CONTROLS, SOAP DISPENSER, PAPER TOWEL HOLDER, QUICK WINTERIZING KIT) SATELLITE PREP RG6 (ROOF MOUNT) COMMAND CENTER WITH SYSTEM CONTROLS AND MONITORING PANEL LP LEAK DETECTOR CARBON MONOXIDE DETECTOR

CARDINAL OPTIONS

INTERIOR OPTIONS BOOTH DINETTE/ DELETE PAMORAMIC WINDOWS EXTRA DINETTE CHAIR LA-Z-BOY LEATHER RECLINERS (2) **DELUXE PILLOW TOP MATTRESS (SERTA)** 4 DOOR REFER - (N/A 3100RK, 3150RL, 3625RT, 3802BH) **OUEEN BED** (IPO KING BED) FIREPLACE CENTRAL VACUUM SYSTEM W/ POWERED DUST PAN (1) JACK KNIFE SOFA W/FLIP UP BUNK (3804BH ONLY) (2) JACK KNIFE SOFA'S W/FLIP UP BUNK (3804BH ONLY) FANTASTIC FAN W/RAIN SENSOR IN KITCHEN FANTASTIC FAN W/RAIN SENSOR IN BEDROOM CONVECTION MICROWAVE STACK W/D (ONLY ON 3150RL, 3450RL, 3515RT, 36 25RT,3460RT) Counter top extension (only on 3150RL& 3804BH) AURORA CHINA TOILET

EXTERIOR OPTIONS

SLIDEOUT AWNINGS 2(3100RK) SLIDEOUT AWNINGS 3(3150RL, 3625RT,3640RTS) SLIDEOUT AWNINGS 4(3450RL, 3515RT, 3804BH) THERMO PANE/ SAFETY GLASS GENERATOR PREP 5.5 GENERATOR LP (INCLUDES PREP) LOW PROFILE A/C 13.500 BTU IN BEDROOM OUTSIDE ENTERTAINMENT CENTER W/DVD & IPOD CONTROL OUTSIDE ICEMAKER AIR PIN BOX Hydraulic front jacks Custom paint package Full body paint Boat hitch

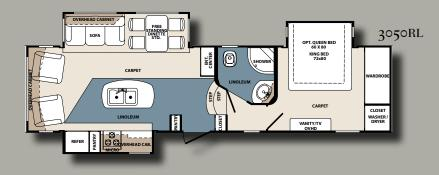
LX PACKAGE

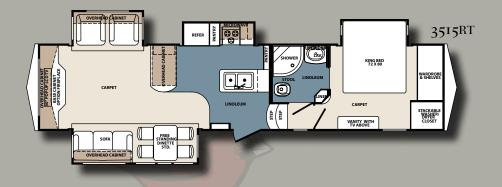
ARCTIC INSULATION REAR FIBERGLASS CAP ALTA REMOTE ROUND FIBERGLASS SHOWER ROUND RECESSED CEILING LIGHT IN LIVING AND KITCHEN AREAS W/DIMMER SWITCH HEAT PUMP AIR FOR 150000 BTU A/C 32" HD TV W/DVD (BEDROOM) FREE STANDING DINETTE WOOD ARCH ABOVE WARDROBE PANORAMIC WINDOWS GEL COAT FIBERGLASS DECORATIVE SLIDEOUT FASCIA

RED BIRD VALUE PACKAGE

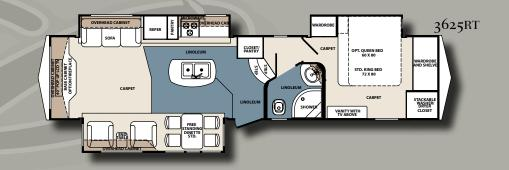
BALL-BEARING DRAWER GLIDES W/FULL SLIDE-DRAWERS HIDE-A-BED SOFA WITH AIR MATTRESS ELECTRIC STAB JACKS Pull-out pantry baskets CABLE TV HOOK UPS (INTERIOR & EXTERIOR) CEILING FAN W/LIGHT DAY/NIGHT SHADES W/BEDROOM BLACKOUT ELECTRIC AWNING EZ LUBE AXLE FOLDING ASSIST HANDLE SECURITY LIGHTS (3) **ELECTRIC FRONT JACKS** ROOF LADDER RAISED PANEL REFER INSERT TRAILAIR ROTO-FLEX EXT. HITCH & EQUA-FLEX SUSPENSION PORCELAIN STOOL W/FOOT FLUSH BATH WINDOW (SOME MODELS) BATH SKY DOME 15K DUCTED A/C W/ QUICK COOL 12 GAL GAS/ELECTRIC DSI WATER HEATER TV ANTENNA W/BOOSTER SELECTOR SWITCH FOR 3 SLIDEOUTS OR MORE BLACK TANK FLUSH **50 AMP SERVICE** HEATED & ENCLOSED HOLDING TANKS WIRE & FRAME FOR 2ND A/C **16**" ALUMINUM WHEELS CEDAR IN CLOSET 12 VOLT BATTERY DISCONNECT CORIAN® COUNTER TOPS-KITCHEN AND MAIN BATH







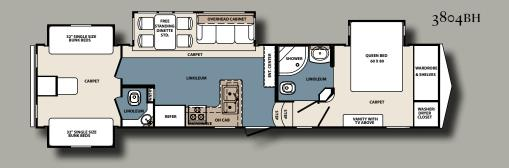


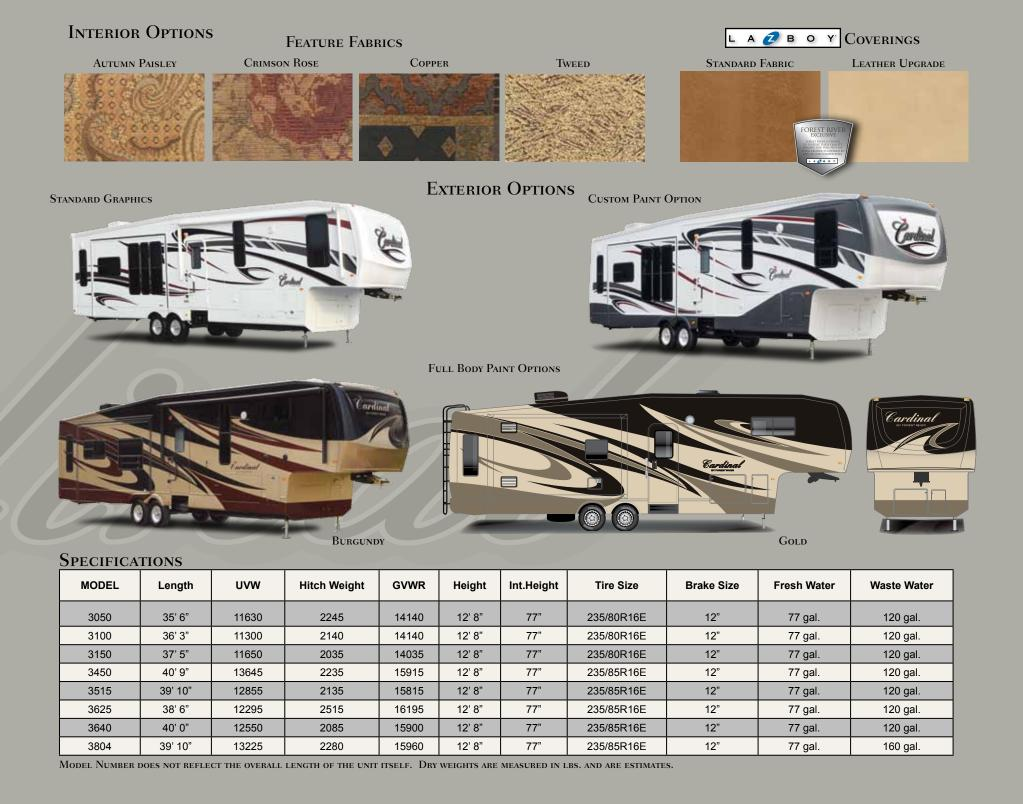












FOREST RIVER'S HALLMARK OF EXCELLENCE:

PRE-DELIVERY INSPECTION FACILITIES

THAT'S 20,000 SQUARE FEET OF QUALITY ASSURANCE THE BARE ESSENTIALS FOR A PREMIUM PRODUCT.

Brought online in 2005, Forest River is proud of its state-of-the-art test facility. This beautiful building blends many of the old tried and true methods of testing our diverse types of RVs with new innovative ways of solving quality issues. Being centrally located to most Forest River manufacturing facilities, this 20,000 square foot PDI (Pre-delivery Inspection) test building gives immediate daily feedback to individual managers. This assures the production facilities that nothing has slipped by the plant's quality assurance personnel and the units are "green" and ready to ship.

PEACE OF MIND.

Forest River, Inc.

Elkhart, IN 46514

www.forestriverinc.com

www.forestriveraccessories.com

(574) 389-4600

55470 C.R. 1





YOUR CARDINAL DEALER

Forest River, Inc. strongly encourages our retail customers to purchase from their local dealership whenever possible due to the following factors:

service on Forest River products that were purchased elsewhere. There may be an occasion that • Although many dealerships will eventually service products not purchased at their place of business, they will usually take care of their customers and other Forest River customers who are traveling away from their local dealer as they would their own.

• Local purchases allow a customer to establish a relationship with a dealer close to home. This relationship provides the customer with a convenient location for service and support from a "home town" professional.

• The opportunity for a thorough PDI (Pre Delivery Inspection) and product orientation is an additional benefit of buying from your local dealer. Further providing the opportunity for refresher courses or the ability to get questions answered much more conveniently.

• For our Ganadian customers, there are also requirements which must be met to bring an RV purchased out of the country to their home. Although not insurmountable, these requirements may involve such things as additional inspections and certifications, taxes and fees. Your local Canadian Dealer is a professional at meeting these requirements.

Forest River's goal is for all RV Owners to fully enjoy their RV experience. In light of this goal, ing what product to purchase and which dealer to purchase it from as both are key to your ultimate

is contained herein are based on the latest product information at time of printing. Forest River reserves the right to make changes in colors, materials, equipment and specifications at any tice and assumes no responsibility for any errors in this brochure. PIP 041808