



Shown Above: All Passport models come equipped with an extra large double door refrigerator. Along with the adjustable shelving pantry you can always have what you need for those campsite meals.

Shown Below: The adjustable shelving pantry doubles as a wardrobe. Perfect for the trips when you need to bring those extra clothes or larger items.





Enjoyable Interiors

The Passport interiors are not only stylish but functional, shown above in Havana. Passport is committed to meeting your style and living needs. All of the Passport galley slides feature a spacious contoured counter top, full overhead storage, large windows with elegant décor, and vast under sink storage. The sofa is equipped with built in cup holders for the convenience of accommodating your favorite beverage. You will also notice the two tone wood treatment throughout giving your Passport the modern look you are searching for.

Passport

www.keystone-passport.com

never miss a beat!



converts into a "jumbo-sized" bed for comfortable, easy sleeping.



Shown above: All of our Passport models have 2 full extension drawers in the galley. Mounted on steel glides, these drawers make it easy to grab what you need.

Do you want to go camping? Do you want a trailer that most vehicles on the road today can tow? Welcome to Passport, where we put everything you need to go camping in a lite weight easy to tow trailer that's functional and stylish!



Life is Easy

At Passport we make life easy by giving you all you need for those extended trips away from home. The bedroom of the 288RK, shown right in Harvest décor, has hanging closets with full length mirrors. And don't think you have to leave that laptop at home. Stay connected with a desk and work area complete with storage and a TV shelf.



Shown above: In our 288RK, shown here in the Harvest décor, you won't find it any easier to move about the kitchen area.

Shown left: All the Passport models have easy to use overhead storage. Most open up into a single large compartment rather than two small ones. This makes bringing along those larger cooking items easy!

Passport

www.keystone-passport.com





Shown above: Small showers?
Not in a Passport! With the large corner glass shower in the 195RB, 245RB, 286RB, and 288RK you hardly realize you are camping. All of our tubs and showers have built-in shelves and a skylight for added room and extra light.



Shown above: We didn't forget the kids. In our 290BH we gave them a full hanging wardrobe, shoe storage, and two extension drawers. Above all of this is a large counter top with TV hook-up.

Shown right: All your accessory controls are housed in the fully functional Convenience Center. Inside you'll find the slide room switch, light switches for porch and interior lights, tank monitors, and electric awning switch. The hinged cover is even outfitted with coat and key hooks and a corkboard for messages.



Shown right: Need a place to put your shoes? In most Passport models we have convenient shoe storage located directly by the entrance door.



Construction



HD Flat Screen Television

Online videos available

Want to know more about these amazing features? Go to www.keystone-passport.com and look for the video symbol!



Deep Sink with High-Rise Faucet



Outside Speakers and Power Awning

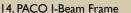


Pass-Thru Storage with Light



Stabilizer Jacks

- I. Gel Coated Filon Exterior
- 2. Luan Layer
- 3. Hi-Density Block Foam Insulation
- 4. Interior Wallboard
- 5. Total Aluminum Frame
- 6. Residential Grade Linoleum
- 7. 1st Layer Floor Decking
- 8. 2nd Layer Floor Decking with Staggered Seams
- 9. Hi-Density Block Foam Insulation
- 10. Aluminum Floor Studs
- 11.3rd Layer Floor Decking
- 12. Moisture Barrier Wrap
- 13. Enclosed Underbelly



- 15. One Piece Rubber Roof
- 16. Roof Decking
- 17. R-11 Insulation
- 18.5" Crowned / Stamped **Roof Trusses**
- 19. Hurricane Straps
- 20. Diamond Plate
- 21. Dual Battery Tray
- 22. Sloped Slide Roof
- 23. Wiper Seals
- 24. Bulb Seal in T-Track
- 25. Aerodynamic Front Wall
- 26. Easy Lube Axles 27. Load Equalization Axles
- 28. Radial Tires
- 29. Radius Entry Steps

Passport

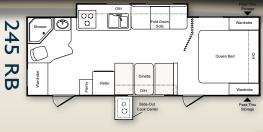
www.keystone-passport.com



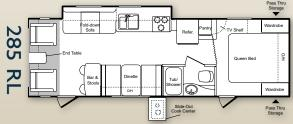










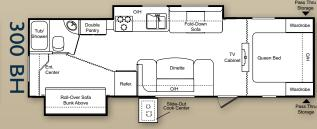














	195 RB	245 RB	250 BH	280 BH	285 RL	286 RB	288 RK	290 BH	292 BH	300 BH
Shipping Weight	3880	4591	4349	4752	4909	4894	5230	5134	5110	5484
Carrying Capacity	2050	1409	1691	1293	1296	1154	2178	2441	2456	205 I
Hitch	330	400	440	445	605	448	480	575	646	535
Exterior Length	23' 10"	27' 2"	27' 10"	31' 2"	31'2"	31' 2"	32' 7"	33' 3"	33' 3"	33' 6"
Ext Height	10' 1"	10' 2"	10' 2"	10' 2"	10' 2"	10' 2"	10' 2"	10' 2"	10' 4"	10' 4"
Fresh Water gal.	30	30	30	30	30	30	30	30	30	30
Waste Water gal.	30	30	30	30	30	30	30	30	30	30
Grey Water gal.	30	30	30	30	30	30	30	30	30	30
LPG Capacity lbs.	40	40	40	40	40	40	40	40	40	40

www.keystone-passport.com

ha	SSI	ıs

- Engineered specifically for each floor plan ☐ Tube style bumper w/ sewer hose storage
- Fully welded outriggers
- □ 100% "E" coated Paco frame
- ☐ Cambered for added structural support
- Extra support cross members Electric slide out system
- Enclosed and heated underbelly

Construction

- Welded aluminum framed sidewalls
- ☐ Laminated gel-coated filon exterior walls
- High density bead foam insulation in sidewalls (R-7 insulation)
- ☐ Laminated aluminum framed floor 2" thick
- One piece breathable Darco protective wrap
- R-II floor insulation
- Stamped galvanized 5" thick crowned rafters
- One piece seamless TPO roof
- R-11 ceiling insulation

Exterior Features

- ☐ Insulated lockable radius baggage
- doors with hold backs
- ☐ Insulated radius entrance door with screen door
- Double entry steps at main door
- □ Aerodynamic fender skirts
- Heavy duty front mechanical jack
- 4 scissor style stabilizer jacks
- 2-20lb. Propane bottles with flip top cover
- Dual battery rack over A-frame
- Rain gutters with downspouts
- Electric adjustable awning
- Lighted exterior pass thru storage compartment
- Outside cook center w/stove

Standard Features

- ☐ Patio entrance light
- Exterior shower w/ hot & cold
- ☐ Fold away exterior grab handle
- ☐ Front diamond plate
- Load Equalization (spread axle design)
- EZ lube axles
- Exterior speakers
- Roof air vent system

Interior Features

- Residential style furniture with high grade fabric
- Convenience center with slide, lights
- and water system controls 13.5 BTU ducted A/C
- Forced air furnace
- 6 gallon gas/electric DSI water heater
- Water system winterization ready
- Residential grade durable linoleum
- Digital TV system
- ☐ 12 volt DVD/CD/AM/FM stereo with aux input & quality sound speakers
- ☐ 19" LCD flat screen TV with 12V operation
- 2 tone wood accents

Kitchen

- Extra large double door refrigerator
- Oversized 60/40 residential sink
- Microwave with carousel
- 3-burner high output range with oven
- Range hood with 12-volt exhaust fan and light
- Metal high-rise faucet
- Residential hardwood cabinet doors
- Coordinated wall paper border

Bathroom

- Medicine cabinet with mirror
- ☐ Tub surround with built-in shelves
- Radius shower curtain
- ☐ Foot pedal flush toilet
- Skylight over tub
- ☐ 12 volt power exhaust fan

Bedroom (Main)

- Quilted bedspread
- Decorative headboard
- Oversized wardrobe
- Nighttime reading lights

Safety Package


- 4 wheel electric brakes
- Break-away switch
- Heavy duty safety chains with clasp
- Tinted safety glass windows
- Multiple emergency egress windows
- GFI receipts
- Carbon monoxide detector
- Smoke alarm
- Fire extinguisher
- Propane gas leak detector
- Dead-bolt lock on entrance doors
- Manual override on slide system





www.keystone-passport.com

SUPERLITE



Spare tire kit

slide system

Manual override on



auxiliary input. AM/FM stereo with TV with DVD/CD/ **∜** 12., ΓCD HD

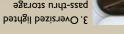


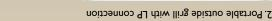


















	asolmicos osoid on O	
П	stamped crowned rafters	
	Galvanized 5" thick	
Ī	R-11 floor insulation	
_	framed floor 2" thick	
П	munimula bəsenima	
	(noitelueni V-A)	
П	sllawabis ni noitalueni	
K	msot bead ytisnab dgiH	
/ '	filon exterior walls	
П	Laminated gel-coated	
	framed sidewalls	
	munimuls bablaW	
П	8' Wide construction	
	Construction	
П	_	
_	Electric slide out system	
П	mempers	
	Extra support cross	
П	100% "E" coated	
П	Fully welded outriggers	

oirds fande fabric

Interior Features

Residential style furniture

Electric slide out systen	
mempers	
Extra support cross	
100% "E" coated	П
Fully welded outriggers	
	-

Chassis

undT ase9 egenot2

0Þ

30

30

30

10,11

161

245

2570

3775

TM 661 TM 681

0Þ

30

30

30

877

0Þ

30

30

30

10,11,

11, 6,,

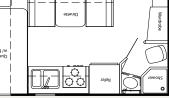
322

1642

3461

Pass Thru Storage







99 ML

89

3

Waste Water gal. Fresh Water gal. Exterior Height 10,11 ..7 .61 Exterior Length Hitch Carrying Capacity 7774 Shipping Weight 3104 **JM 981**

LPG Capacity lbs.

Grey Water gal.

storage and have even more the large lighted front pass thru outside. Simply store the table in make it is easy to dine inside or table in the 189ML and 199ML décor. The standard removable here is our 189ML in Harvest this weight category. Shown offer over our competition in just the beginning of what we refrigerator, 15" TV, and this is size sofa, 6 cu. ft. double door interior height, 8 ft. wide, a full comes standard with a 78" small and unlivable. The Express

weight trailer. them in a compact, super lite the essentials and more and put road today. We have taken all by almost all vehicles on the lbs the Express can be towed models weighing less than 3500 Super Lite. With all of our needs has inspired the Express meet these vehicle owners' efficient engines, the drive to ratings and smaller, more fuel today having reduced tow With many vehicles on the road



