## SUNSET RAIL BY CROSS BORDS





**C**noss/Ronos



Sunset Trail travel trailers and fifth wheels utilize aluminum framing for light-weight towing. Every Sunset Trail passes a comprehensive 96-point inspection before it ever leaves the factory.


The Sunset 27RE fifth wheel features a large 42"x 92" U-shaped dinette, a designer sofa and rear entertainment center.

The deluxe innerspring mattress is a standard feature in all Sunset Trail products.











Bricktone Red



Foliage



Designer fabrics enhance the beauty of the Tuscan Ash wood throughout every Sunset Trail floor plan.

The Sunset Trail 32KS (Kids Suite) features a sofa, two flip-up bunks, a dinette, built-in toy boxes and a large entertainment center. Even on a family vacation, the kids can feel like they have their own room.







### Trailair Equa-Flex™ Equalizer suspension ensures a Theirs smoother ride, more stable towing and improved coach and vehicle safety. On broken pavement at 55 mph, Equa-Flex™ reduced G-force up to 89% (360Hz) at the trailer frame. It's the

### SUNSET TRAIL

#### **Construction Standards**

- 1. One-piece rubber roof with 12 yr. manufacturer's warranty
- 2. 3/8" walkable plywood roof decking
- 3. 16" OC roof rafters
- 4. R-7 spun fiberglass sidewall insulation
- 5. Radius blocks
- 6. Lamilux fiberglass exterior
- 7. 16" OC aluminum sides, front & back
- 8. Gravel shield
- 9. 30" Radius entry door
- 10.13,500 BTU ducted A/C \*
- 11. 6", 8" or 10" I-beam frame (varies by model)
- 12. 16" OC aluminum floor joists
- 13. R-7 Fiberglass floor insulation
- 14. 5/8" Lightweight tongue and groove plywood floor decking
- 15. Linoleum throughout (carpet in front of the slides)
- 16. Fully enclosed underbelly with heated tanks and gate valves
- 17. 4" x 4" Bumper for sewer hose storage
- 18.14" Radial tires with white spoke rims

#### **Exterior Standards**

- 19. Large capacity cargo storage
- 20. Tinted windows
- 21. Large entry assist handle \*
- 22. Patio awning \*
- 23. 43" x 43" Fun door (bunk models)
- 24. A-frame free of LP bottles good place for bike rack
- 25. Battery tray

Black tank water flush

F7 lube hubs

Dual 30 LP bottles

Laundry chute

#### **Dependability that Lasts**

What our competitors don't want you to see! Our aluminum frames are bolted not welded. This makes them much stronger and gives them a longer life. Poorly welded frames come apart and are costly to fix.

ultimate rough road remover!

### SUNSETTRAIL

### Sunset Trail Warranty

Every CrossRoads product is backed by one of the industry's best warranty plans. For details, please visit our website at www.crossroadsrv.com.

We invite you to compare our quality, value, service program, and warranty plan with those of our competition. You'll find we are unsurpassed in all four.





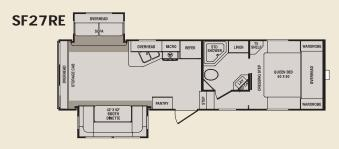
In the bunkhouse models, ample daytime storage converts to folddown bunks for 6-8 people at night



LP bottles are conveniently stored away allowing space for bike racks or other sports equipment on your Sunset Trail's exterior

#### FIFTH WHEELS







#### TRAVEL TRAILERS

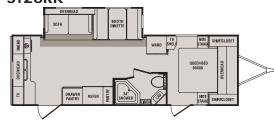
#### ST19CK



#### ST24BH



#### ST26RK



Specifications	SF26RL	SF27RE	SF29BH	ST19CK	ST24BH	ST26RK
Dry Weight	6344	6919	6774	3853	4641	5366
Carrying Capacity	4386	3776	4061	2354	2281	1756
Hitch Weight	1255	1220	1360	455	540	740
Axle Weight	5089	5699	5414	3398	4101	4626
Exterior Length	28' 11"	30' 5"	31' 11"	23' 1"	27' 9"	29' 7"
Ext. Height with AC	12' 1"	11' 11"	12' 1"	10' 2"	10' 2"	10' 10"
Tire Size	225/75R15D	225/75R15D	225/75R15D	205/75R14C	205/75R14C	205/75R14C

# FLOOR PLANS

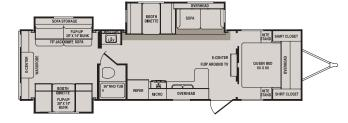
#### ST27RB



#### ST29RL



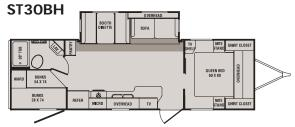
#### ST32KS





Pass-through cargo storage provides easy access from both sides of the exterior, and is accessible under the queen bed









ST27RB	ST28BH	ST29FK	ST29RL	ST30BH	ST31QB	ST32KS
4998	6359	5689	5776	5438	5794	6808
2104	798	1628	1366	1909	1378	3924
720	775	935	760	875	790	1190
4278	5584	4754	5016	4473	5004	5618
30' 2"	32' 11"	32' 9"	33' 5"	31' 7"	34' 2"	35' 11"
10' 10"	10' 10"	10' 10"	10' 10"	10' 10"	10' 10"	10' 10"
205/75R14C	205/75R14C	205/75R14C	205/75R14C	205/75R14C	205/75R14C	225/75R15D

#### Fifth Wheel Tanks

- Fresh water capacity 40 gallons
- Black water capacity 40 gallons
- Grey/galley capacity 40 gallons

#### Travel Trailer Tanks

- Fresh water capacity 40 gallons
- Black water capacity 40 gallons
- Grey/galley capacity 40 gallons (except ST29FK = 80 gallons) (except ST26RK = 80 gallons)

### Standards & Options susset



#### Living Room Standards

- Dinette booth with drawers underneath (varies by model)
- Jackknife style sofa (most models)
- Surround-sound stereo system with ceiling mount speakers
- Flush floor slide-out with large dinette window
- Satellite prep: LCD TV mounting bracket
- TV antenna

#### Kitchen Standards

- Waste basket cabinet (most models)
- Tuscan ash arched cabinet doors (Manufacturer's lifetime limited warranty)
- Brushed nickel pulls
- Tuscan ash drawer fronts with metal roller guides
- Jamocha self-edge countertop
- Pantry cabinet (most models)
- Knife rack
- Black microwave above range
- Black range with oven
- 6 cu. ft. Double door refrigerator with raised Tuscan ash panels
- Stainless steel color sink with sink cover
- · Switch key cabinet

#### Bedroom Standards

- 2 Night stands
- Deluxe innerspring mattress
- · Lift-up bed with gas struts for extra storage
- TV shelf & hookup
- Laundry chute to cargo storage
- · Headboard in master bedroom

#### Bathroom Standards

- Power vent
- · Handheld shower head with hose
- White shower/tub with surround (varies by model)
- Corner shower with surround & glass door (varies by model)
- White foot flush toilet

#### Décor Standards

- · Tuscan ash finish throughout
- · Beige residential grade carpet
- · Linoleum in kitchen, bed and bath
- Brushed nickel hardware & fixtures throughout
- · Accent lighting throughout
- Night shades throughout
- · Window treatments throughout

#### Convenience Package Standards

- Microwave
- Range with oven
- Tuscan ash arched kitchen doors
- · Double door refrigerator
- Tub surround
- TV antenna
- 6 Gallon gas/electric water heater with DSI
- Swing-out assist handle
- Awning
- Extra storage / drawers under bed
- Extra storage / drawers under dinette
- CD/DVD Surround-sound system
- 13.500 BTU A/C

#### Popular Options

- Slide-out awnings
- · Rain sensor fans
- Spare tire & carrier
- Stabilizing jacks (4)
- Aluminum wheels
- 15,000 BTU A/C
- 10 Gallon gas/electric water heater with DSI
- Upgraded insulation
- · Outside shower
- 19" LCD TV
- Free-standing dining room table & chairs
- Carpet in bedroom
- Swivel rocker (varies by model)
- Air mattress hide-a-bed sofa (varies by model)
- 8 cu. ft. Refrigerator
- · Bi-fold range cover
- · Skylight over tub
- Roof ladder

See a complete list of options on the CrossRoads web site!



Thor Industries' strong financial position and industry leadership are your assurance that we will be here to serve you for years to come.

Your Local Dealer



