2009 Access®



WINNEBAGO

50 years on the road

Since the first Winnebago RV rolled off the assembly line 50 years ago, the RV lifestyle has grown from a curiosity to a phenomenon. We're proud to have led the way with innovative products, quality construction and a passion for customer satisfaction. Join all of us in the extended Winnebago Industries family as we celebrate 50 years of travel, tailgates and extended weekends.





CINNAMON GLAZE METALLIC



50 YEARS ON THE ROAD

Interior Decor

Choose from three fabric selections with Sierra Maple cabinetry and satin nickel hardware.


MAIN	ULTRA LEATHER	BEDSPREAD	
1.94	ACCENT	CARPET	



BEECHNUT WITH AVAILABLE PUTTY ULTRALEATHER[™]



COPPER RIDGE WITH AVAILABLE BRIARWOOD ULTRALEATHER



SILVER ICE WITH AVAILABLE PUTTY ULTRALEATHER



SIERRA MAPLE

SMARTSPACE titanium TOUCH STAINLESS

IC Silver Ice with Sierra Maple

2009 Access®

Amazing adventures and memories await you in the get-up-and-go Winnebago Access? SmartSpace[™] design makes the most of the available space for an extremely versatile motor home with plenty of storage. Customize your Access with an available interior upgrade package that includes Titanium Touch[™] stainless refrigerator door inserts, glass cabinet door inserts and a range backsplash. Best of all, a surprisingly affordable price makes it easier than ever to own a new motor home. Find yourself in a 2009 Winnebago Access this year.

-

Marriel and soften

Ready to move.

Choices in floorplans and features make it easy to find an Access that perfectly fits your traveling needs. An overhead bunk comes standard with an available DVD player and wall-mounted 19" LCD TV that swings out for easy viewing. You can also choose an overhead entertainment center with a 32" LCD TV (NA 22B) and additional storage. Both TVs include a video selection system that allows you to watch a DVD on the bedroom TV. Add the home theater sound system for a DVD player, receiver, surround-sound speakers and a subwoofer (NA 22B).

The galley provides all the essentials for cooking a great meal, including a 3-burner range and a microwave oven. You can also choose to add an oven below the range for additional meal flexibility.

The Access is even easy to drive with available split-glass convex power mirrors and an available rearview monitor system.



The WEB icon designates a Winnebago Industries Key Feature. For further in-depth information and photos, use the drop-down menu or click on the 'Key Features' page at gowinnebago.com.






DINETTE The dinette quickly converts into a bed and provides plenty of additional underseat storage.



FULL-EXTENSION SLIDES Drawers extend fully for easy access and are sized to accommodate more items.



BEDROOM 29T and larger models provide the comfort and privacy of a master bedroom with a queen bed and wardrobe. The bathroom shower features a shower door that self cleans as it retracts (NA 31N).



TV The bedroom can be enhanced with an available 15" (24V, 29T, 31C and 31J) or 19" TV (31N) that can be taken outside and placed on the exterior TV bracket for viewing under the stars.



BUNK BEDS The 31 offers bunk beds and a rear bedroom with a queen bed and large wardrobe. Optional DVD players will have the kids looking forward to bedtime.



WEB TRUELEVEL The TrueLevel holding tank monitoring system uses sonar technology to read liquid levels from outside the tank. There are no probes to corrode or clog, just accurate readings time after time.



BATTERIES Add a second large-capacity Group 31 RV battery for a longer battery reserve and up to a 44% amp.-hour increase over last year's offering.



REAR STORAGE Carry large, bulky items in the rear storage trunk of the 29T and 31C. Part of the available accessory package, the rear storage compartment cover doubles as a folding table.

EXTERIOR STORAGE Carry wet gear or even keep drinks on ice in the recessed storage area with a convenient drain.



EXTERIOR TV MOUNT The available bedroom LCD TV can easily be taken outside and hung on the exterior mount.



Outdoor fun.

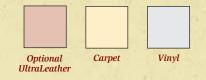
If packing light isn't your thing, you'll appreciate the Smart Storage[™] design of the Access. The 29T and 31C feature a large rear storage trunk with access from the rear and side so you can easily carry bulky items. For auxiliary power, the Access comes with a powerful Group 31 RV battery and can be equipped with a 4,000-watt Cummins Onan[®] MicroQuiet[™] generator.

An awning is available for relaxing in the shade and an exterior upgrade package can be added, which includes a rear ladder, rubber-tread steps and painted running boards. Stainless steel wheel liners are also available for extra flair. You can even extend your travel later into the season by choosing the heated drainage system.

2009 Access[®] Floorplans & Specifications

Dimensions shown are for sleeping space only and may vary due to styling differences. Dashed lines denote overhead storage areas. Floorplans and specifications are also available online at: gowinnebago.com

C Chevrolet Chassis



Weights & Measures	22B	24V	29T	31C	31J	31N
Length	23 ^{'A}	25' ^A /25' ^B /25'5" ^C	30'5 ^{"B} /30'10 ^{"C}	31'8" ^B /32'1" ^C	32'1" ^B	31'6" ^B
Exterior Height ¹	10'10"	10'11"	10'11"	10'11"	10'11"	10'11"
Exterior Width ²	8'5"	8'5"	8'5"	8'5"	8'5"	8'5"
Exterior Storage w/slideout ³ (cu. ft.)	NA	NA	80.3	79.6	33.1	28
Exterior Storage w/o slideout ³ (cu. ft.)	18.8	36.2	74.6	NA	NA	NA
Awning Length	11'6"	11'6"	14'	16'	10'6"	16'
Interior Height	6'8"	6'8"	6'10"*	6'10"*	6'8"	6'10"*
Interior Width	8'o"	8'o"	8'o"	8'o"	8'o"	8'o"
Freshwater Capacity w/Heater ⁴ (gal.)	33	42	42	42	42	34
Holding Tank Capacity - Black/Gray ⁴ (gal.)	32/39	39/29	41/41	41/41	30/39	47/45
LP Capacity ⁵ (gal.)	18	18	18	18	18	18
Fuel Capacity (gal.)	37	55	55	55	55	55
GCWR ⁶ (lbs.)	18,500 ^A	18,500 ^A /20,000 ^B /17,600 ^C	20,000 ⁸ /17,600 ^C	20,000 ⁸ /17,600 ^C	20,000 ^B	20,000 ⁸
GVWR (lbs.)	11,500 ^A	11,500 ^A /14,500 ^B /14,050 ^C	14,500 ⁸ /14,050 ^C	14,500 ⁸ /14,050 ^C	14,500 ⁸	14,500 ⁸
GAWR - Front (lbs.)	4,600 ^A	4,600 ⁴ /5,000 ^B /4,600 ^C	5,000 ⁸ /4,600 ^C	5,000 ⁸ /4,600 ^C	5,000 ^B	5,000 ⁸
GAWR - Rear (lbs.)	7,800 ^A	7,800 ^A /9,500 ^B /9,450 ^C	9,500 ⁸ /9,450 ^C	9,500 ⁸ /9,450 ^c	9,500 ^B	9,500 ⁸
Wheelbase	138" ^A	158" ^A /158" ^B /159 ^{"C}	190 ^{"B} /191 ^{"C}	220 ^{"B} /221 ^{"C}	220 ^{"B}	215 ^{"B}

* 6'4" rear

tional deout Room Dinette 42" x 73" Dinette 42" x 82" Queen Bed 1 Sofa/Bed 40" x 74"

Location fo

29T



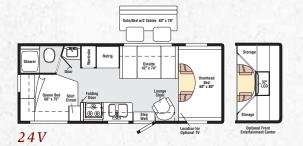




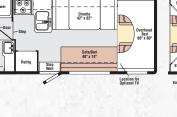




B Ford E450 Chassis









A Ford E350 Chassis

Chassis

- Ford[®] E350 chassis (22B & 24V)
- 255-hp 5.4L Super-Duty V8 SEFI engine
- TorqShift[™] 5-speed automatic transmission
- 115-amp. alternator
- Ford E450 chassis (29T, 31C, 31J & 31N)
- 305-hp 6.8L Super-Duty V10 SEFI engine
- TorqShift 5-speed automatic transmission
- 115-amp. alternator

4-wheel ABS

22B

ο

7-pin trailer wiring

Trailer hitch⁶: 5,000-lb. drawbar/350-lbs. max vertical tongue weight (Ford chassis)

Trailer hitch⁶: 3,500-lb. drawbar/350-lbs. max vertical tongue weight (Chevy[®] chassis)

Stainless steel wheel covers

29T 31C 31J 31N 24V **Optional Equipment** Ford E450 chassis 0 • 305-hp 6.8L Super-Duty V10 SEFI engine • TorgShift 5-speed automatic transmission • 115-amp. alternator Chevrolet[®] chassis 0 0 0 • 300-hp 6.0L Vortec[™] V8 engine 4-speed automatic transmission tow/haul mode switch • 145-amp. alternator Stainless steel wheel liners 0 ο 0 0 0

Cab Conveniences

Fabric cab seats w/armrests, lumbar support, multi-adjustable slide/recline

AM/FM radio/CD player

Cruise control

Tilt steering wheel

Power door locks

Sunvisors

ο

0

ο

Image: Constraint of the second se

Interior

Overhead bunk with foam mattress, ladder Privacy curtain Amplified TV antenna system Satellite system ready Pleated blinds in lounge, dinette and bedroom Systems monitor panel Roof vent(s) Vinyl floorcovering throughout (22B & 24V)

29T	31C	31]	31N	Optional Equipment
0	0	0	0	Upgrade Package: range backsplash, select overhead cabinet doors w/glass inserts, decorative light in dinette area, picture (29T & 31), range cover, Titanium Touch™ stainless finish refrigerator door inserts, sink covers (2), sofa throw pillows (2), bunk pillow shams w/pillows (2) on 31]
0	0	0	0	19" DC LCD TV w/DVD player and video selection system in front bunk area
0	0	0	0	Carpet in lounge and dining area
0	0	0	0	32" LCD TV w/DVD player and video selection system in front entertainment center
0	0	0	0	Home theater sound system w/DVD player
0	0	0	0	Vinyl floorcovering throughout, excludes cab, stepwell and slide-out room

Galley

22B

0 0

0 0

0

0

0

0

Laminate countertops 2-door Norcold® refrigerator/freezer Microwave oven 3-burner range top w/storage below Vented range hood Mini blinds $\frac{92}{7} \stackrel{>}{\rightarrow} \frac{1}{5} \stackrel{\rightarrow$

Bedroom

Queen innerspring mattress (NA 22B) Bunk beds with foam mattresses and privacy curtain (31) 24V 29T 31C 31J **Optional Equipment** 15" DC LCD TV, removable 0 0 0 0 19" DC LCD TV, removable 0 8.5" LCD monitors (2) w/DVD 0 and headphones in bunks

Bath

Laminate countertop Retractable screen shower door (NA 31N) Flexible showerhead Powered roof vent Skylight Mini blinds



Exterior

Manual entrance step Rear mud flaps Rotocast compartments w/drain plug (29T & 31C) 22B 24V 16 ਜੂ **Optional Equipment** 0 o 0 Automatic entrance step 0 0 0 0 0 0 0 Patio awning 0 0 0 0

o o o o Accessory Package: rubber-tread stepwell, ladder, painted running boards, storage compartment cover (29T & 31C), storage compartment cover/folding leg table (29T & 31C)

Heating and Cooling System 13,500 BTU roof air conditioner

25,000 BTU low-profile furnace (22B & 24V) 30,000 BTU low-profile furnace (29T, 31C, 31J & 31N)

Electrical System

AC/DC load center, DC fuses, 120V AC circuit breakers, 45-amp. converter/charger Generator prep kit

25' 30-amp. power cord

Deep-cycle, Group 31 battery

Battery disconnect system

Auxiliary start circuit

Automatic dual battery charge control

22B 2⁴< 5 U 29T fε **Optional Equipment** 0 0 0 0 4,000-watt Cummins Onan® 0 0 MicroQuiet[™] gas generator Additional deep-cycle, Group 0 0 0 0 0 0 31 battery

Plumbing System

City water hook-up Water tank fill with lockable door Water pump 6-gallon water heater

	Winterization package: water heater bypass valve and siphon tube									
	TrueLevel [™] holding tank monitoring system									
	Ν	Manual dump valve								
	S	Sewer hose								
		LP tank								
	22B	24V	29T	31C	31)	S1N	Optional Equipment			
	0	o	o	0	0	0	Optional Equipment Heated electric drainage system 6-gallon water heater w/EMS			
	o	0	0	0	ο	0	6-gallon water heater w/EMS			

Safety

Seat belts

Dual airbags Child seat anchor

- LP. smoke and carbon monoxide detectors
- 10 BC fire extinguisher
- Ground fault interrupter
- High-mount brake lights

Warranty⁷

12-month/15,000-mile basic warranty,⁸ 36-month/36,000-mile limited warranty on structure,⁸ 10-year limited parts and labor warranty on roof skin⁸

- 1 The height of each model is measured to the top of the tallest standard feature and is based on the curb weight of a typically equipped unit. The actual height of your vehicle may vary by several inches depending on chassis or equipment variations. Please contact your dealer for further information.
- 2 Access floorplans feature a wide-body design over 96". In making your purchase decision, you should be aware that some states restrict access on some or all state roads to 96" in body width. Before making your purchase decision, you should confirm the road usage laws in the states of interest to you.
- 3 The load capacity of your motor home is designated by weight, not by volume, so you cannot necessarily use all available space when loading your motor home.
- 4 Capacities are based on measurements prior to tank installation. Slight capacity variations can result due to installation applications.
- 5 Capacities shown are tank manufacturer's listed water capacity (W.C.). Actual filled LP capacity is 80% of listing due to overfilling prevention device on tank.
- 6 Actual towing capacity is dependent on your particular loading and towing circumstances which includes the CVWR, GAWR, and GCWR as well as adequate trailer brakes. Please refer to the Operator's Manual of your vehicle for further towing information.
- 7 See separate chassis warranty.
- 8 See your dealer for complete warranty information.
- O Optional
- NA Not Available Not all items available in combination. See dealer for details

Winnebago Industries⁴⁰ continuing program of product improvement makes specifications, equipment, model availability, and prices subject to change without notice. Comparisons to other motor homes are based on the most recent information available at printing.

WINNEBAGO

Built by Winnebago Industries. Built to last.

Strong as Steel Appliances are secured

E-Coating Winnebago Industries employs an automotive-style dip tank process to

directly to embedded steel plates for

apply an advanced electrodeposition

coating on critical steel components

Thermo-Panel[®] Sidewalls Invented by

construction combines a fiberglass panel,

high-density, block-foam insulation and

aluminum support structures to create

some of the most durable, lightweight

Winnebago Industries, Thermo-Panel

for corrosion protection.

sidewalls in the industry.

Winnebago motor homes are built by Winnebago Industries, the company that defined motor homes. The company that built its reputation on quality construction. The company that transformed the motor home concept into a way of life.



Today, Winnebago Industries brings that reputation for quality and its 50-year history of RV innovation to the design and construction of WEB every motor home. It's all a part of SuperStructure," our exclusive system

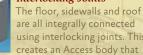
added safety.

of proprietary structural components that instills each motor home with improved strength and durability.

Solid Foundation Steel and aluminum truss work provides a solid, flat foundation for the floor and sidewalls. Winnebago Industries' engineers also take special care to distribute the weight of components to ensure proper handling and stability.



Interlocking Joints



using interlocking joints. This creates an Access body that

acts as a cohesive unit for improved strength and durability.

Attention to Detail Whether it's sending every Access through a high-pressure water tunnel to check for leaks or labeling individual wires and barcoding parts to save time and frustration during service, Winnebago Industries considers every detail to ensure your Winnebago motor home provides you with years of pleasure.





Fiberglass Roof The Access features a crowned, one-piece fiberglass roof, backed with a 10-year limited parts-and-labor roof skin warranty. Fiberglass offers superior strength, attractiveness and durability over the rubber roofs found on many competitive models which can chalk, streak and degrade over time. Fiberglass also provides increased puncture and tear resistance.



gowinnebago.com Visit us on the web for more info on all of our motor homes, the latest product updates and a host of web-exclusive content.



Take a Tour We're proud of our process, state-of-the-art facilities and the people who make Winnebago Industries number one. We invite you to visit our complex in Forest City, lowa, for a first-hand look at the dedication and technology behind every motor home we build.



Recognized Quality The Recreation Vehicle Dealer Association annually rates RV manufacturers and awards the Quality Circle award to manufacturers who provide exceptional products, service and support. Winnebago Industries is proud to be the only manufacturer to receive this award every year since its inception.

Committed to Service We back our motor homes with the industry's best service after the sale.

• 12-month/15,000-mile basic limited warranty • 36-month/36,000-mile warranty on structure • Standard 10-year limited parts-and-labor roof skin warranty Complimentary 24-hour roadside assistance program



- RV Technical Assistance Hotline - Emergency Trip Interruption - Nationwide Trip Routing

- RV Service Appointment Assistance - Emergency Message Service - Fee-Free Travelers Cheques

 TripSaver Fast Track Parts. TripSaver guarantees that in-stock warranty parts ship directly to your dealer within 24 hours. National dealer service network

WIT Club Winnebago owners are like family. Joining the Winnebago-Itasca Travelers is a great way to meet and travel with other Winnebago enthusiasts. Members enjoy:

Caravans and rallies

Local and state group activities

• RV travel benefits

For Sales and Service Information Contact:



NYSE listing: WGO

Printed in USA

Seat belts are your most important hookup. Always buckle up. © 2008 Winnebago Industries, Inc

