Journey®



50 years on the road

Since the first Winnebago Industries RV rolled off the assembly line 50 years ago, the RV lifestyle has grown from a curiosity to a phenomenon. We're proud to have led the way with innovative products, quality construction and a passion for customer satisfaction. Join all of us in the extended Winnebago Industries family as we celebrate 50 years of travel, tailgates and extended weekends.



SILVER BILLET



GRANITE



WINEBERRY



PLATINUM



ASPEN GOLD



50 YEARS ON THE ROAD

Interior Decor

Choose from three fabric selections and traditional or frameless cabinet styles with hidden hinges.

MAIN	ULTRA- LEATHER	BEDSPREAD	
		ACCENT	CARPET
		ACCENT	



ROUNDABOUT WITH AVAILABLE RAGWEED ULTRALEATHER™



COPPERFIELD WITH AVAILABLE TRUFFLE ULTRALEATHER



COURTYARD WITH AVAILABLE BRIARWOOD ULTRALEATHER



CONCERT

CHERRY



HONEY

CHERRY

BELMONT MAPLE



CONCERT CHERRY



4Y Copperfield with Honey Cherry

2009 *Journey*®

-

The 2009 Winnebago Journey[®] delivers with all the style, comfort and performance you expect from a diesel pusher. It starts with a Freightliner[®] XC chassis with a 29,410-lb. GVWR that lets you load up with gear for the weekend or weeks on end. A 350-hp Cummins[®] turbo-diesel engine with a 6-speed Allison[®] transmission delivers a power-packed performance wherever you travel. The SmartSpace[™] interior design makes the most of the available space with innovative features and amenities. If you like the feel and livability of a 40-foot floorplan, but desire a shorter length coach, look no further than the 34Y. Its full-wall slideout expands to create an incredible 325 square feet of living space. Make Class A diesel-pusher living your lifestyle with your very own Winnebago Journey.

Any way you want it.

Your Journey provides a welcoming atmosphere with accent rope lighting and your choice of traditional or frameless cabinetry.* Day/night pleated shades offer multiple degrees of light and privacy. For added thermal efficiency, dual-glazed, thermo-insulated windows provide improved climate control.

Enjoy a movie with the 37" LCD HDTV and home theater sound system with a CD/DVD player and 5.1 surround sound. The 37H and 39Z also include the option of a second LCD HDTV in the front overhead cabinets to give everyone a great viewing angle. A standard 2,000-watt inverter lets you enjoy your entertainment options without shoreline or generator power.

You'll also have plenty of options for stretching out, including the Rest Easy® sofa or the available Rest Easy theater seating with twin recliners that convert into beds.

* Frameless cabinetry is not available on the 34y or with Belmont Maple wood.



The WEB icon designates a Winnebago Industries Key Feature. For further in-depth information and photos, use the drop-down menu or click on the 'Key Features' page at gowinnebago.com.



LIVING ROOM Enjoy all the comforts of home in the Journey's large living area. Both the front and bedroom TVs come pre-wired for the available King-Dome[®] in-motion satellite system with dual LNBs that can receive satellite channels for two separate receivers.* * *Receivers not included. Not available in Canada.*



THEATER SEATING The available Rest Easy theater seating features matching recliners with a handy center console. The recliners easily convert into twin beds.




39Z The 39Z is available with twin UltraLeather Euro chairs.



Spacious.

The galley provides plenty of room to prepare a quick snack or an elegant meal with large Corian[®] countertops and matching sink and range covers that expand your preparation space. The Amana[®] range comes with three sealed burners while the 30["] microwave/ convection oven offers advanced cooking flexibility. A large sink with a pullout sprayer allows for faster cleanup.

Bountiful food storage can be found in the pullout pantry with adjustable shelving and a large four-door refrigerator/freezer. Dine in style in the BenchMark[®] dinette (NA 34Y) or the dining table/buffet that comes standard on the 34Y and is available on the 37H and 39Z.



RECYCLING CENTER Keep trash and recyclables separate in this hidden recycling center that pulls out for easy access.



DRAWERS Drawers are sized for maximum storage, hold tight with positive latches and open on full-extension slides for easy access.



WEB BenchMark⁻ The BenchMark full-comfort dinette converts into a bed, conceals additional storage under the seats and features the new Dream Dinette[™] table that allows you to adjust the table-top quickly and easily (NA 34Y).



SHOWER The spacious shower contains a shower seat and features elegant curved, textured doors. The showerhead features five settings and can be held in your hand.



Lush and large.

The 34Y takes bedroom comfort to a new level with dual slideouts and a standard king-size bed with the Ideal Rest[™] body-conforming mattress. It incorporates memory foam technology that molds to your body contours to provide perfect support in any sleeping position. An innerspring mattress is standard on the 37H and 39Z. All models offer the available Sleep Number[®] bed by Select Comfort[™] for independently adjustable firmness on each side of the bed. The bedroom also offers abundant storage for all of your clothes and bedding.



TV/STEREO A 26" LCD HDTV is positioned for the best viewing angle and an available stereo system with a CD/DVD player lets you drift off to sleep with your favorite music.



WASHER/DRYER Add the washer/dryer and enjoy the convenience of fresh laundry without the Laundromat.

Just drive.

The ergonomic dash is designed for driving comfort and features a tilt/telescope steering wheel that adjusts to your ideal driving position. A driver's-side light-filtering shade and power sunvisors provide protection from the sun.

A rearview monitor system and power mirrors with defrost come standard. You can also add a side-view camera system. It works in conjunction with the rearview monitor and activates with the turn signals for added peace of mind when backing and turning. Use the auxiliary lamps to guide your campground maneuvers at night.

The RV Radio[®] includes a CD player, weather band and an iPod interface connection. Upgrade to the available Sirius[®] satellite radio package for 130 digital channels and a complimentary six-month subscription.



A CONTRACTOR

KEYONE The KeyOne[™] system uses a single key to open the entrance, storage compartment and fuel-fill doors. For added convenience, lock and unlock the entrance door with the keyless remote.

The available GPgo[™] is a Winnebago Industries exclusive that offers the convenience of a powerful integrated Global Positioning System with the flexibility of a portable GPS. GPgo features a 7" touch screen and a handy remote. GPgo can also be viewed through the available color rearview monitor and includes a portable handheld unit so you can also use it in your tow vehicle or slip it in your pocket.





CAB SEATS The driver's seat includes six-way power adjustments, which can also be added to the passenger seat. A footrest lets the passenger stretch out and relax. Both seats come in soft UltraLeather with adjustable lumbar support and rotate to add flexibility to the living space.



Enjoy your travels.

Everybody loves the look of full-body paint and the view from the one-piece windshield, which come standard on every Journey. You can add a lower front protective mask to resist rock chips over time. A standard electric patio awning is perfect for sunny afternoon relaxation.

Connecting at the campground could not be easier. A complete service center with colorcoded labels and the QuickPort[®] service connection hatch make hookups a snap. You'll also enjoy the full-coach water filtration system and the standard exterior wash station for quick clean-ups. The QuickConnect[®] coupling valve ensures quick, clean connections to the dump site and a winterization package allows for hassle-free cold-weather storage.

You can also dry camp longer thanks to the added capacity provided by four deep-reserve Group 31 batteries.



WEB ONE PLACE[®] Frequently used switches, gauges and controls can all be found in the OnePlace[®] systems center.

GEN THE RET	ACLINE	POWER STATUS
100.002.000		WATER HEATER
ANT ANT		ALC COMP #2
21.111 4.80	A CONTRACTOR OF	FAN SPEED
2000 AM	LOAD METER	AEFRICERATOR
Distant.	by Thitelliter	POWER APPLIED

WEB **POWERLINE**[®] This energy management system monitors electrical usage and automatically cycles appliances on and off to prevent tripped campground circuit breakers.



WEB TRUEATR The Coleman[®]-Mach[®] cooling unit is located in the basement, eliminating condensation runoff and creating a lower vehicle profile. The heat pump takes the chill off cool mornings without starting the furnace.



WEB TRUELEVEL The TrueLevel holding-tank monitoring system uses sonar technology to read liquid levels from outside the tank. There are no probes to corrode or clog, just accurate readings time after time.



FREIGHTLINER

FREIGHTLINER XC CHASSIS

The Freightliner XC chassis was designed and built exclusively for this application with the smooth ride and performance you demand. The Freightliner service network is second to none with over 400 locations in the U.S. and Canada, many open 24/7.

- Sachs[®] shocks • 10,000-lbs. hitch⁶
- Infinitely adjustable tilt and telescoping steering wheel





The standard exterior entertainment center can be upgraded with a 32" TV, located in the sidewall for improved visibility, and a DVD player.

PASS-THROUGH STORAGE Large, pass-through compartments with side-hinged doors hold plenty of gear and their design lets you bring along larger, bulkier items. The rotocast compartments are durable and easy to clean.



THE LEADER AT EVERY TURN"

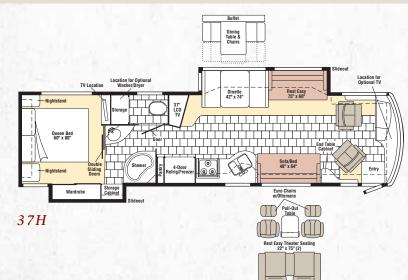
- - 29,410-lbs. GVWR
 - Cummins ISB 6.7L diesel engine
 - Touch pad shifter
 - 55° wheel cut
 - Allison[®] 3000 MH Series 6-speed transmission

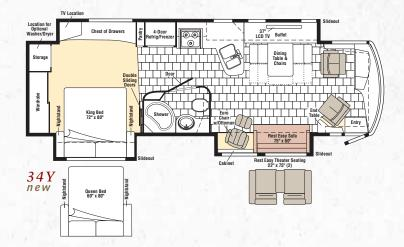
ENTERTAINMENT CENTER

2009 Journey[®] Floorplans & Specifications

Dimensions shown are for sleeping space only and may vary due to styling differences. Dashed lines denote overhead storage areas. Floorplans and specifications are also available online at: **gowinnebago.com**

Weights & Measures	34Y	37H	39Z
Length	34'7"	37'5"	39'1"
Exterior Height ¹	12'2"	12'2"	12'2"
Exterior Width ²	8'5"	8'5"	8'5"
Exterior Storage ³ (cu. ft.)	65.6	118.2	132.1
Awning Length	15'	18'	19'6"
Interior Height	7'2"	7'2"	7'2"
Interior Width	8'	8'	8'
Freshwater Capacity w/Heater ⁴ (gal.)	92	92	92
Holding Tank Capacity - Black/Gray ⁴ (gal.)	57/81	64/66	64/75
LP Capacity ⁵ (gal.)	28	28	28
Fuel Capacity (gal.)	90	90	90
GCWR ⁶ (lbs.)	39,410	39,410	39,410
GVWR (lbs.)	29,410	29,410	29,410
GAWR - Front (lbs.)	10,410	10,410	10,410
GAWR - Rear (lbs.)	19,000	19,000	19,000
Wheelbase	208"	242"	262"



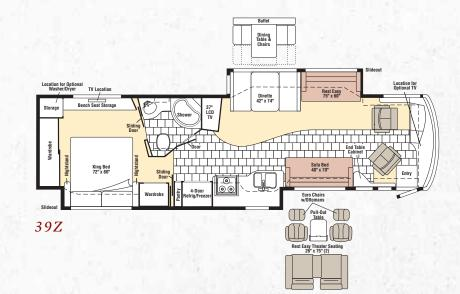


Standard

UltraLeather

Optional UltraLeather Carpet

Vinyl Tile



Freightliner[®] XC Chassis

350-hp Cummins® ISB XT 6.7L turbo-charged diesel engine

Rear radiator

Allison® 6-speed electronic 3000 MH transmission

NeWay[®] front and rear air suspension

160-amp. alternator

Engine exhaust brake

4-wheel ABS

Automatic hydraulic leveling jacks

7-pin trailer wiring

 $\textbf{Trailer Hitch}^{6}:$ 10,000-lb. drawbar/500-lb. maximum vertical tongue weight

Stylized aluminum wheels

Cab Conveniences

Cab seats w/armrests, lumbar support, multi-adjustable slide/recline/swivel

Power driver's seat

Passenger seat w/footrest

RV Radio[®]: AM/FM stereo, CD player, weather band and 2 remotes

Cruise control

Powered step-well cover

Powered sunvisors

Defroster fans

Driver and passenger window shades

Chassis/house battery radio power switch

Tilt/telescoping steering wheel

Map lights

Keyless entry

Rearview Monitor System: black/white monitor w/single camera and 1-way audio

C.B. wire prep

0

Auxiliary start circuit

Slider cab windows w/screen

[▶] [™] [™] [™] Optional Equipment

 0
 0
 Power passenger seat w/footrest

 0
 0
 0
 Alpine® GPgo™ GPS on-the-go navigation system (requires color monitor system)

0 0 0 Multi-disk CD changer w/remote

- O O O Sirius[®] satellite radio w/6-month paid subscription and iPod interface cable connector
- 0 0 0 Side-view camera system

0 0 Color monitor system w/rear and side cameras, 1-way audio

Interior

37" LCD HDTV

Home Theater Sound System: amplifier, AM/FM stereo, CD/DVD player, receiver, 5 speakers and subwoofer

Satellite system ready

- Video selection system Cab wraparound curtain
- Mini blinds (galley and bath)

Day/night pleated shades (lounge, dinette and bedroom)

OnePlace[®] systems center

Dual-glazed/thermo-insulated/flush-mounted windows

Rest Easy[®] single-control multi-position lounge

k k ∞ Optional Equipment

0 0 0 Washer/dryer combo

0 0 King-Dome® HD-ready in-motion satellite dish w/dual LNB (front and bedroom)

O O King-Dome automatic satellite dish w/dual LNB (front and bedroom)

o o 26" LCD HDTV (front)

0 0 0 Rest Easy single-control multi-position lounge w/UltraLeather™

0 0 Rest Easy dual-control multi-position lounge w/UltraLeather

Gallev

ο

0

0

Corian[®] countertops

4-door refrigerator/freezer w/icemaker

Microwave/convection oven w/vented range fan

3-burner Amana® range top w/storage below

Corian range and sink covers

Filtered cold water faucet

Bedroom

26" LCD HDTV

Innerspring mattress (37H & 39Z)

King-size Ideal Rest[™] body-conforming memory foam mattress (34Y)

[№] [№] [№] Optional Equipment

- 0 0 0 Sleep Number® bed
- o o Stereo System: AM/FM stereo, CD/ DVD player, alarm clock, iPod/MP3 input, headphone jack
 - Queen bed w/innerspring mattress

Bath

0

Corian countertop Handheld showerhead

Exterior

Entertainment Center: AM/FM stereo w/CD player, remote, radio antenna, DC and AC receptacles

Plumbing System w/QuickPort

Service Center: pressurized city water hook-up w/diverter

fill, drain for fresh water, drainage valves, exterior wash

station w/pump switch, holding-tank flushing system,

Winterization Package: water heater bypass valve and

& OuickConnect[®]

10-gallon water heater w/motoraid

Full-coach water filtration system

Heated holding tank compartment

LP, smoke and carbon monoxide detectors

12-month/15,000-mile basic warranty,8 36-month/36,000-

mile limited warranty on structure, 10-year limited parts-

The height of each model is measured to the top of the tallest

standard feature and is based on the curb weight of a typically equipped unit. The actual height of your vehicle may vary by several

inches depending on chassis or equipment variations. Please contact

Journey floorplans feature a wide-body design - over 96." In making

your purchase decision, you should confirm the road usage laws in

The load capacity of your motor home is designated by weight, not by volume, so you cannot necessarily use all available space when

Capacities are based on measurements prior to tank installation.

Capacities shown are tank manufacturer's listed water capacity

Slight capacity variations can result due to installation applications

(W.C.). Actual filled LP capacity is 80% of listing due to overfilling

Actual towing capacity is dependent on your particular loading and

as well as adequate trailer brakes. Please refer to the Operator's

Winnebago Industries'® continuing program of product improvement makes

specifications, equipment, model availability, and prices subject to change

without notice. Comparisons to other motor homes are based on the

Manual of your vehicle for further towing information.

See your dealer for complete warranty information.

Not all items available in combination. See dealer for details.

towing circumstances which includes the GVWR, GAWR, and GCWR

your purchase decision, you should be aware that some states restrict

access on some or all state roads to 96" in body width. Before making

Child seat anchor (dinette)

10 BC fire extinguisher

Ground fault interrupter

High-mount brake lights

and-labor warranty on roof skin8

your dealer for further information.

the states of interest to you

loading your motor home.

prevention device on tank.

See separate chassis warranty.

most recent information available at printing.

5

8

O Optional

NA Not Available

Warrantv⁷

TrueLevel[™] holding-tank monitoring system

10' sewer hose, lights

siphon tube

LP tank

Safety

Seat belts

Amplified TV antenna system

Electric patio awning w/wind sensor and remote

KeyOne[®] lock system

Lighted storage compartments

Rotocast compartments

Automatic entrance steps

Ladder

Full-width mudguard

Electric mirrors w/defrost and integrated turn signal

[★]∰ [™] Optional Equipment

- O O Entertainment Center: 32" TV, AM/FM stereo, DVD player w/remote, radio antenna (NA w/frameless cabinetry)
- 0 0 0 Folding step ladder
- 0 0 0 Electric entrance awning
- 0 0 0 Lower front protective mask

Heating & Cooling System

TrueAir® residential central air conditioning w/heat pump

40,000 BTU furnace

Powered roof vent (bath and galley)

Electrical System w/QuickPort®

Service Center: lighted, cable input, power cord, shoreline/generator automatic changeover switch, portable satellite hookup

50-amp. power cord

2,000-watt inverter/charger w/remote panel

8,000-watt Cummins Onan[®] Quiet Diesel[™] generator

Optional Equipment

Generator automatic start system

4 deep-cycle Group 31 marine/RV batteries w/slideout tray

Battery disconnect system (coach and chassis)

PowerLine[®] energy management system

Automatic dual battery charge control

Chassis battery charger/maintainer

Solar panel battery charger

39Z

34V 37H

0 0 0

WINNEBAGO

Built by Winnebago Industries. Built to last.

Strong as Steel Appliances are secured

safety. Windshields are also mounted in

designs use a rubber gasket to mount the

E-Coating Winnebago Industries employs

an automotive-style dip tank process to

apply an advanced electrodeposition

coating on critical steel components

Thermo-Panel* Sidewalls Invented by Winnebago Industries, Thermo-Panel

construction combines a fiberglass panel,

high-density, block-foam insulation and

aluminum support structures to create

some of the most durable, lightweight

windshield in fiberglass.

for corrosion protection.

sidewalls in the industry.

directly to embedded steel plates for added

steel with an automotive-style sealant; lesser

Winnebago motor homes are built by Winnebago Industries, the company that defined motor homes. The company that built its reputation on quality construction. The company that transformed the motor home concept into a way of life.



Today, Winnebago Industries brings that reputation for quality and its 50-year history of RV innovation to the design and construction of WEB every motor home. It's all a part of SuperStructure,[®] our exclusive system

of proprietary structural components that instills each motor home with improved strength and durability.

Solid Foundation Steel and aluminum truss work provides a solid, flat foundation for the floor and sidewalls. Winnebago Industries engineers also take special care to distribute the weight of components to ensure proper handling and stability.



Interlocking Joints

The floor, sidewalls and roof are all integrally connected using interlocking joints. This creates a lourney body that

acts as a cohesive unit for improved strength and durability.

Attention to Detail Whether it's sending every Journey through a high-pressure water tunnel to check for leaks or labeling individual wires and barcoding parts to save time and frustration during service, Winnebago Industries considers every detail to ensure your Winnebago motor home provides you with years of pleasure.





Fiberglass Roof The Journey features a crowned, one-piece fiberglass roof, backed with a 10-year limited parts-and-labor roof skin warranty. Fiberglass offers superior strength, attractiveness and durability over the rubber roofs found on many competitive models which can chalk, streak and degrade over time. Fiberglass also provides increased puncture and tear resistance.



gowinnebago.com Visit us on the web for more info on all of our motor homes, the latest product updates and a host of web-exclusive content.



Take a Tour We're proud of our process, state-of-the-art facilities and the people who make Winnebago Industries number one. We invite you to visit our complex in Forest City, lowa, for a first-hand look at the dedication and technology behind every motor home we build.



Recognized Quality The Recreation Vehicle Dealer Association annually rates RV manufacturers and awards the Quality Circle award to manufacturers who provide exceptional products, service and support. Winnebago Industries is proud to be the only manufacturer to receive this award every year since its inception.

Committed to Service We back our motor homes with the industry's best service after the sale.

• 12-month/15,000-mile basic limited warranty • 36-month/36,000-mile warranty on structure Standard 10-year limited parts-and-labor roof skin warranty Complimentary 24-hour roadside assistance program



- Emergency Trip Interruption - Nationwide Trip Routing
- RV Technical Assistance Hotline - RV Service Appointment Assistance - Emergency Message Service - Fee-Free Travelers Cheques

 TripSaver Fast Track Parts. TripSaver guarantees that in-stock warranty parts ship directly to your dealer within 24 hours. National dealer service network

WIT Club Winnebago owners are like family. Joining the Winnebago-Itasca Travelers is a great way to meet and travel with other Winnebago enthusiasts. Members enjoy:



 Caravans and rallies Local and state group activities • RV travel benefits

For Sales and Service Information Contact:



NYSE listing: WGO

Printed in USA

Seat belts are your most important hookup. Always buckle up. © 2008 Winnebago Industries, Inc.







