big sky Limitless Luxury.

BIG SKY 10TH Chminetsary

10th Anniversary Edition

365REQ: MIDNIGHT MOUNTAIN: LIVING ROOM: SOLID HARDWOOD CABINETS **v**



365REQ: CURVED STAIRWAY ▼



Wide Open Spaces

Big Sky by Montana is a place of wide open spaces abounding in innovative features and fine furnishings. The curved stairwell in model 365REQ illustrates Big Sky's elegant residential design. Another unique feature is the 42" LCD TV that stores behind the fireplace cabinet when not in use and raises up for viewing using an electric lift mechanism.





340RLQ: KITCHEN | MIDNIGHT MOUNTAIN | OAK CABINETS ▼

KITCHEN STORAGE UNIT ▼





Culinary Delight

Big Sky's beautifully designed kitchen is equipped with all the modern conveniences of your home kitchen including a large 12 cubic foot refrigerator, 30" convection microwave, 22" oven and residentialsize cabinets for ample storage.

340RLQ: BEDROOM ▼

365REQ: BATHROOM ▼

Private Comfort

Awake to the blissful comfort of the Big Sky bedroom suite, enticing you to linger a while longer. With the bathroom on the same level, there are no steps to maneuver from bed to bath. A plush king size bed, spacious cedar-lined wardrobe, beautiful marbled shower, plus many extra amenities create the ambience of fine resort living.





340RLQ: GOLDEN VISTA: SOFA & DINETTE ▼



▼ 340RLQ: CORNER OFFICE



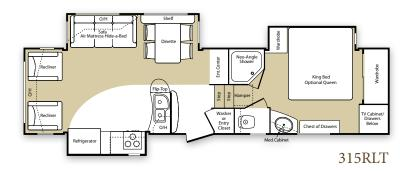
Endless Luxury

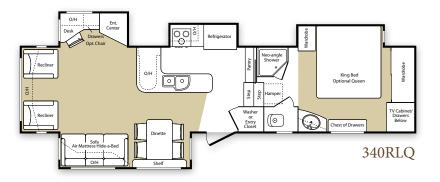
Big Sky's boundless innovation creates a spacious interior that enhances leisure living. The pedestal-free, wall-mounted dinette table provides unencumbered legroom for more comfortable dining, and the 32" HD LCD TV sits on a pull-out swivel tray for optimum viewing from wherever you're seated. These are just two of the many great features that propel Big Sky beyond the ordinary.



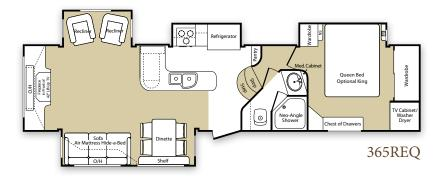


BIG SKY FLOORPLANS ▼









Specifications

| C A P A C I T I E S | 3 1 5 R L T | 3 4 0 R L Q | 3 5 0 R L Q | 3 6 5 R E Q |
|----------------------|-------------|-------------|-------------|-------------|
| Fresh Water Capacity | 66 | 66 | 66 | 66 |
| Waste Water Capacity | 43 | 43 | 50 | 50 |
| Grey Water Capacity | 86 | 86 | 93 | 93 |
| DIMENSIONS | 3 1 5 R L T | 3 4 0 R L Q | 3 5 0 R L Q | 3 6 5 R E Q |
| Exterior Length | 34' 8" | 38' 10" | 38' 10" | 38' 4" |
| Exterior Width | 8' | 8' | 8' | 8' |
| Height—Top of A/C | 12' 9" | 12' 9" | 12' 9" | 12' 9" |
| Tire Size | 235/85R16E | 235/85R16E | 235/85R16E | 235/85R16E |
| W E I G H T S | 3 1 5 R L T | 3 4 0 R L Q | 3 5 0 R L Q | 3 6 5 R E Q |
| Shipping Weight | 11,460 | 13,315 | 12,520 | 13,065 |
| Carrying Capacity | 3,095 | 3,220 | 3,675 | 3,385 |
| Hitch Weight | 2,555 | 2,535 | 2,195 | 2,450 |

CONSTRUCTION FEATURES THAT MAKE THE DIFFERENCE **V**

Roof R-14

- 1. Rear Ladder
- 2. Vented Attic
- 15,000 BTU A/C 3.
- One-Piece EPDM Rubber Roof with 12 Year Warranty 4.
- Aluminum Radius Roof Transition Molding 5.
- 3/8" Roof Decking 6.
- 7. Fiberglass Insulation
- Wire Harness 8.
- Aluminum Wrapped A/C Duct 9.
- 10. Ceiling Decking with Vinyl
- 11. 5" Fabricated Galvanized Steel Truss Rafters on 16" Centers

Sidewalls R-9*

- 12. Fold-Away Grab Handle
- 13. 30" x 74" Entry Door with Window
- 14. 2" Welded Aluminum Wall Studs
- 15. Interior Decorator Board
- 16. Electro-Galvanized Sheet (EGS) Metal Backing Strips
- 17. High Density Solid Block Insulating Foam
- 18. Second Layer 1/8" Luan Board with Seams Staggered
- 19. 1/8" Luan Board
- 20. Gel-Coated Fiberglass
- 21. Heavy Duty Insulated Baggage Doors
- 22. Exterior Convenience Center
- 23. Aluminum Wrapped Electric Patio Awning
- 24. Scare Light
- Fiberglass Front Cap with Improved Turning Radius 25 and Hitch Vision™
- 26. Side-Mounted Hydraulic Selector Valves

*CNC Machined Sidewalls for Precision Fit and Finish



Cheat The Wind

Big Sky's new aerodynamic front cap provides more stable, fuelefficient towing.

MOR/ryde[®] Suspension ►

This unique suspension system reduces road shock by 30% for a smoother, more comfortable ride.

- Floor R-21 27. Rear Accessory Hitch
- 28. Electric Rear Jacks
- 29. DARCO Wrapped Main Floor Moisture Barrier
- 30. Astro-Foil Insulation (97% Heat Reflection)
- 31. Fiberglass Insulation
- 32. One-Piece Fluted Polypropylene Fully
- Enclosed Sub-Floor 33. 3" Large-Capacity Heat Duct

- 34. Heavy Duty 8-Lug Wheels with Dexter E-Z Lube® Axles
- 35. MOR/ryde[®] Suspension
- 36. Enclosed and Insulated Water Lines
- 37. Powder-Coated 10" Steel "Rolled" I-Beam
- 38. Residential Linoleum
- 39. Full Radius-Wrap Aluminum Enclosure
- 40. 3" Welded Aluminum Floor

- 41. Drop-Frame Chassis Design with Flat Floor Storage
- 43. Easy Access Adjustable Snap Jack Pins
- 44. 5/8" Seamless Floor Decking

- 42. LP Bottle

- 45. Residential Rebond Carpet Pad
- 46. Residential-Grade Carpeting with Stain Protectant
- 47. Extended Hitch Pin





Big Sky is zero degree tested and approved for four-season living so you can enjoy your Big Sky fifth wheel year-round.

- Vented attic
- Enclosed heated dump valves
- Enclosed heated holding tanks
- Insulated water lines along furnace duct
- Digital thermostat
- Heated toilet room
- Arctic insulation package with higher R-values
- Enclosed low point drain shut-off valves
- Easy Set Remote Control System

The control is in your hands with the convenient Easy Set Control System. *Control the rear and front jacks, electric awning, hydraulic slide-out,* and patio scare lights all from your remote control key chain!

*Now includes dual switch technology for operation with or without remote control!



| \mathbf{S} |
|--------------------|
| 5 |
| 4 |
| \cap |
| Ĭ |
| H |
| λ. |
| H |
| \bigcirc |
| |
| Ś |
| \mathbf{r} |
| \mathbf{z} |
| \square |
| RL |
| |
| 4 |
| \square |
| \leftarrow |
| \mathbf{A} |
| \triangleleft |
| F |
| ST |
| |
| \succ |
| $\mathbf{\dot{N}}$ |
| |
| |
| () |
| $\mathbf{\Xi}$ |
| |
| |
| |

| EXTERIOR | |
|---|------------------|
| "Big Sky" full painted graphics | 0 |
| "Big Sky exterior paint and graphics | Р |
| Aerodynamic front cap with Hitch Vision™ | Р |
| Welded, totally aluminum-framed walls, floors and slide-outs | v |
| 5" galvanized stamped steel roof rafters | v |
| 2" laminated, gel-coated Filon™ sidewalls with dual layered luan (R-9) | \$ |
| Arctic Insulation Package: <i>R-14 roof and R-21 floor</i> | Р |
| Vented attic | Р |
| Insulated radius baggage doors with inside fasteners | S |
| Radius wrap lower walls | S |
| Seamless, one-piece underbelly enclosure | 10^{th} |
| Heated, enclosed and insulated water lines, dump valves and holding tanks tested for 0° usage | \$ |
| Seamless, one-piece 5/8" Dynaspan™ floor decking | S |
| "Wide Stance" front jack legs with adjustable snap jack pins | \$ |
| Rear accessory hitch | v |
| Rear roof ladder | v |
| Rear back-up lights | S |
| (2) patio scare lights on separate switches | v |
| MOR/ryde® rubber suspension system | S |
| Dexter E-Z Lube® axles | Р |
| Heavy duty 8-lug wheels | S |
| Brand name 16" steel belted radial tires | S |
| Undermount spare tire and carrier | v |
| Deep tint safety glass windows | Р |
| 30" wide entry door | s |
| Fold away entry handle | v |
| Enormous drop frame pass through storage compartment with flush floor and no stain Congoleum® | 10 th |
| Enormous front storage compartment with double doors and hooks for power cord and water hose (over 142 cubic feet of total exterior storage) | 10 th |
| 110v and 12v outlets with cable/satellite hook-up in pass through storage compartment | S |
| Slide topper awning package (double slides) | 0 |
| Slide topper awning package (triple slides) | 0 |
| Slide topper awning package (quad slides) | 0 |
| High gloss gel coated fiberglass exterior | v |
| Dual pane safety glass windows | 0 |

| MOR/ryde® hitch pin | 0 | Raised hardwood front refrigerator panels | |
|---|------------------|--|--|
| Aluminum wheels | V | High output range with automatic ignitor | |
| INTERIOR | | Range cover | |
| 32" HD LCD TV with pull-out swivel tray (42" | 10 th | 22" oven with broiler | |
| HD LCD TV with electric lift on "Big Sky" rear entertainment model) | | BATHROOM | |
| FM/CD/DVD player with 5.1 surround sound | v | Marbled shower with adjustable pewter shower head and soap holder | |
| Digital TV antenna with booster | V | Skydome over shower | |
| Air mattress hide-a-bed with wood trim | Р | Corian [®] bathroom lavatory top, oversized one- | |
| (2) designer recliners with wood trim | Р | piece molded sink and backsplash | |
| Soft touch leather recliner IPO cloth | 0 | Single lever faucet | |
| 2nd soft touch leather recliner IPO cloth | 0 | Adult height vanity with large base cabinet | |
| Soft touch leather sofa IPO cloth | 0 | Bright decorative vanity light | |
| Hardwood stiles, cabinet doors and end panels | | Residential-style medicine cabinet | |
| with hidden hinges and pewter hardware, "Big Sky" designer slide room facia, crown molding | 10 th | Porcelain toilet with foot pedal flush | |
| at ceiling and accent trim on interior window frames. | | Heated commode room with 12v exhaust fan | |
| Residential full extension steel drawer guides | s | Neo-angle shower IPO garden tub | |
| High density residential carpeting | S | BEDROOM | |
| 7 lb. Rebond carpet padding | S | Single level bedroom/bathroom suite | |
| Designer linoleum kitchen floor and entryway | S | Over stuffed duvet bedspread with (2) pillow | |
| True flush floor main slide rooms in living area | | shams Residential-sized chest of drawers with hidden | |
| with R-14 floor insulation | S | storage compartment | |
| 6' 3" extra tall main slide rooms with 15" tall, 14" deep overhead cabinets in living area | S | 20" digital bedroom TV with DVD, built-in cabinet and cable/satellite hook-ups | |
| Blackout day/night shades | 10 th | Deluxe queen (60" x 80") pillowtop innerspring mattress | |
| Pewter hardware and lighting package | S | Bedside nightstand shelves | |
| Ceiling fan with light kit | Р | Dual reading lights over bed | |
| Computer work station with data port and electrical outlet (most models) | S | Spacious cedar lined front wardrobe with 12v light and 110v outlet near the head of the bed | |
| High-back desk chair | 0 | "Shoe Closet" storage area in front wardrobe | |
| Sofa table and end table with pewter lamp | v | Hidden safe under bed | |
| Electric fireplace | Р | King size bed (72" x 78") with innerspring | |
| Recessed halogen lights in ceiling and under cabinets | Р | mattress | |
| KITCHEN | | UTILITIES | |
| Dupont [™] Corian [®] countertop and sink with oversized bowls and pull-out faucet with sprayer | 10 th | Easy Set Remote Control System: remote control electric rear stabilizer jacks, remote control electric front jacks, remote control $A & E^{\text{TM}}$ 12v power | |
| (2) Flush mount Dupont [™] Corian [®] sink covers | Р | awning, remote control hydraulic slide-outs, remote | |
| Wall mounted pedestal-free table with wall cabinet and (4) dinette chairs | Р | <i>control patio scare light.</i> Hydraulic selector valves | |
| Free standing dinette chairs with plush upholstery and storage in the seats | s | Central Exterior Convenience Center: 12v light, outside shower, No-fuss Freezeguard™ winterizing | |
| Wide, deep drawers | S | kit, black tank flush, enclosed low point drains, city water connection, power tank fill, RG-6 cable/ | |
| Residential-size overhead cabinets | S | satellite hook-up | |
| 30" OTR convection microwave | Р | 35,000 BTU furnace with automatic ignition and high capacity in-floor ducting | |
| 12 cu. ft. side-by-side four door refrigerator | Р | 15,000 BTU air conditioner with Quick Cool | |
| | | | |

| i | Raised hardwood front refrigerator panels High output range with automatic ignitor | V S | Wire and frame for 2 nd air conditioner with remote sensor in bedroom and digital dual zone thermostat | | |
|----|--|------------------|--|------------------|--|
| | Range cover | v | Washer/dryer prep | Р | |
| | 22" oven with broiler | S | 12 gal. DSI gas/electric water heater | Р | |
| | BATHROOM | | 80 amp Xantrex [™] XADC converter | 10 th | |
| 1 | Marbled shower with adjustable pewter shower | р | 50 amp service | v | |
| | head and soap holder | - | 50 amp detachable marine power cord | S | |
| | Skydome over shower | v | Generator pre-wire | 10 th | |
| | Corian [®] bathroom lavatory top, oversized one- piece molded sink and backsplash | 10 th | Systems monitor panel | S | |
| | Single lever faucet | s | Phone jack/data port | s | |
| | Adult height vanity with large base cabinet | s | Satellite/cable hook-up | v | |
| | Bright decorative vanity light | S | Roof mounted satellite system | 0 | |
| | Residential-style medicine cabinet | s | Carbon monoxide detector | S | |
| | Porcelain toilet with foot pedal flush | v | Fresh water capacity $= 66$ gal. | s | |
| | Heated commode room with 12v exhaust fan | s | Grey water capacity = 93 gal. | 10 th | |
| | Neo-angle shower IPO garden tub | 0 | Black water capacity = 50 gal. | 10 th | |
| Ľ | BEDROOM | | Ducted 2 nd 13,500 BTU A/C | 0 | |
| | Single level bedroom/bathroom suite | s | Wireless rear/back-up camera | 0 | |
| | Over stuffed duvet bedspread with (2) pillow shams | 10 th | Fantastic vent fan (locations vary) | 0 | |
| | Residential-sized chest of drawers with hidden storage compartment | s | Generator ready (Onan 5.5 kw specs.) | 0 | |
| | 20" digital bedroom TV with DVD, built-in | 0 | Onan Marquis Gold 5.5 kw LP generator | 0 | |
| | cabinet and cable/satellite hook-ups | 0 | Central vacuum | V | |
| í | Deluxe queen (60" x 80") pillowtop innerspring mattress | 0 | Whole coach water filtration system | Р | |
| | Bedside nightstand shelves | S | | | |
| | Dual reading lights over bed | Р | | | |
| | Spacious cedar lined front wardrobe with 12v light and 110v outlet near the head of the bed | Р | | | |
| Ľ. | "Shoe Closet" storage area in front wardrobe | S | | | |
| | Hidden safe under bed | v | | | |
| 1 | King size bed (72" x 78") with innerspring mattress | v | INTERIOR DECORS | | |
| | UTILITIES | | Golden Vista • Aspen Forest • Midnight Mount | ain | |
| | Easy Set Remote Control System: remote control electric rear stabilizer jacks, remote control electric front jacks, remote control A&E™ 12v power awning, remote control hydraulic slide-outs, remote control patio scare light. | 10 th | V=Value Package • P=Big Sky Premium Package 10 th = 10 th Anniversary Package S=Standard • O=Options | | |
| | Hydraulic selector valves | v | Standards and options subject to change without notice | | |
| | Central Exterior Convenience Center: 12v light, outside shower, No-fuss Freezeguard™ winterizing kit, black tank flush, enclosed low point drains, city water connection, power tank fill, RG-6 cable/ satellite hook-up | Р | | | |
| | | | | | |

S

Р

BIG SKY VALUE PACKAGE (V)

- High gloss gel-coated exterior walls and doors
- Electric fireplace
- Hydraulic selector valves • Wire and frame for ducted 2nd A/C with remote sensor
- and dual zone thermostat · Aluminum wheels
- Central vacuum
- King bed
- Sofa table and end table with pewter lamp
- · Fantastic vent fan in kitchen
- Central exterior convenience center
- Arctic insulation package tested and approved for zero degree usage
 - Hidden safe Range cover

• Vented attic • Dexter E-Z Lube® axles

• MOR/ryde® suspension

• Deep tint safety glass

• 15,000 BTU A/C with

• Ceiling fan with light kit

• Digital TV antenna with

• Deluxe porcelain toilet

Black tank flush

Skydome over tub

shoe storage and 12V light

• 12 cu. ft. 4-door refrigerator

· Whole coach water filtration

• 12 gallon DSI gas/electric

• 30" OTR convection

• Washer/dryer prep

windows

quick cool

booster

- · Fold away entry handle
 - Rear roof ladder

· Raised panel refer front

- (2) patio scare lights • Undermount spare tire
- and carrier • (2) flush mount sink covers
- 32" HD LCD TV with pull-out swivel tray
- Cedar lined front closet with

cabinets

- 19" digital flat screen bedroom TV • TV connection
- 110V and 12V outlets in basement

• Recessed halogen lights in

Marbled shower with

head and soap holder

ceiling and under overhead

adjustable pewter shower





Aluminum Wrapped A&E™ 12V Power Awning



30" Over-The-Range Convection Oven/Microwave



Pedestal Free, Wall Mounted Dinette Table with Built-In Wall Cabinet




Dimplex[™] "Wide View" 5,100 BTU Electric Fireplace



Hinges

"Big Sky" Crown Molding at Ceiling



Bathroom Door with "Big Sky" Designer Leaded Glass and Full Length Mirror

BIG SKY PREMIUM PACKAGE (P)

- "Big Sky" exterior paint and graphics • "Big Sky" aerodynamic front
- cap with Hitch Vision™ • Hardwood stiles, cabinet doors, and end panels with
- hidden hinges and pewter hardware • "Big Sky" designer slide
- room fascia • "Big Sky" crown molding
- trim at ceiling
- "Big Sky" accent trim on interior window frames
- Wall mounted pedestalfree dinette table with wall cabinet and 4 dinette chairs

water heater

microwave

system

- (2) designer recliners with wood trim
 - · Air mattress hide-a-bed with wood trim

10TH ANNIVERSARY PACKAGE UPGRADES (10TH)

- Enormous pass thru storage compartment with flush floor and no stain Congoleum®
- Double door front storage compartment with hooks for power cord and hose
- · Easy set remote control system: remote control electric rear stabilizer jacks and front jacks, remote control A&E[™] 12V power awning with aluminum wrap, remote control hydraulic slide-outs and remote control patio scare light
- Corian[™] kitchen countertops and sink Corian[™] desktop • Corian[™] dresser top and

• Leaded glass cabinet doors

• Upper and lower hardwood

crown molding on kitchen

night stands

converter

output

cabinets

- Blackout day/night shades • Over stuffed duvet bedspread • 80 amp Xantrex XADC
- Hidden storage in bedroom dresser • LG DVD/CD player with 5.1 surround sound and HDMI
 - Built-in washer/dryer closet organizer

Bathroom door with

length mirror

designer leaded glass and full

- Louvered washer/dryer closet door • Seamless 1-piece underbelly
 - · Larger grey and black tank capacities





12 Cubic Foot.

4 Door Refrigerator



36" Marbled Shower with Glass Enclosure







For Big Sky features, photos, floorplans, updates and more visit:

www.keystone-bigsky.com

Visit the Montana Owners' Club website, independently created and maintained by Montana fifth wheel owners, at

www.montanaowners.com

THE BIG SKY FOR ULTIMATE TOWABILITY

Big Sky's exclusive front fiberglass cap dramatically improves the overall turning radius by 30%, even while towed by short bed trucks! The top to bottom and side to side curvature of the front cap aerodynamically cuts through the air more efficiently, improves the tow vehicle's fuel economy and stabilizes the trailer.

> eystone RV Company

Your Big Sky dealer:

2642 Hackberry Drive Goshen, IN 46526 574-535-2100

Product information is as accurate as possible as of the date of publication of this brochure. Features, floor plans, and specifications are subject to change without notice. Please also consult Keystone's website at keystonerv.com for more current product information and specifications. Tow Vehicle Disclaimer: CAUTION: Owners of Keystone recreational vehicles are solely responsible for the selection and proper use of tow vehicles. All customers should consult with a motor vehicle manufacturer or their dealer concerning the purchase and use of suitable tow vehicles for Keystone products. Keystone disclaims any liability or damages suffered as a result of the selection, operation, use or misuse of a tow vehicle. KEYSTONE'S LIMITED WARRANTY DOES NOT COVER DAMAGE TO THE RECREATIONAL VEHICLE OR THE TOW VEHICLE AS A RESULT OF THE SELECTION, OPERATION, USE OF THE TOW VEHICLE. 06/08