



Setting the bar for Features, Function, Quality and Amenities is the Viking Camping Trailers. With sizes and models to fit the needs of all Camping Trailer enthusiasts, Viking is the clear choice for Today's discriminating Camper.





# Features You Can't Live Without









Optional Jensen AM/FM/Bluetooth Stereo with App Control and Int./Ext. Speakers (Std. on Legends, V-Trec and Hardsides)



**Exterior Utility Shelf** 

#### **◀** One-Piece Entry Door

The Clipper's one piece entry door features an extra large privacy panel that allows for finite adjustment for air and sunlight. (N/A 1706LS).







Optional Dometic® 3-Way Refrigerator



Dual Drive Dual Purpose Winch by Canimex




Scissor Style Stabilizer Jack



Optional Modular Cassette Potti with Electric Flush



## ....... erence THE VIKING Construction & Features Competitors Can't Match



VRX-14 Supreme Tent with storm cuff and tinted windows (No Stormcuff on LS Series)

Portable in/out dinette table










Automotive undercoat paint is applied to all floors and Polyflex woven moisture barrier laminated to all Viking bunks vs. exposed wood used on competitive product. Another exclusive feature setting Viking apart from the everyday Camping trailer.

"Glide-N-Lock" bed system is the only cable-supported bed system in the industry. Simply pull out the beds until they lock into place. No more awkward poles to contend with!



Goshen Stamping doublewide lifter post with limited lifetime warranty (N/A 1706 LS)



## Largest heating capacity of any folding camper.

 Optional 20M BTU Suburban® Furnace with forced air, electronic ignition and thermostat control.

## Wide Trac **Suspension** Better safety and stability on the road.

- Widest stance of any folding camper
- Improves towing safety and stability
- Stronger axle beams than most competitors

Viking Wide Trac -

Competitors -

• Steel frame with powdercoat protection

### **Dura Tuff Roof**

- A. One Piece Seamless Skin
- **B.** Dura Tuff Wood Protective Layer No one else includes the extra wood layer between the top skin and internal foam that provides stiffness and reduces the probability of damage due to hail, road debris, etc.
- C. Foam Roof Structure
- D. Steel Reinforced Wood Frame The roof is framed with steel supports to accept A/C on all models without extra reinforcement.
- Roof vent is placed off to the side so the A/C can be center-mounted without having to remove the vent. This design allows you to have both the vent and A/C.



- 1. Roof's Outside Skin
- 2. Body's Outside Skin
- 3. Water tight Seal
- 4. Z-Rail channels water away from wood
- Z-Rails on roof perimeter and sidewalls keep wood above water level collection points.
- Others use U channel where wood and water can come in contact at the bottom of the channel.
- Channels are kept open to allow water to run out like a gutter.
- Others attempt to seal channels to keep water out; when the seal is compromised, water will collect and cannot escape.

#### 1-1/4" Laminated **Insulated Bunkend** (N/A 1706 LS)

• Double the industry standard

- thickness
- Solid wood, steel reinforced frame filled with 1" thick high density foam and laminated with wood panel on top and bottom
- Yields a more stable bedend vs. chipboard or spliced plywood used by other brands
- Insulation improves comfort and warmth

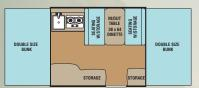
#### Viking Standard



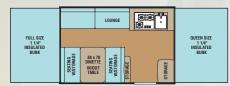
#### Competition



# LS Series



1706 LS

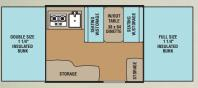


2107 LS

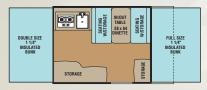
## **Limited Warranty**

- Lift System Lifetime
- Vinyl Tent 5 years
- Roll Out System 5 years
- Frame 5 years
- Roof Assembly 5 years
- AL-KO® Ultralube Spring Axle - 1 year
- Refrigerator 3 years
- Plumbing System 10/25 years
- Electronic Converter- 2 years
- Roof Exterior 2 years

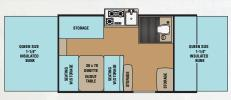
# **Epic Series**



1906



1906 ST



2105 ST

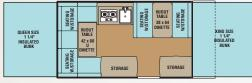


2108 ST



2405 ST





2308 ST

# **Legend Series**



2485 SST

# **Legend Hardside**



V12RB



45 X 80 DINETTE

V12RBST



V12RBST HW

Standard Features	LS	E	L	Н	V
CHASSIS					
Tubular Steel Frame					
Dual Drive Winch by Canimex					
Heavy Duty Dolly Jack with Wheel					
Wide Trac UltraLube Spring Suspension					
Wide Trac Torsion Axle					
Electric Brakes					
Radial Tires					
Aluminum Rims					
Scissor Jacks with Pads (4)					
Goshen Lift System with Double Arms (Single Arm on 1706LS)					
EXTERIOR					
"Zero Exposure"Bunk Technology					
Laminated Aluminum Skin Walls					
Laminated Hi-Gloss Fiberglass Walls					
Laminated Hi-Gloss Gray Fiberglass Walls (V-Trec Models)					-
Diamond Plate Front Wall Protection					
E-Z Swing Stepper Door					
One Piece Screen Door (N/A 1706LS)					
4 Layer Laminated Seamless Fiberglass Roof Prebraced for A/C	-				-
Exterior High Pressure LP Tank Hookup					

	1	-	- 1	 . 1
VRX Sectionalized Tent with Storm Cuff (Storm Cuff N/A LS Series)				
Laminated/Insulated Bed Platforms (N/A LS)				
Glide-n-Lock Cable Supported Bed System				
Exterior Utility Shelf				
Above Floor 16 Gallon Fresh Water Tank (1906, 1906ST, and LS Only)				
23 Gallon Below Floor Fresh Water Tank				
27 Gallon Below Floor Fresh Water Tank				
25 AMP Converter with Battery Charger (12 AMP on LS)				
120 Volt GFI Exterior Recept				
Amber Patio Light				
"SST" Super Sliding Storage Compartment 2485SST (Optional on V1)				
Removable Exterior Storage Box (12RBST, 12RSST, 12RBST HW)				
Exterior Storage Access Door(s) (N/A LS, 1906, 2107, V1)				
Create a Breeze Power Roof Vent				
Tinted Safety Glass Windows				
INTERIOR				
100% Adhesion Residential Grade Linoleum				
Walnut Cabinetry				
Mortise and Tenon Residential Cabinet Doors				
Residential Laminated Countertops				

|LS| E | L | H | V |

Ultra Comfort 4" Heated Mattresses (N/A LS) (Optional 1906, 1906ST) High Density Serta Mattresses Ultra Comfot 4" High Density Cushions Lined Privacy Drapes (Vented on Bed Ends N/A LS) E-Z Swing Galley with Drawer Microwave Deep Bowl Acrylic Sink 3 Burner Range (2 Burner on 1706LS, 2107LS,		-	-	-	-
Ultra Comfot 4" High Density Cushions Lined Privacy Drapes (Vented on Bed Ends N/A LS) E-Z Swing Galley with Drawer Microwave Deep Bowl Acrylic Sink		=		_	
Lined Privacy Drapes (Vented on Bed Ends N/A LS)  E-Z Swing Galley with Drawer  Microwave  Deep Bowl Acrylic Sink		=			
E-Z Swing Galley with Drawer Microwave Deep Bowl Acrylic Sink		-			
Microwave  Deep Bowl Acrylic Sink	•				
Deep Bowl Acrylic Sink					
3 Rurner Range (2 Rurner on 1706LS 2107LS					
1906, and 1906ST)					
12 Volt On Demand Water Pump	ı				
Built in Shower (2105ST, 2485SST, and V3)					
Thetford Cassette Potti (2105ST, 2485SST, and V3)					
DSI 6 Gallon Water Heater (2105ST, 2485SST, 12RB, 12RBST, 12RSST, 12RBST HW, V1 and V3)					
20,000 BTU Furnace					
Dometic Cool Cat Heat Pump					
Skylights with Night Shades					
Indoor/Outdoor Dinette Table					
12 Volt LED Interior Lights					
120 Volt Interior Outlets					
Retractable Clothes Bar					
Powdercoated Interior Tent Support Poles					

Popular Options	LS	E	L	Н	V
Essentials Package					
√ 3-Way Dometic® Refrigerator 1.9 Cu. Ft. (2.5 Cu. Ft. on Legend and V3)					
✓ 20,000 BTU Furnace					
✓ A & E Awning					
✓ Spare Tire, Carrier and Cover					
√ 72" High Pressure LP Accessory Hose (N/A LS)					
Thetford Modular Cassette Potti with Electric Flush (2108ST, 2405ST, and V1)					
DSI Hot Water System W/ Hot/Cold Exterior Shower (1906ST, 2107, 2108ST, 2405ST and 2308ST ONLY)					

	LS	E	L	Н	۷
Screenroom with Privacy Flaps					
Single LP Bottle Cover (N/A V1 & V3)					
Double LP Bottles Rings and Cover (Std. on 12RB, 12RBST, V1, and V3)					
Hanging Storage Cabinet					
Bed End Fan Light (1 Standard on Legend and V Trec)		-			
Second Bed End Fan Light (N/A LS Models)					
Ultra Comfort 4" Heated Mattresses (1906, 1906ST Only)					
High Density Serta Mattresses					

	LS	Ε	$L\mid$	Н	۷
AM/FM/Bluetooth W/Exterior Speakers (Std. on Legend Hardside and V-Trec)					
Coleman Outdoor Grill and Stand					
SST Super Sliding Storage Trunk (V1)					
Laminated High Gloss Tan Fiberglass Walls (Std. on 12RB, 12RBST, 12RSST and 12RBST HW)					
13.5M Air Conditioner					
40 Watt Portable Zamp Solar Panel					
80 Watt Portable Zamp Solar Panel					
Bathroom Package (2405ST Only)					
Awning and Skirt Package					

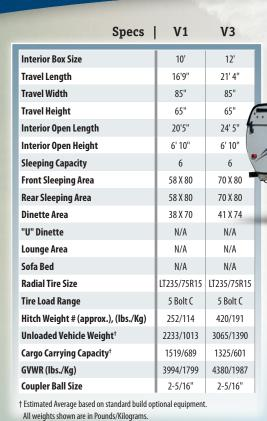
LS = LS Series E = Epic L = Legend

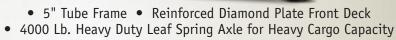
V = V-Trec

	15	15	/.	, st	, 51	. / 55	2405 57	ST	2485 55	S AB	V12RBS	V12R551	V12RBST	HW	
Specifications	170615	210715	1906	1906 51	2105 51	210851	240,	2308 51	2483	V12RB	N721	1721	V12K	11	13
	LS M	odels			Epic :	Series	s Legend Legend Hardside				de V-Trec				
Interior Box Size:	8'	10'	8.5'	8.5'	10'	10'	12'	12'	12'	12'	12'	12'	12'	10'	12'
Travel Length:	12' 2"	14' 2"	12' 8"	14' 10"	16' 4"	16' 4"	18' 3"	18' 3"	18' 5"	16' 7"	20' 2"	20' 2"	20' 2"	16' 9"	21' 4"
Travel Width:	85"	85"	85"	85"	85"	85"	85"	85"	85"	88"	88"	88"	88"	85"	85"
Travel Height:	54"	58"	56"	56"	58"	58"	58"	58"	55"	59"	59"	59"	59"	65"	65"
Interior Open Length:	16' 11"	20' 5"	17' 11"	17' 11"	20' 9"	20' 9"	24' 5"	23' 5"	24' 5"	12'	12'	12'	12'	20' 5"	24' 5"
Interior Open Height:	6' 10"	6' 10"	6' 10"	6' 10"	6' 10"	6' 10"	6' 10"	6' 10"	6' 10"	95"	95"	95"	95"	6' 10"	6' 10"
Sleeping Capacity:	6	7	6	6	6	7	8	8	6	4	4	4	4	6	6
Front Sleeping Area:	48" x 80"	58" x 80"	54" x 80"	54" x 80"	58" x 80"	58" x 80"	70" x 80"	70" x 80"	70" x 80"	N/A	N/A	N/A	N/A	58" x 80"	70" x 80"
Rear Sleeping Area:	48" x 80"	54" x 80"	48" x 80"	48" x 80"	58" x 80"	58" x 80"	70" x 80"	58" x 80"	70" x 80"	54" x 80"	54" x 80"	N/A	54" x 80"	58" x 80"	70" x 80"
Dinette Area:	38" x 64"	38" x 70"	38" x 64"	38" x 64"	38" x 70"	38" x 70"	38" x 70"	38" x 64"	41" x 74"	45" x 80"	45" x 80"	45" x 80"	45" x 80"	38" x 70"	41" x 74"
"U" Dinette	N/A	N/A	N/A	N/A	N/A	N/A	N/A	42" x 80"	N/A						
Lounge Area:	N/A	80"	N/A	N/A	N/A	N/A	N/A	N/A	N/A	N/A	N/A	N/A	N/A	N/A	N/A
Sofa Bed:	N/A	N/A	N/A	N/A	N/A	34"x 76"	40"x 72"	N/A	N/A	N/A	N/A	40"x 72"	N/A	N/A	N/A
Radial Tire Size:	5.30X12	5.30X12	ST145R12	ST145R12	ST145R12	ST185/80R13	ST185/80R13	ST185/80R13	ST185/80R13	ST185/80R13	ST185/80R13	ST185/80R13	ST185/80R13	LT235/75R15	LT235/75R15
Tire Load Range:	5 Bolt C	5 Bolt D	5 Bolt D	5 Bolt D	5 Bolt D	5 Bolt D	5 Bolt D	5 Bolt D	5 Bolt D	5 Bolt C	5 Bolt C				
Hitch Weight (Lbs./Kg.):	120/55	210/95	116/53	184/83	214/96	187/85	243/109	191/87	282/128	222/101	320/145	321/146	337/153	252/114	420/191
Axle Weight(Lbs./Kg.):	1138/51	1576/715	1338/607	1381/627	1961/883	1667/756	2083/938	1859/843	2403/1090	1724/782	1845/837	1840/835	1893/859	1981/892	2700/1225
Dry Weight (Lbs./Kg.):	1305/591	1786/810	1503/682	1651/749	2175/980	1863/845	2326/1048	2154/977	2702/1226	1946/883	2165/982	2161/980	2230/1011	2233/1013	3065/1390
Cargo Capacity (Lbs./Kg.):	778/353	514/233	813/369	733/332	526/237	824/374	1120/505	1257/570	800/363	1662/754	1453/659	1546/701	1439/677	1519/689	1325/601
GVWR (Lbs./Kg.):	2098/952	2300/1043	2096/951	2200/999	2718/1224	2702/1227	3463/1560	3464/1571	3502/1588	3642/1652	3635/1649	3741/1697	3757/1704	3994/1799	4380/1987
Coupler Size:	2"	2"	2"	2"	2"	2"	2"	2"	2"	2"	2"	2"	2"	2 -5/16"	2 -5/16"

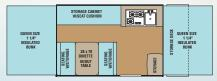
# V-Trec

## Heavier Duty Than Other Folding Campers!





## **V-Trec Series**





V1

V1 V3



Forest River, Inc. encourages our customers to purchase their Forest River products from a local dealership whenever possible for the following reasons:

- Forest River, Inc. dealers are independently owned and operated businesses so priority service and scheduling is at their discretion and is often provided to customers that purchased their unit at that dealership.
- Purchasing locally allows customers to establish meaningful relationships with a dealer, enhancing the RV experience through assistance with product questions, user tips or RV regulations for your state or country, and much more!
- 3) Canadian customers must meet requirements to bring an RV purchased out of the country to their home. These requirements may involve additional inspections and certifications, taxes and fees. Your local Canadian Dealer is a professional at meeting these requirements.
- 4) Scheduling timely warranty repairs and adjustments through a local dealership provides far greater flexibility and convenience to you, the customer!

It is the goal of Forest River, Inc. that all of our RV owners fully enjoy the RV experience and that customer satisfaction meets or exceeds their expectations!



#### Learn More

Scan this barcode using a QR Reader on your smart phone to learn more about Forest River.



# www.vikingrv.com • 269.467.6321

Viking Recreational Vehicles A Forest River Company 580 West Burr Oak Street P.O. Box 549 Centreville, MI 49032 All information contained in this brochure is believed to be accurate at the time of publication. However, during the model year, it may be necessary to make revisions and Viking reserves the right to make all such changes without notice, including changes in prices, colors, materials, equipment and specifications, as well as the addition of new models and the discontinuance of models shown in this brochure. Therefore, please consult with your Viking dealer and confirm the existence of any materials, design or specifications that are material to your purchase decision.



#### PRE-DELIVERY INSPECTION FACILITY

20,000 square feet of quality assurance. The bare essentials for a premium product. This state-of-the-art facility gives immediate daily feedback to production for quality assurance in every unit built.



See your Viking Dealer for a complete list of parts and accessories.