



### **Ultra Lightweight Automotive Campers**





Thank you for taking the time to consider Livin' Lite in your search for your family's recreational vehicle. Camping for me is about having a great time in the outdoors. It's about sitting around the campfire and making s'mores. And most importantly, it's about quality time spent with family. I believe our team of designers, engineers and builders in Wakarusa, Indiana produce the highest quality and most value-packed campers available today that <u>can be pulled by your current car or minivan - no matter how small</u>! With Quicksilver automotive campers, you will find ultra lightweight, all-aluminum construction and composite wallboard throughout each and every model. Not a stitch of wood to mildew, warp or rot anywhere at anytime. In fact, Quicksilver is known to be one of the most environmentally friendly RVs you will come across, boasting of

98% recyclable materials yet <u>built to last for generations</u>. It is this type of forward-thinking and ingenuity along with a commitment to customer satisfaction that has earned Livin' Lite the honor of being named one of the Top 500 Fastest Growing Privately Owned Companies in the country by *INC. magazine* three years in a row...and counting. I encourage you to check out the competition and compare. I believe you'll find the strength and durability of Quicksilver to be unrivaled in the lite-weight camper market.

Sincerely, Scott Tuttle Livin' Lite Founder

#### **Quicksilver Automotive Camper Standards**

Azdel Composite Interior Wallboard Molded Composite Countertops Marine Grade Vinyl Seating 12V & 110V Electrical Outlets 2 x Plug-in 12V lights Hand-Pump Sink Faucet 5 Gal. Water Tank & City Hook-up (most models) Heavy-Duty, Lightweight Tents Independent Torsion Suspension Aluminum Mag Wheels Automotive Style Aluminum Bumper Automotive Lighting Package Lighted License Plate Holder Safety Cables Rear Stabilizer Jacks Exterior Entrance Step Spare Tire, mounted under camper (N/A with Off Road Option)

#### **Quicksilver Automotive Camper Options**

Convenience Package: First Aid Kit, Battery Box, Portable 2-Burner Gas Cooktop, Aluminum Outdoor Table

8000 BTU Air Conditioner (5000 BTU on 6.0 & 6.1) Zip-on Awning (attaches to front of tent) Awning Room (3-Sided) Azdel Wood-Look Cabinetry 12V Fan Lights Portable Radiant Heater with Automatic Shut-Off Electric Brakes Surge Brakes Camo Pkg - Tents, and Black Trim





**60** 

Sofa/Bed

Portable Table

9 555 B




#### **6.0 Specifications**

Travel Length: 10'-0" Camping Length: 10'-0" Travel Width: 6'-3" Camping Width: 10'-7.5" Travel Height: 4'-0" Camping Height:8'-0" GVWR: 1,200 lbs. Dry Weight: \*636 lbs. Load Cap: \*564 lbs. Hitch Weight: 75 lbs. Tire Size: 12" Sleep Capacity: 3

\*Weights based upon standard equipment. Options will add weight.



Pictured with optional Off-Road Package and Rear Deck



#### Available On All 8' & 10' Models

20# LP Tank with Holder 16,000 BTU LP Furnace Residential Countertop Built-in Cooktop Exterior Grill Connection







#### 8.0 & 8.1 Specifications

Travel Length: 12'-0" Camping Length: 16'-2" Travel Width: 7'-0" Camping Width: 7'-0" Travel Height: 4'-0" Camping Height: 8'-2" GVWR: 1,500 lbs. Dry Weight: \*865 lbs. Load Cap: \*635 lbs. Hitch Weight: 150 lbs. Tire Size: 12" Sleep Capacity: 6

\*Weights based upon standard equipment. Options will add weight.

Pictured with optional Camo & Off-Road Pkg

# XLP Featuring a Full LP System and Cassette Toilet

Full Pass-Thru Storage

#### **14 XLP Specifications**

Travel Length: 17'-4.75" Camping Length: 20'-0" Travel Width: 6'-10.5" Camping Width: 6'-10.5" Travel Height: 4'-6" Camping Height: 8'-6" GVWR: 2,500 lbs. Dry Weight: \*1,499 lbs. Load Cap: \*1,001 lbs. Hitch Weight: 250 lbs. Tire Size: 13" Sleep Capacity: 6

\*Weights based upon standard equipment. Options will add weight.







### **High-Wall Design**

60" x 84"

Refer

Cassette Toilet 60" x 84"

0.0

L-Shaped Dinette/Bed

#### **Additional Standard Features**

20# LP Tank with Holder 3-Way LP Refer 16,000 BTU LP Furnace Built-in LP Cooktop Exterior Grill Connection Cassette Toilet Enclosed Exterior Storage Aluminum Rear Deck

### ONLY 1,499 lbs!

### ONLY 1,050 lbs!

#### **10.0 Specifications**

Travel Length: 14'-0" Camping Length: 20'-2" Travel Width: 7'-0" Camping Width: 7'-0" Travel Height: 4'-0" Camping Height: 8'-2" GVWR: 1,500 lbs. Dry Weight: \*1050 lbs. Load Cap: \*450 lbs. Hitch Weight: 170 lbs. Tire Size: 12" Sleep Capacity: 6

60" x 84"

\*Weights based upon standard equipment. Options will add weight.





10.0

Shown with optional 10th Anniversary Edition Package

**Tubular Aluminum Frame** Will not rust like typical steel frames.

Inter-Locking Aluma-Plank<sup>®</sup> Floor Deck Will not rot, sag or soften like typical plywood floor decking.

> **Tubular Aluminum Sidewalls** Will not bow or rot away like wood.

## Lightweight. Strong Will NOT mildew, rust, r Designed to stand the t

Aluminum Skinned Exterior Sidewalls Rigid durability that offers the option of colors.

**Diamond Plate Aluminum Rockguard and Trim Package** Protection that adds a great look to the exterior of the camper.

**Tubular Aluminum Bed, Dinette & Cabinet Framing** Water resistant and will not rot away like typical wood bases.



in a

## Durable. ot or warp. est of time.

Aluminum Skinned Cabinetry Will not mildew, warp or rot like typical wood panel cabinets.


Finished Aluminum Cabinet Doors Will not rot, swell or sag like typical "presswood" doors.

## **18 SUT**

#### **18 SUT Specifications**

Travel Length: 21'-4" Camping Length: 21'-4" Travel Width: 8'-2" Camping Width: 16'-1" Travel Height: 4'-6" Camping Height:8'-8" GVWR: 4,000 lbs. Dry Weight: \*1,800 lbs. Load Cap: \*2,200 lbs. Hitch Weight: 170 lbs. Tire Size: 12" Sleep Capacity: 6

\*Weights based upon standard equipment. Options will add weight.



### ONLY 1,800 lbs!

# **Truck Camper**

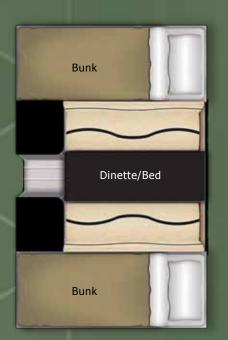
## TC1 & TC2

#### **TC1 Specifications**

Width Between Wheel Wells: 48" Width of Box: 60" Length of Box: 76.5" Height of Wheel Well Openings 13.5" Box Height: 30" Dry Weight: 430 lb. Bunk Sizes: 76" x 30" each Dinette Table: 24" x 48" Dinette Bed Size: 48" x 58"

#### **TC2 Specifications**

Width Between Wheel Wells: 38.25" Width of Box: 51.75" Length of Box: 70.5" Height of Wheel Well Openings 13.5" Box Height: 30" Dry Weight: 320 lb. Bunk Sizes: 70" x 25.6" each Dinette Table: 24" x 48" Dinette Bed Size: 48" x 49"









When you go camping, you want to truly get away and spend time relaxing with friends and family - NOT maintaining a camper. At Livin' Lite, we are proud to work with top suppliers to give you a worry-free camping experience today and for years to come.



Quicksilver TC	TC-1	TC-2	Quicksilver	6.0	8.0 & 8.1	10.0	18 SUT		14-XLP
Width Between Wheel Wells	48″	38.25″	Travel Length	10'-0"	12'-0″	14'-0"	21'-4″	-	17'-4.75″
Width of Box	60″	51.75″	Camping Length	10'-0"	16′-2″	20'-2"	21'-4″		20'-0"
Length of Box	76.5″	70.5″	Travel Width	6′-3″	7′-0″	7'-0″	8'-2″		6'-10.5″
Height of Wheel Well Openings	13.5″	13.5″	Camping Width	10'-7.5″	7′-0″	7'-0″	16'-1″		6'-10.5″
Box Height	30″	30″	Travel Height	4'-0″	4'-0″	4'-0"	4'-6″		4'-6″
Dry Weight	430 lbs.	320 lbs.	Camping Height	8'-0"	8'-2″	8'-2″	8'-8″		8'-6"
Bunk Sizes (each)	76″ x 30″	70″ x 25.6″	GVWR (lbs.)	1,200	1,500	1,500	4,000		2,500
Dinette Table	24″ x 48″	24″ x 48″	*Dry Weight (Total)	636	865	1,050	1,800		1,499
Dinette Bed Size	48″ x 58″	48″ x 49″	*Load Carry Cap.	564	635	450	2,200		1,001
			*Hitch Weight	75	150	170	170		250
			Tire Size	12″	12″	12″	12″		13″
$\sim$			Sleeping Capacity	3	6	6	6		6

\*Weights based upon standard equipment. Options will add weight.

All illustrations and specifications contained in this literature are based on the latest product information available at the time of publication. Images may show options which are not included with the base price of a model. Due to our commitment to continuous product improvement, we reserve the right to make changes to components, standards, specifications, and materials without notice or obligation to Livin Lite Recreational Vehicles. ND.1112.SP

All Aluminum, Ultra Lightweight Camper with Floorplans Starting at Under 650 lbs.

Made of 98% Recyclable Material

A Full 6'-4" of Interior Headroom

Offroad Package and Custom Paint Colors Available on Every Quicksilver Model

Your Authorized Livin' Lite Dealer:



### www.LIVINLITE.com