2015 AMERICAN HERITAGE®





DRIVING YOUR PASSION

INTEGRITY. REPUTATION. COMMITMENT.

At American Coach, these are more than just words. They're the principles upon which we build every motorcoach, every day.



We believe that every luxury motorcoach owner deserves an extraordinary journey, which is why the American Coach story begins long before you step inside or get behind the wheel. It begins with innovative engineering, cuttingedge construction techniques and a meticulous attention to detail. But a beautiful, distinctive design is only the beginning. Through our expert service team and dedicated nationwide dealer network, we've earned an unsurpassed level of customer loyalty.

We're with you at every turn, every time, year after year. Your dreams are limitless, and so is our commitment to every American Coach owner. We're more than a luxury motorcoach manufacturer. We're a partner in the pursuit of your passion.









THE 2015 AMERICAN HERITAGE

In the 2015 American Heritage, you'll indulge in a gourmet galley and lavish amenities. Everywhere you turn, decadence abounds. Details like glazed hardwood cabinetry, polished porcelain tile and a stone and glass spa shower enclosure catch your eye, beg to be touched and exude rapturous beauty and splendor.









TOP FEATURES

- iPad® Remote Controller
- Aqua-Hot® 600D Heating System
- Bose® Home Theater System
- Silverleaf® Total Coach™ Control System
- Color Matching Exterior Window Graphics
- Powerful 600HP Cummins® ISX15
- Dual Pure Sine Wave Inverters
- Sony® LED TVs
- Roof-Mounted Girard Nova Awnings with LED Lights
- Avionics Entry Door with Pneumatic Air Latches











SOPHISTICATION THAT SPEAKS VOLUMES WITH AN INVITING WHISPER.







Inside the American Heritage, sophisticated palettes, enticing textures and exhilarating patterns create a stunning interior landscape. From the moment you step inside, it's evident that this is the extravagant reward you deserve for all your hard work.









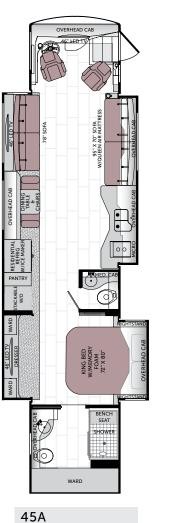






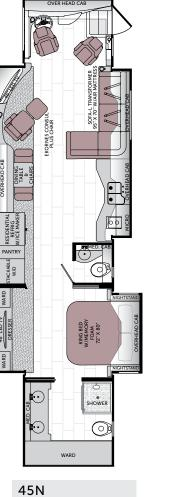






Available options: 091,

107, 126, 129, 856



Available options: 087,

091, 107, 126, 129, 856



45TAvailable options: 091, 107, 126, 129, 826, 828, 856

OPTIONS



OPT. 091 EXTERIOR 32" LED TV



OPT. 107 DISHWASHER

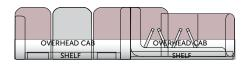




OPT. 129 W/D READY

OVERHEAD CABINET


OPT. 826 DINETTE OVERHEAD CABINETS



OPT. 828 VILLA FACE-TO-FACE ULTRALEATHER DINETTE ENSEMBLE



STANDARD & OPTIONAL FEATURES | INTERIOR







DRIVER CONVENIENCE

- Adjustable Brake &Throttle Pedals
- Auxiliary Fog Lamps
- Auxiliary Start Switch
- Chrome, Heated Side-View Mirrors w/Remote Adjustment & Turn Signal Indicators, Side Vision Cameras Integrated into Mirrors
- Compass & Exterior Temperature Gauge
- Defrost Control System
- Dual-Dash Monitor Design
- Driver & Passenger LED Reading Lights
- Driver Seat & Steering Wheel Position Memory
- Hadley® Air Horns
- Xenon Head Lamps
- Hardwood Dash Cabinetry w/Solid-Surface Top and Storage Drawers
- I.C.C. Light Switch
- Kevless Entry Door Access w/Key Fob
- Low-Profile, Automotive-Style Dash Instrumentation, Backlit Gauges & Switches
- Multiple Auxiliary 12-Volt Dash Receptacles
- One-Piece Windshield Bonded to Steel Power Driver Window
- Powered Windshield Privacy Blinds & Shades

- Pressure Pro® Active Tire Pressure Monitoring System
 - SGM Dash Climate Control System w/Dual Zone Control
 - Silverleaf® Chassis Monitoring System
 - Smart Wheel, Leather and Burl Wood Trim, Electronic Tilt-Telescope
 - Tag Axle Dump Switch
 - Top-Mounted Intermittent Windshield Wiper System w/Wet Arm
 - Villa® 8-Way Power Driver Seat w/Heat, Power Lumbar, Adjustable Arms & Massage (Ultraleather)
 - Villa 8-Wav Power Passenger Seat w/Heat, Power Lumbar, Adjustable Arms, Massage & Électric Footrest (Leather)

Electronics

- Color Camera Monitor w/One-Way Audio
- Sony® Rear-View Camera
- Video Valet w/3 Integrated Cameras
 - Xite® Touch Screen Dash Radio w/GPS Navigation & Sirius® Satellite Radio (Subscription Required)

GENERAL AMENITIES

- 30" Deep Slide-Outs
- Decorative Ceiling Trim
- Hardwood Window Treatments - Wood-Trimmed Fan-Tastic®
- Rain Sensor, Power Roof Vents w/3-Speed Fan (3) - Flush Bolt Latch Hardware
- on Pocket Doors - Interior MultiPlex Power
- Management System - Lined Cabinet Interiors
- Premium Hardwood Cabinet Doors
- Premium Hardwood Face-Framed Cabinetry & Moldings

- - Polished Porcelain Tile Floor - 12V LED Ceiling & Task Lighting
 - Solid-Surface Entry-Step w/ LED Accent Lights & Storage
 - Pop-Up Outlet at Dinette Countertop w/USB Outlets
 - Agua-Hot® 60,000 Btu/h Continuous, Tankless Hot Water System

Optional

- Canadian Standards Build
- Custom Interior Request
- Factory V.I.P. Delivery

LIVING AREA

- Central Vacuum System
- Centralized Command Center
- Large Passenger Window
- Lighted Step Well Area w/Power Cover - Polished Porcelain
- Tile Floor
- Power Double Roller Shades/Blinds

Electronics

- Sony® Blu-ray® DVD w/Wi-Fi
- Bose® V35 Home Theater System

- Sony 46" LED HDTV Front (45A/45T)

- Sony 46" LED HDTV (Mid-Ship)
- · iPad® Controller for Lights, Blinds & A/V
- RVC Multiplex Control System by Silverleaf® w/iPad Interface

Optional

- Sony 46" LED HDTV (45N Front)
- KVH In-Motion Satellite System
- Winegard® In-Motion Satellite System










STANDARD & OPTIONAL FEATURES | INTERIOR







DRIVER CONVENIENCE

- Adjustable Brake &Throttle Pedals
- Auxiliary Fog Lamps Auxiliary Start Switch
- Chrome, Heated Side-View Mirrors w/Remote Adjustment & Turn Signa Indicators, Side Vision
- into Mirrors Compass & Exterior Temperature Gauge

Cameras Integrated

- Defrost Control System Dual-Dash Monitor Design
- Driver & Passenger LED Reading Lights
- Driver Seat & Steering Wheel Position Memory
- Hadley® Air Horns Xenon Head Lamps
- Hardwood Dash Cabinetry w/Solid-Surface Top and Storage Drawers
- I.C.C. Light Switch
- Kevless Entry Door Access w/Key Fob
- Low-Profile, Automotive-Style Dash Instrumentation, Backlit Gauges & Switches Multiple Auxiliary 12-Volt Dash Receptacles
- One-Piece Windshield Bonded to Steel

Blinds & Shades

Power Driver Window Powered Windshield Privacy

- Pressure Pro® Active Tire Pressure Monitoring System
- SGM Dash Climate Control System Treatments w/Dual Zone Control
- Wood-Trimmed Fan-Tastic® Silverleaf® Chassis Rain Sensor, Power Roof Monitoring System Vents w/3-Speed Fan (3)
- Smart Wheel, Leather and - Flush Bolt Latch Hardware Burl Wood Trim, Electronic Tilt-Telescope
- Tag Axle Dump Switch Top-Mounted Intermittent
- **Lined Cabinet Interiors** Windshield Wiper System Premium Hardwood w/Wet Arm Cabinet Doors Villa® 8-Way Power Driver Premium Hardwood
- Seat w/Heat, Power Lumbar, Adjustable Arms & Moldings & Massage (Ultraleather) Villa 8-Wav Power
- Passenger Seat w/Heat, Power Lumbar, Adjustable Arms, Massage & Electric Footrest (Leather)

Electronics

- Color Camera Monitor w/One-Way Audio
 - Sony® Rear-View Camera - Video Valet

(Subscription Required)

w/3 Integrated Cameras Xite® Touch Screen Dash Shades/Blinds Radio w/GPS Navigation & Sirius® Satellite Radio

Electronics

- Sony® Blu-ray® DVD w/Wi-Fi

Polished Porcelain

- Bose® V35 Home Theater System

GENERAL AMENITIES

- 30" Deep Slide-Outs
- Decorative Ceiling Trim Hardwood Window
 - Storage - Pop-Up Outlet at Dinette Countertop w/USB Outlets
 - Agua-Hot® 60,000 Btu/h Continuous, Tankless Hot Water System

- Polished Porcelain Tile Floor

- 12V LED Ceiling & Task

- Solid-Surface Entry-Step

w/ LED Accent Lights &

Optional

Lighting

- Canadian Standards Build - Custom Interior Request
- Factory V.I.P. Delivery

LIVING AREA

on Pocket Doors

Interior MultiPlex Power

Face-Framed Cabinetry

Management System

- Central Vacuum System Centralized Command
- Center · Large Passenger Window
- Lighted Step Well Area w/Power Cover
- Tile Floor Power Double Roller

- Sony 46" LED HDTV Front
- Sony 46" LED HDTV (Mid-Ship)
- Blinds & A/V
- w/iPad Interface

 Sony 46" LED HDTV (45N Front)

- Winegard® In-Motion

- iPad® Controller for Lights,
- RVC Multiplex Control System by Silverleaf®

Optional

- KVH In-Motion Satellite System

Satellite System

- (45Å/45T)

 - - Heated Tile Floor - Heated Water & Holding
 - Tank Compartments - Inverter & Battery Monitor
 - Multi-Point Water Pump Switching

- Countertop Decorative Edge Treatment

GALLEY

- Adjustable Shelves

- Polished Solid-Surface Countertop & Flush Sink
- Decorative Backsplash
- Extension Drawer Guides - Solid Hardwood Drawer Fronts
- Solid-Surface Under-Mount Double-Bowl Sink

PLUMBING/ELECTRICAL

- Aqua-Hot® 600D Multi-

- Zone Hydronic Heating System - Dual Holding Tank
- & Exterior Monitor) San-T-Flush[™] System - Energy Management System
- (50 Amp) - Heat Pump on Rear AC Unit

 - Waste Management System (Macerator)

- PEX Plumbing System - SensaTank™ Level Monitoring System (Interior

- Surge Guard™ Electrical System Protection Three 15.0M Low-Profile
 - Roof Air Conditioners Variable-Speed Water Pump

 - Whole Coach Water Filtration System

BEDROOM Exclusive Serenity Series

Cedar-Lined Wardrobe

Hardwood Framed

Accent

- Lift-Up Bed

Above Bed

Memory Foam

King Mattress w/Signature

- Full-Length Rear Wardrobe

- Hardwood 6-Panel Doors

- Key-Actuated Hidden Safe

w/Under-Bed Storage

Overhead Cabinetry

Headboard w/Padded Fabric

- Appliances
- Flush-Mount Electric 2-Burner Induction Cooktop
- GE® Advantium® Convection - Kalia High-Rise Galley Microwave Oven Faucet w/Pullout Sprayer - Insta-Hot Hot Water
- Dispenser Covers w/Convenient Cut Out for Faucet Flow w/Icemaker In Door
- Roller Bearing Full-

- French Door Refrigerator

- Optional - Dishwasher Drawer w/Cabinet Wood Front
- Polished Solid-Surface Counter & Nightstand Tops - Recessed Bedroom Ceiling Fan
- Remote Generator Start Switch

BATHROOM

Surface Accents

& Mosaic Tile

- Brushed Nickel Finish Bath Accessories - Clear Glass Shower
- Enclosure w/Chrome Trim Hand-Laid Residential-Style Tiled Shower w/Solid-
- Skylight in Shower Kalia Residential Fixed & Solid-Surface Hand-Held Shower Heads Shower Caddy
 - Double Roller Shades (Manual)

FURNITURE

- Sony Blu-ray® DVD Player Options) Stacked Washer/Dryer - Video Valet Bedroom
 - Laptop Tray
 - Extension

Optional

Electronics

Monitor

Virtual Window,

Security Camera

Wardrobe

w/Shelves

w/2 Remotes

- LED Floor Lights

w/Kalia Faucet

- Polished Solid-Surface

Countertop & Sink

- Tecma® Silence Plus

Flush Toilets (2)

2-Button Porcelain Vacuum

Wardrobe Lighting

Shoe Storage Rear

Washer/Drver Ready

- Sony® 46" LED HDTV

- Combination Washer/Dryer
- King Air Mattress
 - Carbon Monoxide (CO) Detector
 - Emergency Egress Window Fire Extinguisher
 - **Lighted Exterior** Grab Handle

- Decorative Dinette & Folding Guest Chairs (N/A w/Face-to-Face Dinette
- Cabinet Storage, File Storage & Slide-Out
- Dinette Table w/Slide-Out

- 3-Point Integrated Seat Belts at Driver & Passenger Seats
- - Smoke Detector/Alarm
 - Scare Lights

- Dinette w/Deep-Base
- Polished Solid-Surface
- Villa® Ultraleather™ Furniture Throughout

- Momentary Courtesy Lighting at Entry &

Side Turn Signal Indicator

- Villa Ultraleather

Dinette Face-to-Face

Dinette Ensemble (45T)

Optional

- Villa Ultraleather Sofa Bed

w/Air Mattress (45A, 45T)

- Villa Ultraleather Sofa w/

Removable Arms (45A, 45T)

Villa Ultraleather Expanding

L-Sofa w/Air Mattress (45N)

- Passenger Area - Side Docking Lamps
 - Entry Handle Integrated - Large Rear Engine Access
 - Maintenance-Free (8) Absorbed Glass MDT 6-Volt - Custom Exterior Paint Color Batteries (Group GC2) Request
 - Quiet Diesel Generator on Power Slide-Out w/Automatic Start
 - "One Key" System
 - Power Bus-Style Double Entry Step
 - (Select Doors) w/Remote Key Fob

- Air Inflation Hose w/Fittings - Battery Disconnect Switches - Roof-Mounted Engine
 - for House & Chassis - Brushed Stainless Kick Plate - Solar Charging Panel (120w)
 - Under Entry Door - Brushed Stainless Service Panels
 - Convenience Light in Utility Compartment
 - Protective Front Mask - Dual Pure Sine Wave Inverter/Chargers Optional
 - (1-2800w, 2000w) - Electrical Outlets in Luggage - 1st Full Bay 36"/54" Slide Trays Compartments - 1st Full Bay 90" Slide Tray - Fresh Water Hose (25')
 - 2nd Full Bay 36"/54" - Full-Width Rear Rock Guard w/Stainless Logo Panel Slide Trays
 - Integrated Rear Upper - 2nd Full Bay 90" Slide Tray Fiberglass Wing Deflector - 1st Full Bay 90" Electric Tray
 - & 2nd Full Bay 54"/36" - Keyless Entry Touch Pad/ Slide Tray - 1st Full Bay 90" Electric Trays
 - Door w/Power Assist Struts & 2nd Full Bay 90" Electric
 - Cummins Onan® 12.5 kW - Exterior Sidewall TV (Sony® 32" LCD HDTV & Sony AM/ FM/CD/DVD)
 - Ground Effects LED Lighting Package - Polished Stainless Trim 6"

- Power Cord Remote

- (Luggage & Entry Doors) - Power Cord Reel (50 AMP) - Polished Stainless Trim 12"
- (Key Fob) - Power Luggage Door Locks - Two-Piece Aluminum Rear Ladder

GENERAL AMENITIES

- Power Water Hose Reel
- Air Intake
 - Spray Wand w/Soap Dispenser & Paper Towel Holder

STANDARD & OPTIONAL FEATURES | EXTERIOR

- Strut-Assisted Side-Hinged Luggage Doors - Windshield Washer
- 1.5-Gallon Reservoir
 - Rear Quarter Panels - Fiberglass Molded
 - Full Fiberglass Front &
 - Rear Caps - Gel Coat Fiberglass

LIBERTY® CHASSIS

- Anti-Lock Brake System (ABS)
- Dual (Air & Hvdraulic) Leveling System - Automatic Traction Control
- Custom-Tuned Sachs® Shocks - Dual Locking Fuel
- Fill Doors - Electro-Coated Heavy-Duty Steel Bridge Structure

CONSTRUCTION

- 5-Layer Flooring w/3" Bead Foam Insulation - 6-Layer Radius Roof
- w/Bead Foam Insulation - Aluminum-Framed Wall Construction
- Central Electrical Panel for 120V/12V AC/DC Dense Bead Foam Insulation
- Throughout - Axalta™ Automotive Full Body Paint w/Sand & Buff Super Clear High-Gloss
- Fiberglass Front and
- Front Bumper

Finish

Exterior Sidewalls w/No Wood Substrate

- Aluminum Wheels (6)

- Automatic 4-Point
 - - ZF® Independent Front Suspension w/60-Degree

 Heated Water and Ho Tank Compartments

Insulated Aluminum

Transition to Caps

- Interlocking Aluminun Roof/Sidewall/Floor Connections
- Framed & Paneled Luggag Compartment Doors
- One-Piece Molded Fiberglass Roof w/Radius Corners & Seamless
- Pebble-Finished Fiberglass Basement Lining Steel Construction
- on Front Bulkhead Sound Absorption Material Front, Rear & Engine
- Vacu-bond® Sidewall, Roof. Floor & Rear Wall

Slack Adjusters - Neway[®] Air Ride Suspension - Side Radiator Configuration

- Engine Block Heater

Two 1900 CCA Maintenance-Free Chassis Batteries

- Full Air Brakes w/Automatic

Steering Angle

AWNINGS/WINDOWS/DOORS

Latches - Entry Screen Door

- 30" Avionics Entry Door

- w/Logo Kick Plate - Flush-Mount Windows
- w/Graphic Overlay - Girard Window Awnings (Roadside)
- Powered Entry w/Deadbolt & Pneumatic Air Door Awning
 - Roof-Mounted Girard Nova 2-stage Power Awnings (2) w/Wind Sensor System/ LED Lights
 - Slide-Out Topper Awnings







WEIGHTS & MEASURES

WEIGHTS

CHASSIS — LIBERTY®			
Model	45A	45N	45T
GVWR (lbs) ¹	51,000	51,000	51,000
Front GAWR (lbs) ²	17,000	17,000	17,000
Rear GAWR (lbs) ²	20,000	20,000	20,000
Tag Axle GAWR (lbs) ²	14,000	14,000	14,000
GCWR (lbs) ³	66,000	66,000	66,000
Hitch Rating Weight (lbs)††	15,000	15,000	15,000
Tongue Weight (lbs)†	1,500	1,500	1,500
Fuel Capacity (gal)	150	150	150

CHASSIS - Liberty 600	
MODEL: Freightliner® SLM Series	
ENGINE: Cummins® ISX15 w/3-Stage Engine Brake	
TORQUE: 1,950 lb-ft @ 1,200 RPM	
HORSEPOWER: 600 HP	
TRANSMISSION: Allison® 4000 MH, 6-Speed w/Electronic Shifter	
ALTERNATOR: 270-Amp Leece-Neville	
FRONT TIRES: 315/80R 22.5 Michelin® Radial (2) REAR TIRES: 315/80R 22.5 Michelin Radial (6)	

DIMENSIONS & CAPACITIES

MODEL	45A	45N	45T
Wheelbase (inches)	302"	302"	302"
Overall Length ⁴	44'-11.5"	44'-11.5"	44'-11.5"
Overall Height (with A/C)	12'-11"	12'-11"	12'-11"
Overall Width (maximum) ^{5, 6}	102"	102"	102"
Interior Height (maximum)	84"	84"	84"
Interior Width (maximum)	96"	96"	96"
Fresh Water Holding Tank (gal)	100	100	100
Grey Water Holding Tank (gal)	60	60	60
Black Water Holding Tank (gal)	40	40	40

IMPORTANT — PLEASE READ: Product information, photography and illustrations included in this publication were as accurate as possible at the time of printing. For further product information and changes, please visit our website at www.AmericanCoach.com or contact your local American Coach dealer. Prices, materials, design and specifications are subject to change without notice. All weights, fuel, liquid capacities and dimensions are approximate. American Coach has designed its recreational vehicles to provide a variety of uses for its customers. Each vehicle features optimal seating, sleeping, storage and fluid capacities. The user is responsible for selecting the proper combination of loads (i.e., occupants, equipment, fluids, cargo, etc.) to ensure that the vehicle's capacities are not exceeded.

- 1. GVWR (Gross Vehicle Weight Rating) is the maximum permissible weight of this fully loaded motor home. The GVWR is equal to or greater than the sum of the (UVW) unloaded vehicle weight plus the (OCCC) occupant cargo-carrying capacity.*
- 2. GAWR (Gross Axle Weight Rating) is the maximum permissible loaded weight a specific axle is designed to carry.
- 3. GCWR (Gross Combined Weight Rating) is the value specified by the motor home manufacturer as the maximum allowable loaded weight of this motor home with its towed vehicle. Towing and braking capacities may be different. Refer to American Coach and chassis manufacturer's manuals for complete information.
- 4. Length measured from front bumper to rear bumper (excludes accessories).
- 5. Excludes safety equipment and awnings.
- Motor homes feature a body width over 96" which will restrict your access to certain roads. Before purchasing, you should research any state and/or province road laws which may affect your usage.
 N/A = Not Applicable
- † The chassis manufacturer recommends the installation of a supplemental brake control system to activate the brakes on the vehicle or trailer you are towing. Hitch receiver ratings expressed are maximum for the hitch receiver installed and may require the purchase of additional equipment that is dependant on the weight of the towed load. Consult with hitch receiver manufacturer for further information.

- †† The Minimum Towable Load of this vehicle is the available weight capacity, up to GCWR, when the coach is fully loaded to maximum GVWR. However, if the coach is loaded to something less than maximum GVWR, that extra available weight capacity can be added to your Towable Load. For example, if your coach is loaded to 1,000 lbs less than maximum GVWR, your Towable Load increases accordingly. Do not exceed the hitch rating weight, GVWR or GCWR.
- * UVW and OCCC are found on the label containing the federal certification tag in each RV.
- ** All 2015 American Coach motor homes include a 1-year American Coach Premier Roadside Assistance membership. For complete info, see your American Coach dealer.

CONTACT: To locate a dealer near you, visit our website at *www.AmericanCoach.com* or call 1-800-322-8216. We can also be contacted at American Coach Customer Care, P.O. Box 31, Decatur, IN 46733.

THE AMERICAN COACH DIFFERENCE

EXCEPTIONAL DISTINCTION

At American Coach, we believe that your motorcoach is an exuberant declaration of success. That's why we strive every day to provide the best service, the most personal support, the highest-quality materials and the most distinctive designs in the RV industry.

We outfit each coach with state-of-the-art, name-brand technology, sophisticated accessories and engineered components. Our luxury motorcoaches do more than help you make memories—they help you make a statement, no matter where your travels take you.

SUPERIOR INNOVATION

The American Coach manufacturing process incorporates expert engineering, cutting-edge technology and industry-leading construction techniques.

- Vacu-bonded® floors, sidewalls and roof
- Interlocking aluminum construction
- DuPont® ChromaSystem™ full-body exterior paint

TRUSTED SUPPORT

From the first time you step inside your coach—and for many years to come—our service and support team is here to guarantee a smoother, safer, more satisfying ownership experience.

- American Coach Premium Roadside Assistance
- Nationwide network of luxury motorcoach dealers
- Dedicated factory support exclusively for American Coach owners



RELIABLE REPUTATION

In a marketplace full of imitators, the American Coach reputation speaks for itself.

- Industry-leading engineering and construction
- Industry-leading service and support
- Recognition and respect from customers
- Highest resale values
- Most satisfied repeat buyers

WEIGHTS & MEASURES

WEIGHTS

CHASSIS - LIBERTY®				
Model	45A	45N		
GVWR (lbs) ¹	51,000	51,000		
Front GAWR (lbs) ²	17,000	17,000		
Rear GAWR (lbs) ²	20,000	20,000		
Tag Axle GAWR (lbs) ²	14,000	14,000		
GCWR (lbs) ³	66,000	66,000		
Hitch Rating Weight (lbs) ^{††}	15,000	15,000		
Tongue Weight (lbs)†	1,500	1,500		
Fuel Capacity (gal)	150	150		

CHASSIS - Liberty 600

MODEL: Freightliner® SLM Series

ENGINE: Cummins® ISX15 w/3-Stage Engine Brake

TORQUE: 1,950 lb-ft @ 1,200 RPM

HORSEPOWER: 600 HP

TRANSMISSION: Allison® 4000 MH, 6-Speed w/Electronic Shifter

ALTERNATOR: 270-Amp Leece-Neville

FRONT TIRES: 315/80R 22.5 Michelin® Radial (2) REAR TIRES: 315/80R 22.5 Michelin Radial (6)

IMPORTANT — PLEASE READ: Product information, photography and illustrations included in this publication or contact your local American Coach dealer. Prices, materials, design and specifications are subject to chan variety of uses for its customers. Each vehicle features optimal seating, sleeping, storage and fluid capacities. are not exceeded.

- 1. GVWR (Gross Vehicle Weight Rating) is the maximum permissible weight of this fully loaded motor home. to or greater than the sum of the (UVW) unloaded vehicle weight plus the (OCCC) occupant cargo-carrying the control of the con
- 2. GAWR (Gross Axle Weight Rating) is the maximum permissible loaded weight a specific axle is designed to carn
- GCWR (Gross Combined Weight Rating) is the value specified by the motor home manufacturer as the male loaded weight of this motor home with its towed vehicle. Towing and braking capacities may be different. Coach and chassis manufacturer's manuals for complete information.
- 4. Length measured from front bumper to rear bumper (excludes accessories).
- 5. Excludes safety equipment and awnings.
- Motor homes feature a body width over 96" which will restrict your access to certain roads. Before purcha research any state and/or province road laws which may affect your usage.

N/A = Not Applicable

† The chassis manufacturer recommends the installation of a supplemental brake control system to activate the vehicle or trailer you are towing. Hitch receiver ratings expressed are maximum for the hitch receiver in require the purchase of additional equipment that is dependant on the weight of the towed load. Consult manufacturer for further information.

//minican_ HERITAGE

THE AMERICAN COACH DIFFERENCE



American Coach has partnered with Freightliner Custom Chassis Corporation (FCCC) to provide an integrated engineering chassis solution for the exclusive Liberty® Chassis design—durable and dependable with an impressive warranty and the smoothest ride in the industry.

SUPERIOR INNOVATION

The American Coach manufacturing process incorporates expert engineering, cutting-edge technology and industry-leading construction techniques.

- Vacu-bonded® floors, sidewalls and roof
- Interlocking aluminum construction
- DuPont® ChromaSystem™ full-body exterior paint

TRUSTED SUPPORT

From the first time you step inside your coach—and for many years to come—our service and support team is here to guarantee a smoother, safer, more satisfying ownership experience.

- American Coach Premium Roadside Assistance
- Nationwide network of luxury motorcoach dealers
- Dedicated factory support exclusively for American Coach owners



In a marketplace full of imitators, the American Coach reputation speaks for itself.

- Industry-leading engineering and construction
- Industry-leading service and support

RELIABLE REPUTATION

- Recognition and respect from customers
- Highest resale values
- Most satisfied repeat buyers

AmericanCoach.com 800 854 1344

Visit American Coach.com and look for American Coach iPad® apps available through iTunes.







