GRAND TOUR





WHY GRAND TOUR?

Legendary Maxum Chassis® with 450-hp turbo charged diesel engine

Luxury Versa heat/massage cab seats

Stainless steel appliances

Tailgate Package with refrigerator, induction range top, and HDTV

Powered incline king bed Available premium full-body paint packages Mobileye® Collision Avoidance System



Nothing But the Best

This is Winnebago® at its best. This is the coach your dream coach dreams about. This is the Winnebago Grand Tour.® Every detail was painstakingly considered to give you the ultimate motorhome experience. Built on the V-Ride axle, side radiator Maxum Chassis® with UltraSteer tag axle (45RL), your options are vast. Driver conveniences such as the world-class cab seats, Mobileye® collision avoidance technology, and large, dual GPS screens make every trip a pleasure. A king bed, luxurious private master bathroom, and separate mid-coach half-bath

provide a unique level of comfort and privacy that is enhanced with lounge and bedroom HDTVs, a Bose® sound system, and the Glide & Dine® dining table. Our largest, grandest floorplan, the Grand Tour 45RL, features a double-tier galley island, retractable HDTV, and a cozy fireplace. Even the little things like MCD powered blackout shades and soft-close drawers make a big difference in creating the ultimate coach. Experience life in the Winnebago Grand Tour and accept only the best.



Recognized Quality

The Recreation Vehicle Dealer Association annually rates RV manufacturers and awards the Quality Circle Award to manufacturers that provide exceptional products, service and support. Winnebago Industries is proud to be the only manufacturer that has received this award every year since its inception.



From your first step inside the Grand Tour you'll know you're part of something special. From the expertly-crafted solid wood cabinetry and polished porcelain floor tiles, down to the accent piping on the Ultraleather™ furniture, no detail is overlooked in creating the perfect lounge. Three floorplans offer a distinct feel, letting you choose from the wraparound comfort of an extendable sectional sofa or a cozy sofa/sleeper. Each floorplan includes a fireplace and a 50" HDTV (60" in the 45RL) with Blu-ray™ Home Theater System that puts you right in the heart of the action. Powered MCD dual shades let you set the mood at the touch of a button.





GRAND TOUR Lounge





















GRAND TOUR Galley

Beautifully crafted solid wood cabinetry with soft-close drawers, a two-tier Quartz solid-surface countertop and a full complement of appliances come together in a galley you will love at first sight. The French door refrigerator/freezer is a must-have and you can choose from a microwave/convection oven or a microwave/speedcook oven (NA 45RL) for perfectly browned and crisped meals. Enjoy dining in the comfortable elegance of the Glide & Dine table.

























This is the master suite of your dreams. A powered king bed with an Ideal Rest® digital comfort control mattress is the centerpiece of your bedroom that features a Magic Mirror HDTV, ceiling fan, and wardrobes that match the intricate styling of the entire coach. The master bath sparkles with a solid surface Quartz (45RL) or Corian® (42HL, 42QL) countertop, decorative backsplash, and a porcelain toilet with electric flush. This same level of comfort and design is found in the half-bath, located in the mid-coach, for you and your guests.









Sink into the Versa luxury heated cab seats. Grab the elegant burled-wood steering wheel. Then, hit the gas and feel the Cummins® ISL 450-hp turbo-charged diesel engine do your bidding. Rearview and sideview cameras keep you in control while the new Mobileye Collision Avoidance System provides additional peace of mind. The cab stereo system is second to none, featuring an AM/FM tuner, CD/DVD player, Sirius® satellite radio and Bluetooth™ connectivity. Also included is the Rand McNally RV GPS system with two touch-screen monitors and turn-by-turn voice guidance to any destination. The powered skylight and built-in dash fans will keep you comfortable the whole way there.







With seven intricate full-body paint options, and a premium clear coat finish, the "oohs" and "ahhs" come standard. But it's not just looks that grab your attention; the standard Tailgate Package boasts an induction range top, refrigerator/freezer, wet bar, and several other must-have features for the ultimate tailgate party. Keep looking and you'll discover an entertainment center with an HDTV and soundbar, a large storage bay with sliding tray, plus a 10,000-watt generator to keep the party going inside and out. Enjoy all of this under the standard integrated patio awnings.













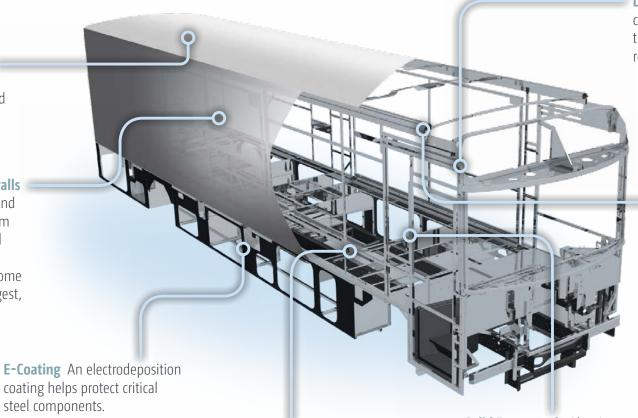




Fiberglass Roof The crowned, one-piece fiberglass roof is backed by a 10-year limited parts-and-labor roof skin warranty.

Thermo-Panel® Sidewalls

By layering fiberglass and high-density block foam insulation with welded aluminum support structures, we create some of the industry's strongest, most durable and lightweight sidewalls.



Laser-Cut Tubing Precision laser cutters create precise joints in structural steel that are stronger and require less welding.

Interlocking Joints Specially engineered interlocking joints connect the floor, sidewalls and roof where competitors often rely on simple screws to bear the weight.

Embedded Steel Metal substructures embedded into the sidewall provide solid attachment points to keep cabinets and appliances mounted securely in place.

Solid Framework Aluminum extruded in our own facility to our exacting standards creates an extremely strong and solid structural framework.



Every coach—from our smallest Class C to our largest diesel-pusher model—is built to Winnebago's® legendary SuperStructure® construction standards. It's a process developed and refined over more than 50 years of building some of the strongest, most durable coaches in the industry.

Before rolling out of our factories, every coach undergoes an extensive 113-point inspection. Each coach also passes a high-pressure water test that simulates rain at a rate of 50-inches per hour to check for leaks. During the design process, our computer simulations, physical testing center, and rigorous test track ensure each model is built to last.

At Winnebago, we treat the features you can't see with the same care as the ones you can. Look in the access panels of some of our competitors' coaches and you'll see loose insulation and wires haphazardly strewn about. Winnebago maintains a clean fit and finish throughout so your coach will last for the long haul.

We extrude our own

our own plastic components. In fact, we manufacture most of our own parts so they are designed to fit the space, rather than fitting the space to an awkward off-the-shelf component size.























We're proud of TAKE A TOUR We're proud of our processes,

state-of-the-art facilities, and the people who make Winnebago number one. We invite you to visit our complex in Forest City, Iowa, for a firsthand look at the dedication and technology behind every motorhome we build.

Call (641) 585-6936 or (800) 643-4892 or visit us online at WinnebagoInd.com/company/visit for more information.











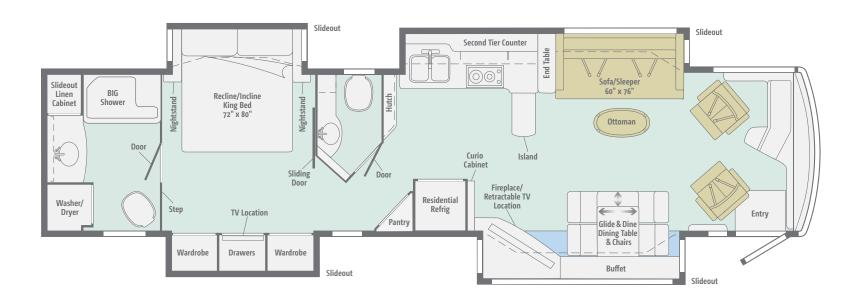






42HL

Four slideouts, two bathrooms, a 50" TV with fireplace and a powered-incline king bed add up to one memorable Grand Tour floorplan.



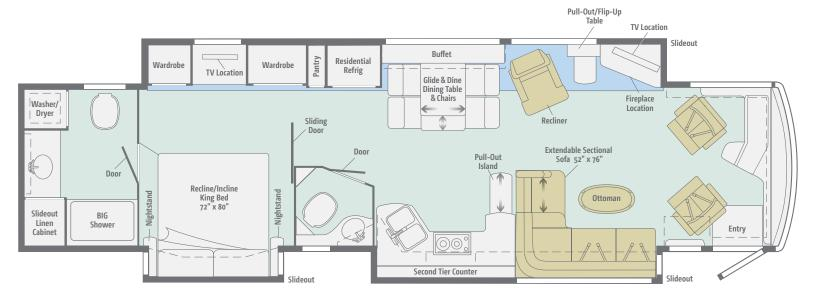






42QL

The 42QL is ideal for entertaining, with an extendable sectional sofa, recliner and Versa cab seats in the lounge, and the Glide & Dine table that quickly expands for guests.



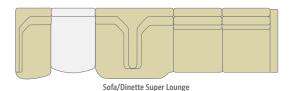


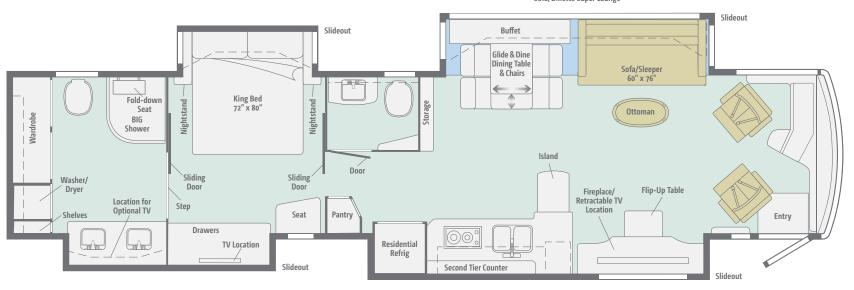




NEW 45RL

The grandest of them all, the 45RL boasts four slideouts, an incomparable master suite, and a retractable 60" TV facing the available Super Lounge.









Choose from three fabric collections and three wood finishes.

Bella Rosa






Glazed Java



Coffee-Glazed Honey Cherry



Coffee-Glazed Vienna Maple





Choose from three fabric collections and three wood finishes.

Park Avenue













Ultraleather

Leatherette Accent

Feature Fabric

Bedspread

Quartz Countertop

Wall Board

Porcelain Tile Accent



Glazed Java



Coffee-Glazed Honey Cherry



Coffee-Glazed Vienna Maple

Winnebago® reserves the right to change décor materials and specifications without notice or obligation.



Choose from three fabric collections and three wood finishes.

Godiva





Glazed Java



Coffee-Glazed Honey Cherry



Coffee-Glazed Vienna Maple



Choose from four full-body paint options or upgrade to premium full-body paint.



Autumn Forest FULL-BODY PAINT



Bordeaux FULL-BODY PAINT





Choose from four full-body paint options or upgrade to premium full-body paint.







WEIGHTS & MEASURES

Length
Exterior Height ¹
Exterior Width ²
Exterior Storage ³ (cu. ft.)
Awning Length
Interior Height
Interior Width
Freshwater Tank Capacity ⁴ (gal.)
Water Heater Capacity
Holding Tank Capacity - Black/Gray ⁴ (gal.)
LP Capacity ⁵ (gal.)
Fuel Capacity (gal.)
GCWR ⁶ (lbs.)
GVWR (lbs.)
GAWR - Front (lbs.)
GAWR - Rear (lbs.)
Wheelbase
Seating Capacity

Maxum Chassis®

Cummins® ISL 8.9L 450-hp turbo-charged diesel engine

UltraSteer passive tag axle (45RL)

Adjustable brake and accelerator pedals

Allison® 3000 MH 6-speed electronic

transmission w/3-stage compression brake

Information display center

ZF™ Independent Front Air Suspension, V-Ride rear air suspension

240-amp. alternator

Air brakes w/ABS

Quick-connect air accessory

HWH automatic hydraulic leveling jacks w/3-position controls

Towing package w/7-pin trailer wiring and I.P. wiring

Trailer hitch⁶ 15,000-lb. drawbar/1,500-lb. maximum vertical tongue weight

42HL	42QL	45RL
43'	43'	44'
12'10"	12'10"	12'11"
8'5.5"	8'5.5"	8'5.5"
196	196	210
16'/19'	16'/19'	17'/19'
7'	7'	7'
8'0.5"	8'0.5"	8'0.5"
85	85	85
Continuous	Continuous	Continuous
51/95	51/71	51/95
5.6	5.6	5.6
150	150	150
60,660	60,660	60,660
45,660	45,660	45,660
15,660	15,660	15,660
30,000	30,000	30,000
279" + tag	279" + tag	291" + tag
4	4	2

Stylized aluminum wheels
Side radiator (45RL)

OPTIONAL EQUIPMENT

Automatic air leveling system (45RL)

Cab Conveniences

Villa luxury cab seats driver and queen passenger seat w/6-way power, power footrests, heat and massage, remote swivel, power lumbar support, manual recline, adjustable armrests

3-point seat belts

Infotainment Center with Rand McNally RV

GPS 10.4" touch screen color monitor w/split screen function, 2nd monitor, Rand McNally RV GPS safe & easy routing, amenities & tools, trips & content, turn-by-turn voice guidance, AM/FM radio w/CD/DVD player, steering wheel and handheld remote, SiriusXM™ (subscription not included), compass, outside temperature, Bluetooth,™ color rearview camera, sideview camera display, USB, house mode feature

Video camera system

Tilt/telescoping SmartWheel™ steering wheel

Cruise control

Powered entrance and storage door locks w/remote keyless entry

Powered adjustable mirrors w/defrost, sideview color cameras and turn signal

12-volt powerpoints

Powered stepwell cover

2-speed built-in defroster fans

MCD powered solar/blackout roller shades (windshield)

MCD manual solar/powered blackout roller shades (driver/passenger windows)

Chassis/house battery radio power switch

Sirius satellite radio

Mobileye® Collision Avoidance

OPTIONAL EQUIPMENT

Premium sound radio speakers (45RL)

Interior

Electric fireplace adjustable thermostat and flame, handheld remote, electric timer w/automatic shut-off

50" 4K UHDTV (42HL, 42OL)

60" 4K UHDTV (45RL)

Blu-ray™ Home Theater w/soundbar and subwoofer

Dirt Devil® central vacuum system w/VacPan®

Security safe

HDMI 4X4 Matrix central video selection system

Satellite system ready

OnePlace® 10" touch screen systems control center

Skylight w/powered shade

Contour™ windows tinted, dual-glazed, thermo-insulated

Soft vinyl ceiling

Powered ventilator fan w/wall switch (galley)

MCD manual solar/powered blackout roller shades (lounge, dinette, bedroom)

LED ceiling lights w/dimming feature

Accent lights above front overhead cabinets and ceiling trim panels

Jack® digital TV amplified antenna system

Stackable washer/dryer

Multi-plex wall switches

OPTIONAL EQUIPMENT

Winegard® Trav'ler® automatic multi-satellite antenna

Winegard Rayzar automatic TV antenna system

Bose® Premium System

Digital amplified TV antenna

Galley

Quartz countertops w/decorative backsplash and bamboo sink covers (45RL)

Corian countertops w/decorative backsplash (42HL, 42QL)

Stainless steel microwave/convection oven w/exterior vented range fan and touch control

Drawer-style dishwasher

2-burner induction range top w/rapid cooling ceramic glass top and electronic controls

Residential French door refrigerator w/freezer drawer, water and ice dispenser

Cold water filtration system

Double stainless steel sink

OPTIONAL EQUIPMENT

Stainless steel microwave/speedcook oven w/exterior vented range fan (NA 45RL)

Bath

Quartz countertop w/decorative backsplash (45RL)

Corian countertop w/decorative backsplash (42HL, 42QL)

Handheld, flexible showerhead

Skylight (NA 420L)

Porcelain toilet

Area rug (master bath)

Fold-down shower seat (45RL)

1-piece fiberglass shower (42HL, 42QL)

Corian shower surround w/decorative inserts (45RL)

MCD manual solar/blackout roller shades

Powered ventilator fan

Powered roof vent

Towel bar(s)

Towel ring(s)

Medicine cabinet

Robe hook(s) (NA 45RL)

Tissue holder

Soap dispenser

OPTIONAL EQUIPMENT

Magic Mirror 29" HDTV (45RL)

Bedroom

28" HDTV (42QL)

32" HDTV (42HL)

43" Magic Mirror HDTV (45RL)

Ceiling fan

Powered king bed w/Ideal Rest® Natural Reserve digital comfort control mattress and remote controls

Bedspread, pillows, and shams

Headboard

Exterior

Exterior entertainment center 40" HDTV w/extendable/pivot mounting bracket, home theater soundbar system, and subwoofer

Auxiliary docking lamps

Driver-side service bay lights

Slideout storage compartment tray (extends out either side of the coach)

2 powered multi-stage, armless acrylic patio awnings w/LED lights and motion sensor

Powered acrylic entrance awning w/LED lights

Acrylic window awnings

KeyOne™ lock system

Lighted assist handle w/keyless entry keypad

Lighted storage compartments

Storage containers w/lids

7' step ladder

Stepwell lights w/interior switch

Automatic entrance steps

Lower front protective mask

Premier clearcoat automotive finish

Rear mud flaps

Full-width rear mudguard

Pull-Out Tailgate Package single burner induction range top, steel counter, refrigerator/freezer, bottle opener, garbage bag holder, paper towel holder, cold water access port, flexible water spout w/shut off, 15' coil water hose, LED light fixture, 110-volt/ AC receptacle, large storage area

OPTIONAL EQUIPMENT

Polished stainless steel on lower valance doors and panels

Exterior entertainment center 55" HDTV w/extendable/pivot mounting bracket, home theater soundbar system, and subwoofer (420L, 45RL)

Heating & Cooling System

TrueAir® Maximum Comfort A/C 3-13,500 BTU roof air conditioners w/2 heat pumps and 3 condensation pumps

Aqua-Hot® 450 hydronic dual-zone heating system w/continuous hot water and engine pre-heat

Triple-zone thermostat

OPTIONAL EQUIPMENT

Heated floor (45RL)

Electrical System

Service Center 120-volt AC power, cable input, portable satellite dish hook-up, QuickPort® service connection hatch, multi-plex panel, solar control module

PowerLine® Energy Management System Auxiliary start circuit

50-amp. power cord w/reel

100-watt solar panel battery charger

2,800-watt AC/DC Pure Sine inverter/charger w/remote panel

10,000-watt Cummins Onan® Quiet Diesel™ generator

AC/DC electrical distribution system

6 maintenance-free AGM deep-cycle Marine/ RV sealed coach batteries

Battery disconnect system (coach and chassis)

Automatic dual-battery charge control

Safe Guard® shoreline/generator automatic changeover switch w/surge protection

Chassis battery charger/maintainer Automatic generator start system

Battery disconnect system (coach and battery)

Plumbing System

Service Center multi-plex monitor panel, pressurized city water hookup w/diverter fill, drainage valves, exterior wash station, glove holder, holding tank flushing system, paper towel holder, 20' sewer hose w/QuickConnect, QuickPort service connection hatch, soap dispenser

TrueLevel™ holding tank monitoring system

Water supply hose w/reel

Full coach water filtration system

Portable LP tank w/gauge and LPG accessory connection (patio area)

On-demand water pump

Winterization Package water heater bypass valve and siphon tube

Heated holding tank compartments

Safety

LP, smoke, and carbon monoxide detectors

10 BC fire extinguisher Ground fault interrupter

Daytime running lamps

Fog lamps

High-mount brake lamps

Warranty⁷

12-month/15,000-mile basic limited warranty⁸ 36-month/36,000-mile limited warranty on structure⁸

10-year limited parts-and-labor warranty on roof skin $^{\rm 8}$

FOOTNOTES

- The height of each model is measured to the top of the tallest standard feature and is based on the curb weight of a typically equipped unit. The actual height of your vehicle may vary by several inches depending on chassis or equipment variations. Please check with your dealer for further information
- Floorplans feature a wide-body design over 96." In making your purchase
 decision, you should be aware that some states restrict access on some or
 all state roads to 96" in body width. Before making your purchase decision,
 you should confirm the road usage laws in the states of interest to you.
- The load capacity of your motorhome is designated by weight, not by volume, so you cannot necessarily use all available space when loading your motorhome
- 4. Capacities are based on measurements prior to tank installation. Slight capacity variations can result due to installation applications.
- Capacities shown are tank manufacturer's listed water capacity (W.C.).
 Actual filled LP capacity is 80% of listing due to overfilling prevention device on tank.
- Actual towing capacity is dependent on your particular loading and towing circumstances which includes the GVWR, GAWR, and GCWR as well as adequate trailer brakes. Please refer to the Operator's Manual of your vehicle for further towing information.
- 7. See separate chassis warranty.
- 8. See your dealer for complete warranty information.

NA Not Available

Not all items available in combination. See dealer for details.

Winnebago's® continuing program of product improvement makes specifications, equipment, model availability, and prices subject to change without notice. Published content reflects the most current product information at time of printing. Please consult your dealer for individual vehicle features and specifications.













Let us host Adventure



WGOAdventures.com

Connect with Winnebago (Click one of the following)









Show your Winnebago love with high-quality gifts and wearables.










Apparel | Gifts | Parts | Gear WinnebagoOutdoor.com

Find your style







Welcome to GoLife!

Visit our lifestyle blog for motorhome news, personal travelogues, and community stories. **WinnebagoLife.com**



PREFERRED CARE PROGRAM

We back our motorhomes with best-in-class support both before and after the sale:

- 12-month/15,000-mile basic limited warranty
- 36-month/36,000-mile limited warranty on structure
- 10-year limited parts-and-labor warranty on fiberglass roof
- Complimentary 24-hour roadside assistance program



- TripSaver® Fast Track
 Parts guarantees that in-stock warranty parts ship directly to your dealer within 24 hours
- National dealer service network

For more information, visit us WGOService.com



From RV to personal insurance, Winnebago RV Insurance can provide all the coverage and services you need to feel at home on the road.

For more information: (800) 642-4892





Join the Club, Join the Fun

Here's the perfect way to begin your life on the road as the owner of a new Winnebago – by joining the exclusive WIT Club. Start your adventure with other fun-loving WIT Club members from across the country and get the most out of your new Winnebago motorhome.



Members enjoy:

- Caravans and rallies
- Newsletters
- Local and state group activities
- RV travel benefits

See more at **WITClub.com**



Grand National Rally

Each year, thousands of Winnebago owners descend upon Forest City, Iowa. Rally-goers enjoy an unforgettable week reconnecting with friends, taking tours, participating in activities, and more. Join the adventure next July!

WINNEBAGO

CONTACT US

GENERAL INQUIRIES

Corporate Switchboard (641) 585-3535

CURRENT PRODUCT OWNER AND SERVICE-RELATED INQUIRIES

(800) 537-1885 or@winnebagoind.com

NEW VEHICLE SALES INQUIRIES

sales@winnebagoind.com

FAX

(641) 585-6966

POSTAL ADDRESS

Winnebago Industries, Inc. P.O. Box 152 Forest City, IA 50436

STREET ADDRESS

Winnebago Industries, Inc. 605 West Crystal Lake Road Forest City, IA 50436

©2016 Winnebago Seat belts are your most important hookup. Always buckle up.