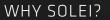
# SOLEI



WINNER



Primera<sup>®</sup> cab seats and furniture

LED ceiling lighting

MCD solar/blackout roller shades Residential refrigerator Smart Storage Powered patio awning with LED lighting Available exterior entertainment center with HDTV Polished Corian® galley countertops and mosaic tile backsplash

Constanting

Available washer and dryer



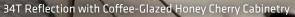




### Make the Move to Diesel

If you love diesel-pushers but don't love their typically hefty price tag, it's time to say hello to the Solei® from Winnebago.<sup>®</sup> It puts diesel-pusher performance and an upscale motorhome lifestyle within reach for more enthusiasts than ever. The Freightliner<sup>®</sup> XCS chassis sets the tone with a Cummins ISB 340-hp diesel engine. Select from three floorplans, such as the enhanced double-slideout 34T with the new Project 2000 front

overhead bunk option that expands your sleeping space for family or guests. All floorplans are smartly designed with space-saving features such as the BenchMark® dinette and a sofa that converts to a bed. A cutting-edge entertainment center and available fireplace make you feel at home while the Versa cab seats provide added comfort whether you're on the road or just relaxing. Make your diesel-pusher aspirations a reality in the Solei.





#### **Recognized Quality**

The Recreation Vehicle Dealer Association annually rates RV manufacturers and awards the Quality Circle Award to manufacturers that provide exceptional products, service and support. Winnebago Industries is proud to be the only manufacturer that has received this award every year since its inception.

## SOLEI Lounge

### WINNEBAGO



A sidewall entertainment center with 48" or 50" HDTV is the focal point of an incredible lounge designed to facilitate conversation, television viewing and sleeping with ease. Each floorplan boasts a slideout with a BenchMark® Dinette and the Flexsteel® Fold N Tumble sofa or Rest Easy® reclining sofa. The 34T gives you the option of Winnebago's exclusive inLounge™ sectional sofa that expands to seat the entire family. LED ceiling lights and available MCD solar/blackout roller shades come standard and you can get cozy with the available electric fireplace.



## SOLEI Lounge

## WINNEBAGO















## **SOLEI** Galley

## WINNEBAGO

A spacious galley is a must in today's diesel pusher, and the Solei<sup>®</sup> pushes the limits with elegant features like an expansive Corian<sup>®</sup> countertop and a decorative backsplash. The sky is the limit when planning your meals thanks to a microwave/convection oven, three-burner range and two-door residential refrigerator/freezer with an icemaker.







## **SOLEI** Galley

## WINNEBAGO











## **SOLEI** Bedroom/Bath

## WINNEBAGO



Enjoy a private master bedroom with a queen bed and large wardrobe. Upgrade to the Nouveau<sup>™</sup> Ideal Rest<sup>®</sup> Digital comfort control mattress that lets you digitally dial in your comfort level for a better night's sleep from coast to coast. All three floorplans feature a standard bedroom HDTV, with the 38R including a space-saving flip-down model built into the ceiling. The 38R brings a new level of flexibility to family travel with a multipurpose room housing a Flex Bed system that converts into comfortable bunk beds.







#### SOLEI Cab

## WINNEBAGO



Welcome to diesel living. In the Solei, that means the performance of a 340-hp Cummins<sup>®</sup> ISB diesel engine and the comfort of a power-adjustable Versa driver's seat. The standard passenger seat can be swapped for the +Lounger that adds a footrest and flip-up workstation. The cab stereo system is rolled into the rearview monitor for quick and easy touch screen control. This same system includes an iPod<sup>®</sup>/MP3 input, a remote, and it can be upgraded with SiriusXM<sup>™</sup> radio.





+Lounger with Flip-up Work Station

#### SOLEI Exterior

## WINNEBAGO

Pull in, park and press a button to extend the Carefree® Latitude lateral arm patio awning with a built-in motion sensor-the first RV awning that extends without requiring any unsightly vertical sidewall supports. Then pull the chairs out of the large, lighted storage bays and enjoy an outdoor movie on the 32" HDTV in the available exterior entertainment center. A premium high-gloss sidewall skin gives your Solei a cutting edge appearance that is further enhanced by stylized aluminum wheels on the 36G and 38R.









Stainless Steel Wheels (36G, 38R)



## **SOLEI** Exterior

## WINNEBAGO



#### SOLEI SuperStructure

### WINNEBAGO

Fiberglass Roof The crowned, one-piece fiberglass roof is backed by a 10-year limited parts-and-labor roof skin warranty.

Thermo-Panel<sup>®</sup> Sidewalls

By layering fiberglass and high-density block foam insulation with welded aluminum support structures, we create some of the industry's strongest, most durable and lightweight sidewalls.

> E-Coating An electrodeposition coating helps protect critical steel components.

> > **Embedded Steel** Metal substructures embedded into the sidewall provide solid attachment points to keep cabinets and appliances mounted securely in place.

Solid Framework Aluminum extruded in our own facility to our exacting standards creates an extremely strong and solid structural framework.



Every coach—from our smallest Class C to our largest diesel-pusher model—is built to Winnebago's<sup>®</sup> legendary SuperStructure<sup>®</sup> construction standards. It's a process developed and refined over more than 50 years of building some of the strongest, most durable coaches in the industry.

Laser-Cut Tubing Precision laser cutters create precise joints in structural steel that are stronger and require less welding.



**Interlocking Joints** Specially engineered interlocking joints connect the floor, sidewalls and roof where competitors often

rely on simple screws to bear the weight.



#### SOLEI SuperStructure

## WINNEBAGO

Before rolling out of our factories, every coach undergoes an extensive 113-point inspection. Each coach also passes a high-pressure water test that simulates rain at a rate of 50-inches per hour to check for leaks. During the design process, our computer simulations, physical testing center, and rigorous test track ensure each model is built to last.

At Winnebago, we treat the features you can't see with the same care as the ones you can. Look in the access panels of some of our competitors' coaches and you'll see loose insulation and wires haphazardly strewn about. Winnebago maintains a clean fit and finish throughout so your coach will last for the long haul.

We process and finish key aluminum parts. We rotocast our own plastic components. In fact, we manufacture most of our own parts so they are designed to fit the space, rather than fitting the space to an awkward off-the-shelf component size.









W Visit BetterBuiltRVs.com to gain real insight into what goes into a Winnebago motorhome.

We're proud of TAKE A TOUR We're proud of our processes, state-of-the-art facilities, and the people who make Winnebago number one. We invite you to visit our complex in Forest City, Iowa, for a firsthand look at the dedication and technology behind every motorhome we build.

Call (641) 585-6936 or (800) 643-4892 or visit us online at WinnebagoInd.com/company/visit for more information.

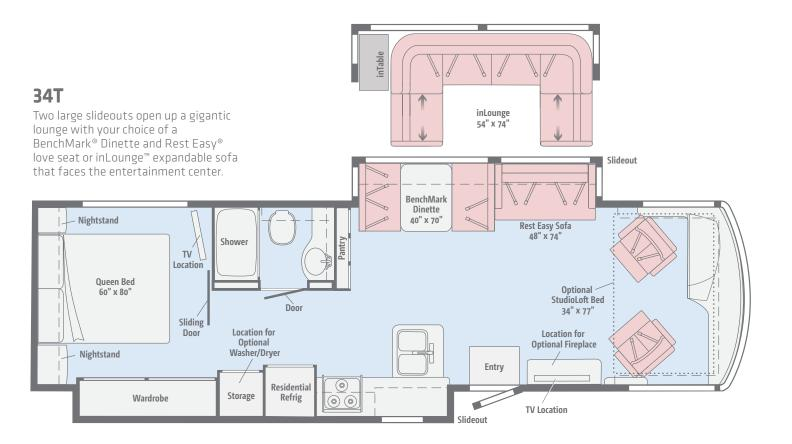









Click here to explore this floorplan's web page.





Dimensions shown are for sleeping space only and may vary due to styling differences. Dashed lines denote overhead storage areas. Floorplans and specifications are also available online at **WinnebagoInd.com.** 



### WINNEBAGO



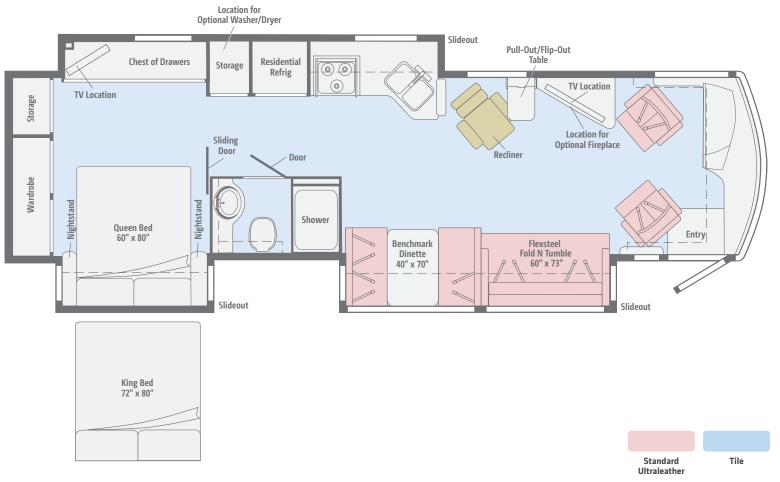
Click here to explore this floorplan's web page.

#### 36G

Floorplans

SOLEI

The 36G boasts an incredible lounge that incorporates the Flexsteel® Fold N Tumble sofa, movable recliner and swivel cab seats positioned around a robust sidewall entertainment center.



Dimensions shown are for sleeping space only and may vary due to styling differences. Dashed lines denote overhead storage areas. Floorplans and specifications are also available online at **WinnebagoInd.com.** 



#### SOLEI Floorplans

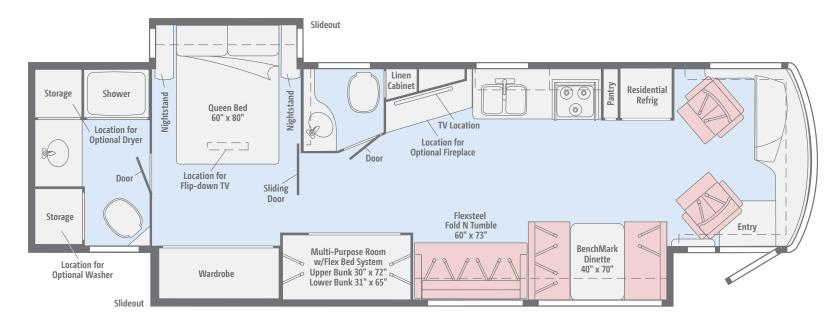
### WINNEBAGO

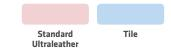


Click here to explore this floorplan's web page.

#### 38R

There's something for everyone in the 38R featuring four separate sleeping areas, a multipurpose room with bunk beds and cozy features like an available fireplace.





Dimensions shown are for sleeping space only and may vary due to styling differences. Dashed lines denote overhead storage areas. Floorplans and specifications are also available online at WinnebagoInd.com.



#### SOLEI Décor

WINNEBAGO

Choose from three fabric collections and three wood finishes.

## **Falling Star**



Ultraleather

Feature Fabric

Bedspread

Corian Countertop (Galley)

Vinyl Tile



Coffee-Glazed Honey Cherry Coffee-Glazed Vienna Maple



Glazed Driftwood (NA 38R)

Winnebago® reserves the right to change décor materials and specifications without notice or obligation. Décor is also available online at WinnebagoInd.com.

## WINNEBAGO

Choose from three fabric collections and three wood finishes.

Décor

### Monument

SOLEI



Ultraleather

Feature Fabric

Bedspread

Corian Countertop (Galley)

Vinyl Tile



Coffee-Glazed Honey Cherry



Coffee-Glazed Vienna Maple



Glazed Driftwood (NA 38R)

Winnebago® reserves the right to change décor materials and specifications without notice or obligation. Décor is also available online at WinnebagoInd.com.

Choose from three fabric collections and three wood finishes.

Décor

### Reflection

SOLEI



Ultraleather

Feature Fabric

Bedspread

Corian Countertop (Galley)

Vinyl Tile



Coffee-Glazed Honey Cherry



Coffee-Glazed Vienna Maple



Glazed Driftwood (NA 38R)

Winnebago® reserves the right to change décor materials and specifications without notice or obligation. Décor is also available online at WinnebagoInd.com.

## **SOLEI** Paint

Striking full-body paint brings more depth and shine to your Solei.



Mahogany FULL-BODY PAINT



Pewter FULL-BODY PAINT



#### SOLEI Paint

Striking full-body paint brings more depth and shine to your Solei.



Sand Stone



Silver Pearl FULL-BODY PAINT



Silver Sky



## **SOLEI** Specifications

## Winnebago

### WEIGHTS & MEASURES

	34T	36G	38R
Length	35'6"	37'10"	39'10"
Exterior Height <sup>1</sup>	11'11"	11'11"	11'11"
Exterior Width <sup>2</sup>	8'5.5"	8'5.5"	8'5.5"
Exterior Storage <sup>3</sup> (cu. ft.)	153	222	228
Awning Length	17'	11'6"	20'
Interior Height	6'8"	6'8"	6'8"
Interior Width	8'0.5"	8'0.5"	8'0.5"
Freshwater Tank Capacity <sup>4</sup> (gal.)	84	84	84
Water Heater Capacity (gal.)	10	10	10
Holding Tank Capacity - Black/Gray <sup>4</sup> (gal.)	48/54	48/54	44/54
LP Capacity <sup>5</sup> (gal.)	23	23	23
Fuel Capacity (gal.)	90	90	90
GCWR <sup>6</sup> (lbs.)	30,000	33,000	33,000
GVWR (lbs.)	26,000	27,910	27,910
GAWR - Front (lbs.)	10,410	10,410	10,410
GAWR - Rear (lbs.)	17,500	17,500	17,500
Wheelbase	208"	236"	260"

Cab Conveniences

support, and multi-adjustable recline

3-point seat belts

AppRadio One

**Cruise control** 

windshield)

windows)

Power steering

Map lights (38R)

w/foot-actuated pedal

12-volt powerpoints

Cab seats adjustable armrests, fixed lumbar

6-way power driver seat & passenger seats

with 6.2" LCD color touch screen, handheld

Bluetooth<sup>®</sup> SiriusXM<sup>®</sup>-ready, Spotify<sup>®</sup>

remote, iPod<sup>®</sup>/MP3 input, rear color camera,

Radio/Rearview Monitor System DVD receiver

Powered MCD blackout roller visor/shade (front

MCD blackout roller shade (driver and passenger

Chassis/house battery radio power switch

**Powered stepwell cover** (NA 34T)

TRW<sup>®</sup> tilt/telescopic steering column

Power mirrors w/defrost and sideview camera

#### Freightliner® XCS Chassis

340-hp Cummins® ISB 6.7L

Allison<sup>®</sup> 6-speed automatic 2100 MH transmission (34T)

Allison 6-speed automatic 2500 MH transmission (36G, 38R)

Information display center

NeWay<sup>®</sup> front and rear air suspension

160-amp. alternator

Air brakes w/ABS

Engine exhaust brake

#### Automatic hydraulic leveling jacks

7-pin trailer wiring

**Trailer Hitch**<sup>6</sup> 5,000-lb. drawbar/500-lb. maximum vertical tongue weight

Stainless steel wheel liners (34T)

Stylized aluminum wheels (36G, 38R)

OPTIONAL EQUIPMENT

+Lounger passenger cab seat w/footrest and flip-up workstation

**SiriusXM**<sup>™</sup> (subscription not included), iPod<sup>®</sup> interface connector, receiver, remote

### Interior

48" HDTV (34T. 36G) 50" HDTV (38R) USB/multi-outlet charging station w/surge protection (38R) Home theater sound bar system DVD player w/remote Satellite system ready Digital TV amplified antenna system LED ceiling lights MCD blackout roller shades Soft vinyl ceiling OnePlace<sup>®</sup> systems center Tinted, dual-glazed coach windows **Powered ventilator fan** (galley) Washer and dryer prep Assist bar

Vinyl flooring throughout USB charger (NA 38R)

#### OPTIONAL EQUIPMENT

Washer and dryer

Electric fireplace

Powered StudioLoft<sup>™</sup> w/privacy curtain, ladder, cargo net (34T)

Automatic HDTV satellite antenna MCD solar/blackout roller shades

## Galley

Corian<sup>®</sup> countertops and decorative backsplash

2-door residential refrigerator/freezer w/icemaker

Microwave/convection oven w/range fan and touch control

3-burner range top w/storage below

Corian range and sink covers

### Bath

Laminate countertop Flexible showerhead Textured glass shower door Skylight Porcelain toilet w/foot pedal and sprayer (electric flush in rear bath, 38R) One-piece fiberglass shower surround Powered roof vent(s) Medicine cabinet Tissue holder Towel bar(s) Towel ring(s)

#### Bedroom

28" HDTV (38R) 32" HDTV (34T) 40" HDTV (36G) Queen bed w/innerspring mattress Bedspread and pillow shams Headboard Room divider curtain (38R)

#### **OPTIONAL EQUIPMENT**

Queen Ideal Rest® Nouveau digital comfort control mattress (w/storage below) King Ideal Rest Nouveau digital comfort control mattress (36G)

### Exterior

Powered patio awning w/LED lighting 2nd powered patio awning w/LED lighting (34T) Exterior compartment 110-volt duplex, TV antenna and 3-way A/V receptacles KeyOne® lock system Porch light w/Interior switch (36G, 38R) Powered entrance awning (36G, 38R) Lighted storage compartments Automatic entrance steps Lower front protective mask Premium high-gloss sidewall skin

## **SOLEI** Specifications

### Winnebago

#### **OPTIONAL EQUIPMENT** Exterior entertainment center w/32" HDTV

#### Heating & Cooling System

**2-13,500 BTU air conditioners** (1 A/C, 1 A/C w/heat pump) (34T)

**2-15,000 BTU air conditioners** (1 A/C, 1 A/C w/heat pump) (36G, 38R)

**35,000 BTU ducted furnace** (34T) **40,000 BTU ducted furnace** (36G, 38R)

### Electrical System

Service Center cable TV input, 50-amp power cord, shoreline/generator automatic changeover switch, portable satellite hookup

2,000-watt inverter/charger w/remote panel with coach battery disconnect switch

6,000-watt Cummins Onan® generator

Auxiliary start circuit

AC/DC electrical distribution system

4 deep-cycle Group 31 Marine/RV batteries Battery disconnect system (coach and chassis)

PowerLine® Energy Management System

Automatic dual-battery charge control

Automatic generator start system

### Plumbing System

Service Center pressurized city water hookup w/diverter fill, freshwater drain, drainage valves, exterior wash station w/ pump switch, holding tank flushing system, 20' sewer hose

On-demand water pump

10-gallon LP 110-volt electric water heater w/electric ignition TrueLevel<sup>™</sup> holding tank monitoring system

Full-coach water filtration system Permanent-mount LP tank w/gauge Heated holding tank compartment

#### Safety

LP, smoke, and carbon monoxide detectors

10 BC fire extinguisher Ground fault interrupter

High-mount brake lamps

Daytime running lamps

Child seat tether anchor

### Warranty<sup>7</sup>

12-month/15,000-mile basic limited warranty<sup>8</sup>

36-month/36,000-mile limited warranty on structure<sup>8</sup>

10-year limited parts-and-labor warranty on roof  $skin^{\scriptscriptstyle 8}$ 

#### FOOTNOTES

- The height of each model is measured to the top of the tallest standard feature and is based on the curb weight of a typically equipped unit. The actual height of your vehicle may vary by several inches depending on chassis or equipment variations. Please check with your dealer for further information.
- Floorplans feature a wide-body design over 96." In making your purchase decision, you should be aware that some states restrict access on some or all state roads to 96" in body width. Before making your purchase decision, you should confirm the road usage laws in the states of interest to you.
- The load capacity of your motorhome is designated by weight, not by volume, so you cannot necessarily use all available space when loading your motorhome.
- Capacities are based on measurements prior to tank installation. Slight capacity variations can result due to installation applications.
- Capacities shown are tank manufacturer's listed water capacity (W.C.). Actual filled LP capacity is 80% of listing due to overfilling prevention device on tank.
- Actual towing capacity is dependent on your particular loading and towing circumstances which includes the GVWR, GAWR, and GCWR as well as adequate trailer brakes. Please refer to the Operator's Manual of your vehicle for further towing information.
- 7. See separate chassis warranty.
- 8. See your dealer for complete warranty information.

NA Not Available

Not all items available in combination. See dealer for details. Winnebago's<sup>6</sup> continuing program of product improvement makes specifications, equipment, model availability, and prices subject to change without notice. Published content reflects the most current product information at time of printing. Please consult your dealer for individual vehicle features and specifications.





ly cool.

Winnebago TV

for motorhome news, personal travelogues, and community stories. WinnebagoLife.com

Welcome to

WinnebagoLife We call it GoLife for





We back our motorhomes with best-in-class support both before *and* after the sale:

- 12-month/15,000-mile basic limited warranty
- 36-month/36,000-mile limited warranty on structure
- 10-year limited parts-and-labor warranty on fiberglass roof
- Complimentary 24-hour roadside assistance program



TRIPSAVER FAST TRACK PARTS WINNEBAGO

- TripSaver<sup>®</sup> Fast Track Parts guarantees that in-stock warranty parts ship directly to your dealer within 24 hours
- National dealer service network

For more information:

WGOService.com





From RV to personal insurance, Winnebago RV Insurance can provide all the coverage and services you need to feel at home on the road.

For more information: (800) 642-4892



#### Join the Club, Join the Fun

Here's the perfect way to begin your life on the road as the owner of a new Winnebago – by joining the exclusive WIT Club. Start your adventure with other fun-loving WIT Club members from across the country and get the most out of your new Winnebago motorhome.



#### Members enjoy:

- Caravans and rallies
- Newsletters
- Local and state group activities
- RV travel benefits

See more at **WITClub.com** 



### **Grand National Rally**

Each year, thousands of Winnebago owners descend upon Forest City, Iowa. Rally-goers enjoy an unforgettable week reconnecting with friends, taking tours, participating in activities, and more. Join the adventure next July!



### CONTACT US

#### **GENERAL INQUIRIES**

Corporate Switchboard (641) 585-3535

#### CURRENT PRODUCT OWNER AND SERVICE-RELATED INQUIRIES

(800) 537-1885 or@winnebagoind.com

#### NEW VEHICLE SALES INQUIRIES

sales@winnebagoind.com

**FAX** (641) 585-6966

#### **POSTAL ADDRESS**

Winnebago Industries, Inc. P.O. Box 152 Forest City, IA 50436

#### **STREET ADDRESS**

Winnebago Industries, Inc. 605 West Crystal Lake Road Forest City, IA 50436