









S ince 1960, when the first Skyline RV rolled off the production line, the Nomad name has hosted more campfires, fish fries, marshmallow roasts, sing-alongs and morning coffee than any other camper out there.

There may have been a Nomad in your grandfather's deer camp, or your father's first vacation trailer—your first camping experience.

Today, the Nomad name lives on with the Skyline legacy of producing a full-featured RV for a fair price. Hundreds of thousands of satisfied campers choose the Nomad brand over the years.

Welcome to the new Nomad travel trailers.





Since 1960. Comfort, Always in Style.



Roomy residential shower

Most Skyline floorplans feature shower/tub combinations. There is plenty of space to shower and the lip at the bottom is convenient for bathing children.

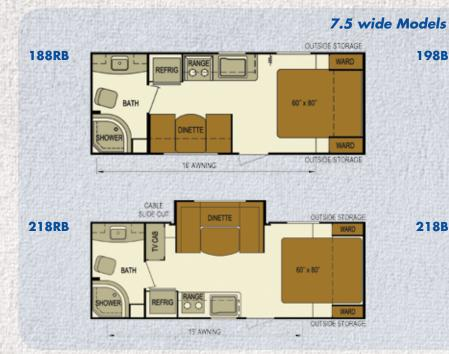


Full-size bathroom mirror

Cumbersome medicine cabinets simply aren't practical in lightweight RVs. Skyline maximizes the space with a more functional full-size mirror in the bathroom and a large vanity for toiletries.

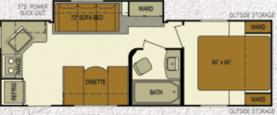


Floorplans and Specifications

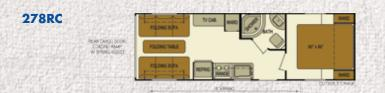




258RK



14 XANNO



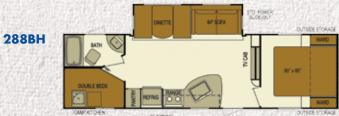
198BH







- IS ANYONG LOT



21 KINNO V

There's a Nomad for Every Family.



NOMAD TRAVEL TRAILERS		Model	GVWR	UVW	Hitch		Fresh (gallons)	Gray (gallons)	Black (gallons)	LP	Length	Height	Width	Interior Hieght
	7'.5″ WIDE PRODUCT	188RB	6200	3395	590	2265	32	28	28	(2) 20	23' 8"	10' 1"	90"	78"
		198BH	6200	4050	520	1708	32	28	28	(2) 20	24' 6"	10' 1"	90"	78"
		218RB	TBD	TBD	TBD	TBD	TBD	TBD	TBD	TBD	TBD	TBD	TBD	TBD
		218BH	TBD	TBD	TBD	TBD	TBD	TBD	TBD	TBD	TBD	TBD	TBD	TBD
	8' WIDE PRODUCT	238RB	7750	5950	810	1378	46	80	40	(2) 20	30' 0"	11' 6"	96"	78"
		258BH	7750	5840	640	1488	46	40	40	(2) 20	30' 3"	11' 6"	96"	78"
		258RK	7750	5840	640	1488	46	80	40	(2) 20	29' 11"	11' 6"	96"	78"
		268RE	7750	6715	715	613	46	80	40	(2) 20	30' 4"	11' 6"	96"	78"
		278RC	7750	5280	945	1525	46	40	40	(2) 20	29' 8"	11' 6"	96"	78"
		288BH	11200	6515	880	4263	46	40	40	(2) 20	32' 11"	11' 6"	96"	78"
		308BH	11200	7555	1120	2525	46	40	40	(2) 20	36' 10"	11'6"	96"	78"
	XL	329BH XL	11200	8840	1210	1918	46	80	40	(2) 20	38' 0"	11' 6"	96"	84"
		329RL XL	11200	7965	1030	2793	46	80	40	(2) 20	37' 4"	11' 6"	96"	84"

With over 50 years of building the Nomad, we've learned a few details about what you look for in a camper. We listen, it's the little things that count. SkySmart features are practical touches, **exclusive** to Skyline RV products, to make your family's camping experience easier, safer and more enjoyable.





Recessed range

Space is always a premium and counter space is no different. The recessed range with cover allows consumers to utilize that space when not in use. This is far more convenient and practical than traditional sink covers, because the sink is used far more often than the stovetop.



Slide out picnic table

There is never enough room on the picnic table at the campsite. Every Nomad comes with a slide out table for food preparation and your convenience.



Single bowl sink

A large basin is far more practical for campers then double sinks. The large sink makes washing cumbersome pots and numerous dishes simple. The recessed range with cover provides additional space for drying as well.



Outdoor kitchen with grill and slide out table

Enjoy the great outdoors all day with the outdoor kitchen. Maximize the outdoor space with an all-weather, folding table that stores securely in an exterior compartment when not in use. The outdoor grill also provides another option for campground cooking.





SkyTotes provide campers a storage space that is large and organized. The storage bins allow for organized storage in an easyto-access compartment under the bed. It's easy to load/unload the SkyTote in the house then bring it out to your Skyline, plus it will keep clothes and camping gear from getting lost under the bed.



Bunk stair system

Most RV ladders are too narrow and steep for small children. The pullout bunk stairs give kids a larger, wider foothold and the carpeted stairs mean less scraped knees.

Since 1960. Innovation, Always in Style.

Family Rooms

All Nomad floorplans have family rooms ready for relaxing. Large entertainment centers with flat screens, comfortable sleeper sofas and dinettes are just a few choices. Bedrooms with full privacy walls and doors are available on most models.



Kitchens

From island kitchen floorplans to galley arrangements, Nomad kitchens are fully equipped with quality appliances and plenty of storage to feed the largest family. Large food storage pantries are standard on most models.

Bedrooms

Whether you choose a one-bedroom floorplan with standard queen sized bed, or a two-bedroom bunkhouse/ guest model, comfortable sleeping with loads of storage awaits your family. Roomy, 80-inch beds are standard on all floorplans.



Standards and Options Nomad & Nomad XL Edition

Bedroom

- 60" x 80" bed
- SkySmart bed base with 8 baskets (4 large /4 small)
- SkySmart bunk tote system for all bunk room models
- Quilted reversible bed spread
- Bedroom nightstand
- Solid bedroom door (Floorplan specific)
- Overhead shelf above bed
- Hard valances with mini-blinds

Bathroom

- Residential shower with decorative shower curtain
- Foot flush toilet
- Large, residential bathroom mirror
- Bathroom trash can

Kitchen/Living room

- Flush lighting USB port in kitchen
- (floorplan specific)
- Residential valance with night shades (except kitchen)
- Single bowl plastic sink with faucet
- Recessed glass range cover
- Jensen AM/FM/CD System
- Residential dinette with storage (dinette w/top opening)
- Kitchen drawers
- Kitchen trash can
- Two speakers

Exterior/Utilities

- Large pass-thru storage
- New exterior graphics
- Power awning w/integrated speakers
- LED light on exterior above door
- Black tank flush
- 13K BTU A/C
- Detachable power cord
- 25K BTU furnace (16K on 7.5') w/ Flex Duct heating
- Winegard TV antenna
- Steel wheels
- Four stab jacks (2 on 7.5' wide)

Compliments of:

Options

- 32" LED TV / 24" LED TV (7.5' wide)
- Tri-fold sofa
- Power stab jacks
- Power tongue jacks
- 50 AMP Service with 2nd A/C (non-ducted)
- 15K BTU A/C
- Outside grill and bracket
- Outside shower
- Enclosed underbelly
- Four aluminum wheels
- Spare tire kit with steel rim
- 17" oven
- Polar pack option
- Exterior folding handle
- Exterior folding table
- Six Gallon DSI water heater
- LP bottle cover

Manufacturer's Note: Due to constant product improvements, the specifications, component parts and standard/optional equipment are subject to change without notice or obligation. Product photography or diagrams may show equipment that is optional. Slyline reserves the right to make changes in prices and models and to discontinue models without notice or obligation. Components, parts or chassis may have been manufactured at times other than the model year indicated. All capacities are approximate and dimensions are nominal. All dry weights are based on standard model features and do not include optional features or equipment. Various RV components and features may differ to conform to local codes. Appliances and other components are warranted by the individual manufacturer.



www.skylinerv.com





See the above dealer for further information and prices.





Skyline RV • 1209 South Division Street, Bristol, IN 46507 Phone: (574) 848-7621 • Fax: (574) 574-848-7626

