

- Powered patio awning with LED lighting and metal wrap
- Residential refrigerator with icemaker (36Z)
- Corian® galley countertops, sink covers, and decorative backsplash
- · One-piece fiberglass roof
- Versa easy-swivel driver's seat
- · Available exterior entertainment center
- Available powered StudioLoft™ bed
- · Motoraid supplemental hot water and heating system
- AM/FM/touch screen radio with CD/DVD player
- · Dash workstation with USB cable connection
- Automatic hydraulic leveling jacks with 3-position controls



## **Built for Fun and Adventure**

Fun-loving adventurers, meet your fun-loving Class A coach: the Sunova® Built to Winnebago's legendary quality standards, the newly-styled Sunova is packed with features that may have you wishing your trips would never end. Corian® countertops, Versa easy-swivel driver's seat, and MCD solar/blackout roller shades are as functional as they are beautiful. This year, the 36Z brings a new look to the Sunova

lineup with a bath-and-a-half floorplan and an available powered StudioLoft™ bed that adds sleeping space on demand. Each floorplan opens wide with three slideouts that offer plenty of living and entertainment options such as a retractable HDTV, Glide & Dine table, an available Rest Easy® sofa, and available Euro recliner. Don't miss another season of fun and adventure in your very own Sunova.

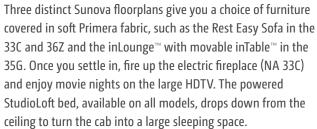


## **Recognized Quality**

The Recreation Vehicle Dealer Association annually rates RV manufacturers and awards the Quality Circle Award to manufacturers that provide exceptional products, service and support. Winnebago Industries is proud to be the only manufacturer that has received this award every year since its inception.



























**WINNEBAGO** 

Get cooking in a galley that features a 3-burner range top, microwave/convection oven, and Corian® solid-surface countertops with matching sink covers. A 4-door refrigerator/freezer in the 33C and 35G or 2-door residential refrigerator/freezer in the 36Z provides an abundance of cold storage.



















For maximum sleeping comfort, the Sunova offers a wide variety of king and queen mattress choices, including the Ideal Rest® Nouveau digital comfort control mattress. A powered bed on the 35G lets you raise the bed to watch the standard bedroom HDTV. The 36Z gives you the privacy of a master bath with a second mid-coach half-bath.











Hit the road in a 6-way power-adjustable driver's seat with a soft and durable Primera covering. Both cab seats swivel to become part of the lounge, and a dash workstation flips out for the passenger. A 6" color touch screen controls both the dash stereo system and the Rearview Monitor System.









Single-paddle latches on the exterior storage compartments hold secure and open easily. Enjoy all-new exterior styling while you stretch out beneath the powered patio awning with LED lighting and metal wrap. Add an exterior entertainment center with an HDTV to take your tailgate party to the next level.

















## **Fiberglass Roof**

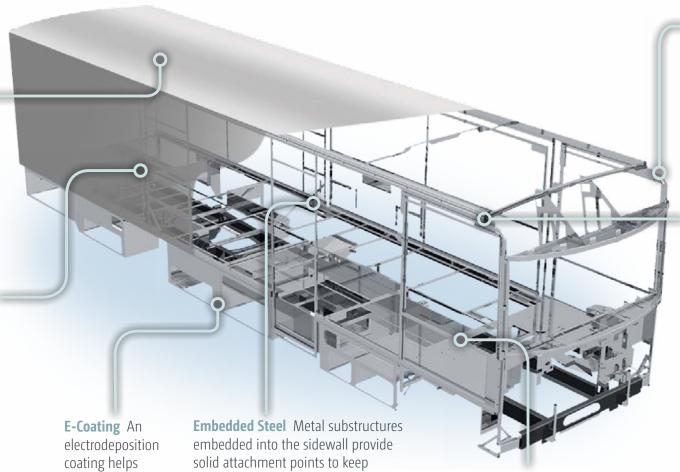
The crowned, one-piece fiberglass roof is backed by a 10-year limited parts-and-labor roof skin warranty.

### Rubber Can't Cut It

Rubber roofs used by competitors can streak and degrade over time.

#### Thermo-Panel® Sidewalls

By layering fiberglass and high-density block foam insulation with welded aluminum support structures, we create some of the industry's strongest, most durable and lightweight sidewalls.



**Laser-Cut Tubing** 

Precision laser cutters create precise joints in structural steel that are stronger and require less welding.

**Interlocking Joints** 

Specially engineered interlocking joints connect the floor. sidewalls and roof where competitors often rely on simple screws to bear the weight.

protect critical steel components. cabinets and appliances mounted securely in place.

Solid Framework Aluminum extruded in our own facility to our exacting standards creates an extremely strong and solid structural framework.



Every coach—from our smallest Class C to our largest diesel-pusher model—is built to Winnebago's® legendary SuperStructure® construction standards. It's a process developed and refined over more than 50 years of building some of the strongest, most durable coaches in the industry.



**TESTING** Before rolling out of our factories, every coach undergoes an extensive 113-point inspection. Each coach also passes a high-pressure water test that simulates rain at a rate of 50-inches per hour to check for leaks. During the design process, our computer simulations, physical testing center, and rigorous test track ensure each model is built to last.

**DETAILS** At Winnebago, we treat the features you can't see with the same care as the ones you can. Look in the access panels of some of our competitors' coaches and you'll see loose insulation and wires haphazardly strewn about. Winnebago maintains a clean fit and finish throughout so your coach will last for the long haul.



our own plastic components. In fact, we manufacture most of our own pa so they are designed to fit the space, rather than fitting the space to an awkward off-the-shelf component size.























Visit **BetterBuiltRVs.com** to gain real insight into what goes into a Winnebago motorhome.

## **TAKE A TOUR** We're proud of our processes, state-of-the-art facilities, and the people who make Winnebage number one. We invite you to vicit our

state-of-the-art facilities, and the people who make Winnebago number one. We invite you to visit our complex in Forest City, lowa, for a firsthand look at the dedication and technology behind every motorhome we build.

Call **(641) 585-6936** or **(800) 643-4892** or visit us online at **WinnebagoInd.com/company/visit** for more information.











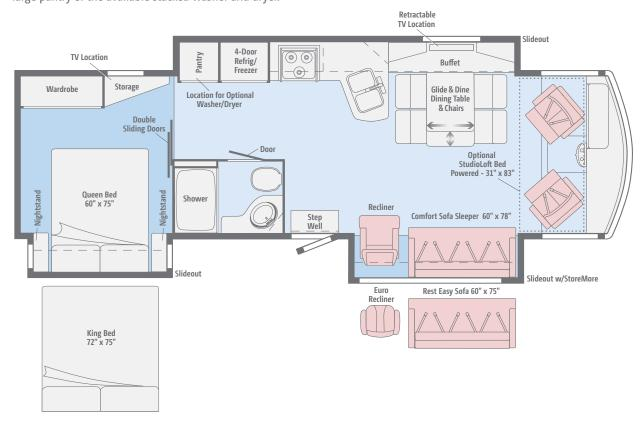






## **33C**

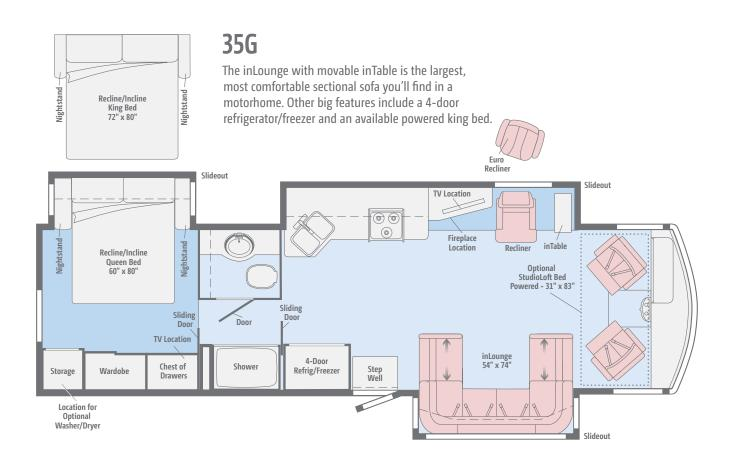
Three slideouts and a mid-coach entry create a generous living space complete with the Comfort Sofa Sleeper, recliner, swivel cab seats, and the Glide & Dine dining table. Choose a large pantry or the available stacked washer and dryer.









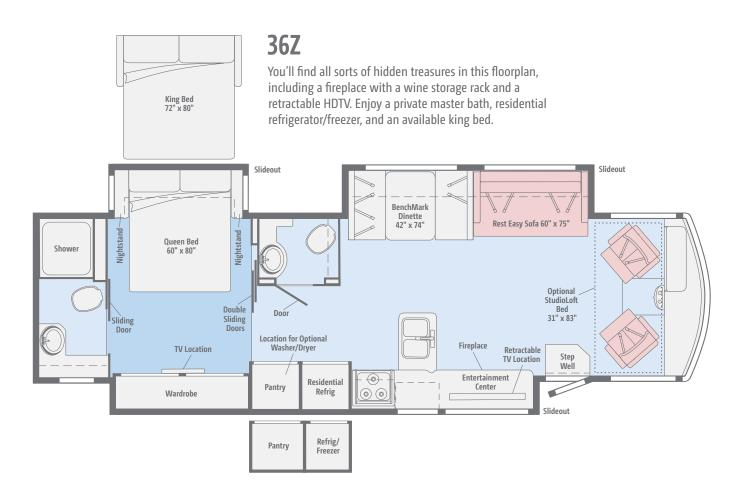


















Choose from three fabric collections and three wood finishes.

## **Falling Star**






Honey Cherry



Coffee-Glazed Vienna Maple (Upgrade)



Glazed Driftwood (Upgrade)







Choose from three fabric collections and three wood finishes.

## Monument






Honey Cherry



Coffee-Glazed Vienna Maple (Upgrade)



Glazed Driftwood (Upgrade)







Choose from three fabric collections and three wood finishes.

## Reflection






Honey Cherry



Coffee-Glazed Vienna Maple (Upgrade)



Glazed Driftwood (Upgrade)







Choose from four stylish full-body paint selections.







Choose from four stylish full-body paint selections.







33C	35G	36 <b>Z</b>
34'4"	36'2"	37'2"
12'5"	12'4"	12'4"
8'5.5"	8'5.5"	8'5.5"
104	115.8	122.2
19'	18'	20'
6'8"	6'8"	6'8"
8'0.5"	8'0.5"	8'0.5"
73	80	83
10	10	10
39/60	38/50	33/41 & 47/44
18	18	18
80	80	80
26,000	26,000	26,000
22,000	22,000	22,000
8,000	8,000	8,000
15,000	15,000	15,000
220"	228"	242"
5	5	7
	34'4" 12'5" 8'5.5" 104 19' 6'8" 8'0.5" 73 10 39/60 18 80 26,000 22,000 8,000 15,000 220"	34'4" 36'2" 12'5" 12'4" 8'5.5" 8'5.5" 104 115.8 19' 18' 6'8" 6'8" 8'0.5" 8'0.5" 73 80 10 10 39/60 38/50 18 18 80 80 26,000 26,000 22,000 8,000 15,000 15,000 220" 228"

<sup>\*</sup> The 36Z uses separate black and gray tanks for each bathroom

## Ford® F53 Chassis

362-hp 6.8L Triton® V10 SEFI engine, TorqShift™ 6-speed automatic transmission w/tow/haul, Hydro-Max power brakes, 4-wheel ABS, 175-amp. alternator

#### 7-pin trailer wiring

Trailer Hitch<sup>6</sup> 5,000-lb. drawbar/500-lb. maximum vertical tongue weight

Automatic hydraulic leveling jacks w/3-position controls

Stylized aluminum wheels

**OPTIONAL EQUIPMENT** 

Rear inner dual valve stem extensions

## **Cab Conveniences**

**Cab seats** hinged armrests, fixed lumbar support, and multi-adjustable slide/recline/swivel

6-way power driver seat

3-point seat belts

Radio/Rearview Monitor System 6" LCD color touch screen, handheld remote, USB cable connection, color cameras (sides and rear)

Chassis/house battery radio power switch

Power steering w/tilt wheel

**Cruise control** 

Power mirrors w/defrost and sideview cameras

Map lights

MCD solar/blackout powered front shade

Solar shades and privacy curtains for driver and passenger windows

**Defroster fans** 

**Dash workstation** w/USB and 12-volt powerpoint

Passenger-side curb view window

#### **OPTIONAL EQUIPMENT**

Passenger seat w/footrest

SiriusXM™ receiver (subscription not included),



### Interior

Glide & Dine table/buffet/chairs w/retractable 48" **HDTV** (33C)

48" HDTV (35G, 36Z)

Amplified digital HDTV antenna system

**Electric fireplace** (35G, 36Z)

**LED** ceiling lights

Satellite system ready (lounge and bedroom)

Soft vinyl ceiling

MCD solar/blackout roller shades (on select windows)

OnePlace® systems center

Tinted, dual-pane windows

Powered ventilator fan (bedroom 35G, 36Z)

Powered ventilator fan (lounge)

**Powered roof vent** (bath(s))

Video selection system

Washer/dryer prep (33C, 35G)

#### **OPTIONAL EQUIPMENT**

Powered StudioLoft,™ ladder, dome LED lights

Stackable washer/dryer (33C, 35G)

Winegard® Mission® automatic satellite TV antenna system

**Home Theater Sound System** amplifier, DVD player, receiver, speakers, and subwoofer

Vinyl floor throughout

## Galley

Corian® solid-surface countertop, decorative backsplash, and sink covers

Microwave/convection oven w/vented range fan (touch control)

3-burner range top w/cover and storage below

Flip-up countertop extension (33C)

2-door residential refrigerator/freezer w/icemaker

4-door refrigerator/freezer w/icemaker (33C, 35G)

#### **OPTIONAL EQUIPMENT**

3-burner range w/cover and oven

Large-capacity 2-door refrigerator/freezer w/icemaker, water filter, 2 Group 31 batteries (36Z)





### Bath

Laminate countertop

Flexible showerhead

Textured glass shower door

Skylight

Porcelain toilet w/foot pedal and sprayer

Water pump switch(es)

Medicine cabinet

Wall mirrors (35G, 36Z)

Assist bar (36Z)

## **Bedroom**

Queen bed w/innerspring mattress and storage below (33C, 36Z)

Powered queen bed w/Ideal Rest® Nouveau digital comfort control mattress w/remotes (35G)

Headboard

Bedspread, pillows, and shams

28" HDTV (33C, 35G)

**32" HDTV (36Z)** 

#### **OPTIONAL EQUIPMENT**

Powered king bed w/Ideal Rest Nouveau digital comfort control mattress w/remotes (35G)

King Ideal Rest Nouveau digital comfort control mattress w/remotes (33C, 36Z)

King bed w/innerspring mattress and storage below (33C, 36Z)

**Queen Ideal Rest Nouveau digital comfort control mattress w/remotes** (33C, 36Z)

### **Exterior**

Automatic entrance door steps

**Porch light** (33C, 35G)

Lighted storage compartments

Premium high-gloss fiberglass skin

KeyOne<sup>™</sup> lock system

Front mud flaps

Ladder

Powered patio awning w/LED lighting and metal wrap

Powered entrance awning w/LED lighting (36Z) Lower front protective mask

#### **OPTIONAL EQUIPMENT**

**Entertainment Center** 32" HDTV w/adjustable bracket, AM/FM stereo, CD player, remote, 2 speakers

## **Heating & Cooling System**

2 high-efficiency air conditioner heat pumps w/Energy Management System w/ChillGrille™

**35,000 BTU low-profile ducted furnace** (33C) **40,000 BTU low-profile ducted furnace** (35G, 36Z)

## **Electrical System**

AC/DC electrical distribution system

**45-amp. converter/charger** (33C, 35G)

50-amp. power cord

5,500-watt Cummins Onan® Marquis Gold™ gas generator

**Automatic generator start system (36Z)** 

Generator/shoreline automatic changeover switch

**2** deep-cycle, Group **31** Marine/RV batteries (33C, 35G)

4 deep-cycle, Group 31 Marine/RV batteries (36Z)

**Battery disconnect systems** (coach and chassis)

PowerLine® Energy Management System

Automatic dual-battery charge control

**Auxiliary start circuit** 

Exterior antenna jack and AC duplex receptacle

**1,000-watt inverter** (33C, 35G)

**2,000-watt inverter/charger** (36Z)

Cable TV input

Portable satellite dish hookup

## **Plumbing System**

**Service center** color-coded labels, pressurized city water hookup w/diverter valve, drainage valves, 10' sewer hose, QuickPort® service connection hatch, exterior wash station w/lighted pump switch

#### Permanent-mount LP tank w/gauge

On-demand water pump

TrueLevel<sup>™</sup> holding tank monitoring system

**Winterization Package** water heater bypass valve and siphon tube

Heated holding tank compartment

10-gallon 110-volt/LP water heater w/motoraid/ auto heater

Gravity water tank fill w/lockable door Holding tank flushing system (black tank only) LPG accessory connection (patio area)

## **Safety**

Child seat tether anchor in forward-facing dinette seat (36Z)

LP, smoke, and carbon monoxide detectors

10 BC fire extinguisher

**Ground fault interrupter** 

High-mount brake lamp

Fog lamps

## Warranty<sup>7</sup>

12-month/15,000-mile basic limited warranty<sup>8</sup> 36-month/36,000-mile limited warranty on structure<sup>8</sup>

## 10-year limited parts-and-labor warranty on roof skin<sup>8</sup>

#### FOOTNOTES

- The height of each model is measured to the top of the tallest standard feature and is based on the curb weight of a typically equipped unit. The actual height of your vehicle may vary by several inches depending on chassis or equipment variations. Please check with your dealer for further information.
- Floorplans feature a wide-body design over 96." In making your purchase decision, you should be aware that some states restrict access on some or all state roads to 96" in body width. Before making your purchase decision, you should confirm the road usage laws in the states of interest to you.
- The load capacity of your motorhome is designated by weight, not by volume, so you cannot necessarily use all available space when loading your motorhome.
- Capacities are based on measurements prior to tank installation. Slight capacity variations can result due to installation applications.
- Capacities shown are tank manufacturer's listed water capacity (W.C.). Actual filled LP capacity is 80% of listing due to overfilling prevention device on tank.
- Actual towing capacity is dependent on your particular loading and towing circumstances which includes the GVWR, GAWR, and GCWR as well as adequate trailer brakes. Please refer to the Operator's Manual of your vehicle for further towing information.
- 7. See separate chassis warranty.
- 8. See your dealer for complete warranty information

NA Not Available

Not all items available in combination. See dealer for details.

Winnebago's\* continuing program of product improvement makes specifications, equipment, model availability, and prices subject to change without notice. Published content reflects the most current product information at time of printing. Please consult your dealer for individual vehicle features and specifications.













# Let us host Adventure



WGOAdventures.com

Connect with Winnebago (Click one of the following)









Show your Winnebago love with high-quality gifts and wearables.










Apparel | Gifts | Parts | Gear WinnebagoOutdoor.com

Find your style







## Welcome to GoLife!

Visit our lifestyle blog for motorhome news, personal travelogues, and community stories. **WinnebagoLife.com** 



# PREFERRED CARE PROGRAM

We back our motorhomes with best-in-class support both before and after the sale:

- 12-month/15,000-mile basic limited warranty
- 36-month/36,000-mile limited warranty on structure
- 10-year limited parts-and-labor warranty on fiberglass roof
- Complimentary 24-hour roadside assistance program





- TripSaver® Fast Track
   Parts guarantees that in-stock warranty parts ship directly to your dealer within 24 hours
- National dealer service network

For more information, visit us WGOService.com





From RV to personal insurance, Winnebago RV Insurance can provide all the coverage and services you need to feel at home on the road.

For more information: (800) 642-4892



## Join the Club, Join the Fun

Here's the perfect way to begin your life on the road as the owner of a new Winnebago – by joining the exclusive WIT Club. Start your adventure with other fun-loving WIT Club members from across the country and get the most out of your new Winnebago motorhome.



#### Members enjoy:

- Caravans and rallies
- Newsletters
- Local and state group activities
- RV travel benefits

See more at WITClub.com



## **Grand National Rally**

Each year, thousands of Winnebago owners descend upon Forest City, Iowa. Rally-goers enjoy an unforgettable week reconnecting with friends, taking tours, participating in activities, and more. Join the adventure next July!

## WINNEBAGO

## **CONTACT US**

#### **GENERAL INQUIRIES**

Corporate Switchboard (641) 585-3535

#### CURRENT PRODUCT OWNER AND SERVICE-RELATED INQUIRIES

(800) 537-1885 or@winnebagoind.com

#### **NEW VEHICLE SALES INQUIRIES**

sales@winnebagoind.com

#### **FAX**

(641) 585-6966

#### **POSTAL ADDRESS**

Winnebago, Inc. P.O. Box 152 Forest City, IA 50436

#### STREET ADDRESS

Winnebago, Inc. 605 West Crystal Lake Road Forest City, IA 50436

©2015 Winnebago Seat belts are your most important hookup. Always buckle up.