

JAY SERIES







CAMPING TRAILERS

5 LIFETIME WARRANTIES (JAY SERIES AND JAY SERIES SPORT ONLY)



LIFTER SYSTEM

Featuring extra-wide lifter posts and flexible push-rods, our easy-to-use lifter system carries a lifetime warranty.



ROOF

A one-piece, fiberglass roof features a unique dome design for better water runoff and superior leak prevention.



BED PLATFORM

Our two-piece, extruded aluminum bed frame features half-inch decking and heavy-duty supports—holding up to 1,050 pounds.



FRAME

Powder-coated to prevent corrosion, Jayco's custom-built, integrated A-frame is built for the long haul—and designed to prevent buckling and torque during towing.



FLOOR

Our one-piece, wooden floor deck with water-resistant Poly Flex[™] material is the strongest in the industry. Glue and screws double bond the floor to the frame for extra-mile durability.



Jay Series™ Hardwall: Page 4



Jay Series™ Sport: Page 6



Jay Series™: Page 8















JAY SERIES HARDWALL

GET DOWN TO FUN—WITH A 30-SECOND SETUP:

- 1. Pitch the spring-loaded roof until it locks into place.
- 2. Step inside, shut the door and flip up the top half; secure with the latch.
- 3. Push and latch the sidewalls.














JAY SERIES SPORT

TAKE TENT CAMPING UP A NOTCH

Classic camping nostalgia meets comfort and convenience with the 2016 Jay Series Sport. With 1,050-pound-rated bunks and convertible dinettes, sleeping under the stars just got a little sweeter.

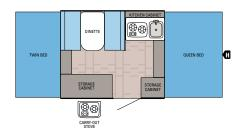






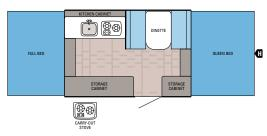
EXTERIOR WITH AWNING (OPTIONAL)

JAY SERIES SPORT FLOORPLANS



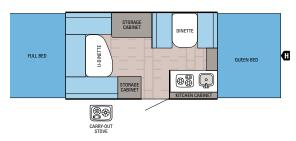
JAY SERIES SPORT | 8SD

Ext. Length: 11' 8" Travel Ht.: 56" Unloaded Wt. (lbs.): 1,265 Sleeps: 5-6



JAY SERIES SPORT | 10SD

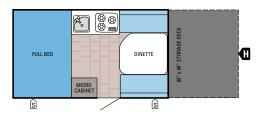
Ext. Length: **13' 6"** Travel Ht.: **57"** Unloaded Wt. (lbs.): **1,455** Sleeps: **5-6**



JAY SERIES SPORT | 12UD

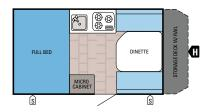
Ext. Length: **15' 6"** Travel Ht.: **57"** Unloaded Wt. (lbs.): **1,605** Sleeps: **7-8**

JAY SERIES HARDWALL FLOORPLANS



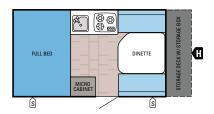
JAY SERIES HW 12HFD

Ext. Length: **22' 4"** Travel Ht.: **71"** Unloaded Wt. (lbs.): **2,400** Sleeps: **3-4**



JAY SERIES HW | 12HMD

Ext. Length: **18' 8"** Travel Ht.: **62"** Unloaded Wt. (lbs.): **1,920** Sleeps: **3-4**



JAY SERIES HW | 12HSB

Ext. Length: **18' 8"** Travel Ht.: **62"** Unloaded Wt. (lbs.): **2,000** Sleeps: **3-4**

JAY SERIES SPORT AND JAY SERIES HARDWALL SPECIFICATIONS

MODELS	DIMENSIONS			WEIGHT (LBS.)				TANKS (GALS.)			
FLOORPLAN	EXTERIOR LENGTH	CAMPSITE LENGTH	EXTERIOR WIDTH	TRAVEL HEIGHT	UNLOADED VEHICLE WEIGHT*	DRY HITCH WEIGHT	GROSS VEHICLE WEIGHT RATING	CARGO CARRYING CAPACITY	FRESH WATER CAPACITY (INCLUDES WATER HEATER)	GREY WASTE WATER CAPACITY	BLACK WASTE WATER CAPACITY
8SD	11' 8"	16' 2"	85"	56"	1,265	170	1,800	535	10	n/a	n/a
10SD	13' 6"	19' 5"	85"	57"	1,455	150	2,000	545	10	n/a	n/a
12UD	15' 6"	21' 6"	85"	57"	1,605	220	2,350	645	16	n/a	n/a
12HFD	22' 4"	22' 4"	85"	71"	2,400	360	4,150	1,750	23	n/a	5**
12HMD	18' 8"	18' 8"	85"	62"	1,920	225	3,250	1,330	23	n/a	n/a
12HSB	18' 8"	18' 8"	85"	62"	2,000	285	3,250	1,250	23	n/a	n/a

^{*} The weights of certain options and/or option packages are not included in the UVW listed in the specification charts.

^{**} With optional bath/shower





JAY SERIES

ENJOY THE GREAT INDOORS

Get back to nature without having to rough it. The 2016 Jay Series is built for fun and function—with a portable dinette table and stove, plus family-friendly floorplans that sleep up to eight people.













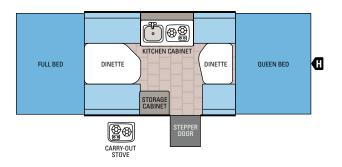






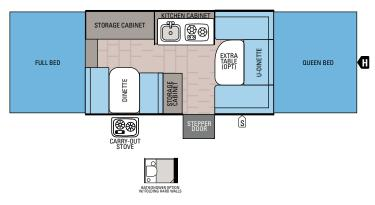






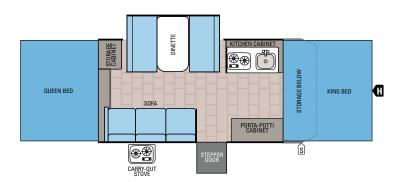
JAY SERIES | 1007UD

Ext. Length: 13' 6" Travel Ht.: 56" Unloaded Wt. (lbs.): 1,525 Sleeps: 6-7



JAY SERIES | 1207UD

Ext. Length: 15' 6" Travel Ht.: 58" Unloaded Wt. (lbs.): 1,870 Sleeps: 6-7



JAY SERIES CT | 1209SC

Ext. Length: 18' 6" Travel Ht.: 58" Unloaded Wt. (lbs.): 2,090 Sleeps: 6-8

JAY SERIES SPECIFICATIONS

MODELS	DIMENSIONS			WEIGHT (LBS.)				TANKS (GALS.)			
FLOORPLAN	EXTERIOR LENGTH	CAMPSITE LENGTH	EXTERIOR WIDTH	TRAVEL HEIGHT	UNLOADED VEHICLE WEIGHT*	DRY HITCH WEIGHT	GROSS VEHICLE WEIGHT RATING	CARGO CARRYING CAPACITY	FRESH WATER CAPACITY (INCLUDES WATER HEATER)	GREY WASTE WATER CAPACITY	BLACK WASTE WATER CAPACITY
1007UD	13' 6"	19' 5"	85"	56"	1,525	205	2,450	925	34.2	n/a	n/a
1207UD	15' 6"	22' 10"	85"	58"	1,870	245	2,900	1,030	34.2	n/a	n/a
1209SC	18' 6"	23' 1"	85"	58"	2,090	225	3,150	1,060	34.2	n/a	5**

COMPARE STANDARDS AND OPTIONS

		Seiles St	Seites Hir Jan Seites
	184	184	1842
Futuring Facilities			
Exterior Equipment			
Heavy-duty, corrosion-resistant frame construction	•	•	•
Integrated A-frame	•	•	•
One-piece, wooden floor deck, wrapped with Poly Flex underbelly material	•		•
Scratch-resistant, embossed aluminum exterior finish	•		•
Fiberglass roof		•	
Domed, seamless fiberglass roof and mildew-resistant			
aluminum ceiling			
14-inch x 14-inch roof vent	•		•
Powered roof vent		•	•
A/C prep	•		•
Easy-to-use lifter system with wide lifter posts integrated into tent	•		•
Power roof lift with easy-access switch on A-frame			•
DuraTek™ water-repellent sectionalized tent with 1,050-pound- rated beds	•		•
Removable, folding pole bed braces with storage bag	•		•
Diamond plate on front and rear walls			•
One-piece entrance door with self-storing screen door; accessible when	•		
roof is lowered	Ť		
Stepper door (n/a 1005XR, 1201XR)			•
13-inch D-range radial tires with polyethylene-lined wheel wells (Jay Series: 1207UD, 1209SC)			•
12-inch D-range radial tires with polyethylene-lined wheel wells	•		• (1007UD)
E-Z Lube® axles	•	•	•
Leaf-spring suspension system	•		•
TorFlex® independent torsion-axle suspension		•	
Spare tire with carrier and cover	•	•	•
12V electrical system with 35-amp, 110V converter	•	•	•
30-amp power cord	•	•	•
Prep wiring for battery	•	•	•
Bumper-welded steel construction	•	•	•
Stabilizer jacks with sand pads	• (2)	• (4)	• (4)
Leveling tongue jack	•	•	•
City water hookup	•	•	•
120V GFCI-protected exterior receptacle	•	•	•
20-pound propane gas bottle(s)	• (1)	• (2)	•(2)
Electric brakes	•	•	•
Screen room canopy		•	
Canopy awning	•		
Self-storing awning			•
Outside grill			•
Entrance step	•		
Hydraulic surge brakes			• (1007UD, 1207UD)
Aluminum rims		•	•
Outside shower	• (12UD)		•
Baja Package: 15-inch, off-road mud tires; 5-inch ground clearance; double entry steps (standard on 12HFD)		•	
1,000-pound-rated utility deck with ramps/deck railing and		•	

Interior Equipment Residential cabinetry doors and drawers Ball-bearing drawer guides, 75-pound capacity ♣		794	784	794
Ball-bearing drawer guides, 75-pound capacity Acrylic sink and faucet Swing-level kitchen galley 17-gallon fresh water tank with 12V demand pump 6-gallon gas water heater 28-gallon fresh water tank with 12V demand pump Water heater bypass system Appliances pre-plumbed for propane 3-burner stainless steel stovetop Stainless steel, carry-out stove with wind deflectors Microwave oven 2-cubic-foot, 3-way gas/electric refrigerator (110V/12V/propane) 10,000-BTU Cool Cat heat pump 16,000-BTU furnace with auto ignition Booth dinette with carry-out table 4-inch, reversible dinette cushions SoftShade™ window shades and valances Tinted vinyl windows with fine-mesh screening Porta-potti (12HMD, 12HSB, 12HFD)	Interior Equipment			
Acrylic sink and faucet Swing-level kitchen galley 17-gallon fresh water tank with 12V demand pump 6-gallon gas water heater 28-gallon fresh water tank with 12V demand pump Water heater bypass system Appliances pre-plumbed for propane 3-burner stainless steel stovetop Stainless steel, carry-out stove with wind deflectors Microwave oven 2-cubic-foot, 3-way gas/electric refrigerator (110V/12V/propane) 10,000-BTU furnace with auto ignition 8-ooth dinette with carry-out table 4-inch, reversible dinette cushions SoftShade™ windows with fine-mesh screening Porta-potti (12HMD, 12HSB, 12HFD) • (12UD) • (10SD, 12UD)	Residential cabinetry doors and drawers	•	•	•
Swing-level kitchen galley 17-gallon fresh water tank with 12V demand pump 6-gallon gas water heater 28-gallon fresh water tank with 12V demand pump Water heater bypass system Appliances pre-plumbed for propane 3-burner stainless steel stovetop Stainless steel, carry-out stove with wind deflectors Microwave oven 2-cubic-foot, 3-way gas/electric refrigerator (110V/12V/propane) 10,000-BTU Cool Cat heat pump 16,000-BTU furnace with auto ignition ■ (10SD, 12 UD) 12 UD) ■ 4-inch, reversible dinette cushions SoftShade™ window shades and valances Tinted vinyl windows with fine-mesh screening Porta-potti (12HMD, 12HSB, 12HFD)	Ball-bearing drawer guides, 75-pound capacity	•	•	•
17-gallon fresh water tank with 12V demand pump 6-gallon gas water heater 28-gallon fresh water tank with 12V demand pump Water heater bypass system Appliances pre-plumbed for propane 3-burner stainless steel stovetop Stainless steel, carry-out stove with wind deflectors Microwave oven 2-cubic-foot, 3-way gas/electric refrigerator (110V/12V/propane) 10,000-BTU Cool Cat heat pump 16,000-BTU furnace with auto ignition Booth dinette with carry-out table 4-inch, reversible dinette cushions SoftShade ^{IM} window shades and valances Tinted vinyl windows with fine-mesh screening Porta-potti (12HMD, 12HSB, 12HFD)	Acrylic sink and faucet	•	•	•
6-gallon gas water heater 28-gallon fresh water tank with 12V demand pump Water heater bypass system Appliances pre-plumbed for propane 3-burner stainless steel stovetop Stainless steel, carry-out stove with wind deflectors Microwave oven 2-cubic-foot, 3-way gas/electric refrigerator (110V/12V/propane) 10,000-BTU Cool Cat heat pump 16,000-BTU furnace with auto ignition Booth dinette with carry-out table 4-inch, reversible dinette cushions SoftShade™ windows shades and valances Tinted vinyl windows with fine-mesh screening Porta-potti (12HMD, 12HSB, 12HFD)	Swing-level kitchen galley			•
28-gallon fresh water tank with 12V demand pump Water heater bypass system Appliances pre-plumbed for propane 3-burner stainless steel stovetop Stainless steel, carry-out stove with wind deflectors Microwave oven 2-cubic-foot, 3-way gas/electric refrigerator (110V/12V/propane) 10,000-BTU Cool Cat heat pump 16,000-BTU furnace with auto ignition Booth dinette with carry-out table 4-inch, reversible dinette cushions SoftShade™ windows shades and valances Tinted vinyl windows with fine-mesh screening Porta-potti (12HMD, 12HSB, 12HFD)	17-gallon fresh water tank with 12V demand pump		•	
Water heater bypass system Appliances pre-plumbed for propane 3-burner stainless steel stovetop Stainless steel, carry-out stove with wind deflectors Microwave oven 2-cubic-foot, 3-way gas/electric refrigerator (110V/12V/propane) 10,000-BTU Cool Cat heat pump 16,000-BTU furnace with auto ignition Booth dinette with carry-out table 4-inch, reversible dinette cushions SoftShade™ windows shades and valances Tinted vinyl windows with fine-mesh screening Porta-potti (12HMD, 12HSB, 12HFD)	6-gallon gas water heater	• (12UD)	•	•
Appliances pre-plumbed for propane 3-burner stainless steel stovetop Stainless steel, carry-out stove with wind deflectors Microwave oven 2-cubic-foot, 3-way gas/electric refrigerator (110V/12V/propane) 10,000-BTU Cool Cat heat pump 16,000-BTU furnace with auto ignition Booth dinette with carry-out table 4-inch, reversible dinette cushions SoftShade™ windows shades and valances Tinted vinyl windows with fine-mesh screening Porta-potti (12HMD, 12HSB, 12HFD)	28-gallon fresh water tank with 12V demand pump			•
3-burner stainless steel stovetop Stainless steel, carry-out stove with wind deflectors Microwave oven 2-cubic-foot, 3-way gas/electric refrigerator (110V/12V/propane) 10,000-BTU Cool Cat heat pump 16,000-BTU furnace with auto ignition Booth dinette with carry-out table 4-inch, reversible dinette cushions SoftShade™ windows shades and valances Tinted vinyl windows with fine-mesh screening Porta-potti (12HMD, 12HSB, 12HFD)	Water heater bypass system			•
Stainless steel, carry-out stove with wind deflectors Microwave oven 2-cubic-foot, 3-way gas/electric refrigerator (110V/12V/propane) 10,000-BTU Cool Cat heat pump 16,000-BTU furnace with auto ignition Booth dinette with carry-out table 4-inch, reversible dinette cushions SoftShade™ window shades and valances Tinted vinyl windows with fine-mesh screening Porta-potti (12HMD, 12HSB, 12HFD)	Appliances pre-plumbed for propane	•	•	•
Microwave oven 2-cubic-foot, 3-way gas/electric refrigerator (110V/12V/propane) 10,000-BTU Cool Cat heat pump 16,000-BTU furnace with auto ignition Booth dinette with carry-out table 4-inch, reversible dinette cushions SoftShade™ window shades and valances Tinted vinyl windows with fine-mesh screening Porta-potti (12HMD, 12HSB, 12HFD)	3-burner stainless steel stovetop		•	
2-cubic-foot, 3-way gas/electric refrigerator (110V/12V/propane) 10,000-BTU Cool Cat heat pump 16,000-BTU furnace with auto ignition Booth dinette with carry-out table 4-inch, reversible dinette cushions SoftShade ^{IM} window shades and valances Tinted vinyl windows with fine-mesh screening Porta-potti (12HMD, 12HSB, 12HFD)	Stainless steel, carry-out stove with wind deflectors	•		•
10,000-BTU Cool Cat heat pump 16,000-BTU furnace with auto ignition Booth dinette with carry-out table 4-inch, reversible dinette cushions SoftShade™ window shades and valances Tinted vinyl windows with fine-mesh screening Porta-potti (12HMD, 12HSB, 12HFD)	Microwave oven		•	
16,000-BTU furnace with auto ignition Booth dinette with carry-out table 4-inch, reversible dinette cushions SoftShade™ window shades and valances Tinted vinyl windows with fine-mesh screening Porta-potti (12HMD, 12HSB, 12HFD)	2-cubic-foot, 3-way gas/electric refrigerator (110V/12V/propane)	•	•	•
Booth dinette with carry-out table 4-inch, reversible dinette cushions SoftShade™ window shades and valances Tinted vinyl windows with fine-mesh screening Porta-potti (12HMD, 12HSB, 12HFD)	10,000-BTU Cool Cat heat pump		•	
4-inch, reversible dinette cushions SoftShade™ windows shades and valances Tinted vinyl windows with fine-mesh screening Porta-potti (12HMD, 12HSB, 12HFD)		•	•	•
SoftShade™ window shades and valances Tinted vinyl windows with fine-mesh screening Porta-potti (12HMD, 12HSB, 12HFD) •	Booth dinette with carry-out table			•
Tinted vinyl windows with fine-mesh screening Porta-potti (12HMD, 12HSB, 12HFD)	4-inch, reversible dinette cushions	•	•	•
Porta-potti (12HMD, 12HSB, 12HFD)	SoftShade™ window shades and valances			•
	Tinted vinyl windows with fine-mesh screening	•	•	•
Porta-potti storage cabinet (on select models)	Porta-potti (12HMD, 12HSB, 12HFD)		•	
	Porta-potti storage cabinet (on select models)			•
Wall-to-wall DiamondFlor® vinyl flooring	Wall-to-wall DiamondFlor® vinyl flooring	•	•	•
Auxiliary 12V jack and privacy curtains for bunk ends	Auxiliary 12V jack and privacy curtains for bunk ends	•	•	•
12V high-intensity lighting	12V high-intensity lighting		•	
Window drapes and 4-inch ceiling valances	Window drapes and 4-inch ceiling valances	•	•	
Window shades • •	Window shades		•	
Multimedia stereo with AM/FM/USB/SD	Multimedia stereo with AM/FM/USB/SD		•	
Stereo with inside/outside speakers •	Stereo with inside/outside speakers			•
Comforter	Comforter		•	
10-gallon fresh water system with 12V demand pump	10-gallon fresh water system with 12V demand pump	•		
Front storage box (Jay Series: 1209SC) • •			•	•
Bunk light with fan	Bunk light with fan			•
Heated bed mats (2)	Heated bed mats (2)	•		•
Deluxe screen room •	Deluxe screen room			•
Bath/shower with curtain (1209SC)	Bath/shower with curtain (1209SC)			•



Optional



Customer Value Package

Unloaded Vehicle Weight (UVW): Sometimes referred to as "Dry Weight," UVW means the typical weight of this trailer as built at the factory. The UVW, as used in product literature and other promotional materials, does not include cargo, fresh water, propane, options or dealer-installed accessories.

Gross Vehicle Weight Rating (GVWR): GVWR means the maximum permissible weight of the trailer, including the UVW plus passengers, personal items, all cargo, fluids, options, and dealer-installed accessories. The GVWR is equal to or greater than the sum of the UVW and the CCC.

Cargo Carrying Capacity (CCC): CCC means the maximum weight of all passengers, personal items, food, fresh water, propane, tools, other cargo and dealer-installed accessories that can be carried by the trailer. CCC is equal to or less than GVWR minus UVW. The addition of options will decrease the CCC.

Hitch Weight (HW): The hitch weight, as used in product literature and other promotional materials, does not include cargo, fresh water, propane gas, options or dealer-installed accessories. The addition of these types of items will either add to or subtract from the stated hitch weight.

It is important for your safety and enjoyment that your tow vehicle be adequately sized and equipped to tow and handle the GVWR of the RV you select. Review weights and rating of your tow vehicle and consult a competent advisor for questions or advice. Whether you are new to RVing or a veteran, get a feel for the performance of your tow vehicle before heading out on the roadways. When you tow an RV, you must drive differently than when you drive a single vehicle. Practice hooking up, driving, backing up and braking in a safe environment or seek out professional instruction. Jayoc affixes a weight label to each RV which lists weight information for that vehicle. See specifications chart above.

^{*} The weights of certain options and/or option packages are not included in the UVW listed in the specification charts.

^{**} With optional bath/shower





Generations of family fun.

Meet your Jayco Dealer

We work hard—so you can play hard. From finding the perfect Jayco for your family to providing flexible financing options and full-service support, we're here to help.





Travel with confidence, with our industry-leading, bumper-to-hitch limited warranty and a year's access to Coach-Net™—the country's largest RV emergency road service.

For a copy of our 2-year limited warranty with full terms and conditions, please contact your local Jayco dealer.

CCO advantage™

Jayco's long-term commitment to generations of family fun

After four years of increased efforts to eliminate waste, conserve energy and increase recycling, we've come a long way in building RVs that are not only better for your family—but also better for the planet. Learn more at Jayco.com/EcoAdvantage

Follow Jayco





