

CTIO

SATIS

Surveyor

8

R

RVDA'S

FIND YOUR ADVENTURE.

STRONG, DURABLE LAMINATED FIBERGLASS WITH ALL ALUMINUM CAGE CONSTRUCTION



Scan me to take a closer look!

Explore the

ADVANTAGE

BIG THINGS COME IN SMALL PACKAGES

As with every series designed by Surveyor, a premium is placed on superior craftsmanship and unmatched value. By combining lightweight floor plans and efficient design, Surveyor delivers superior camping comfort.

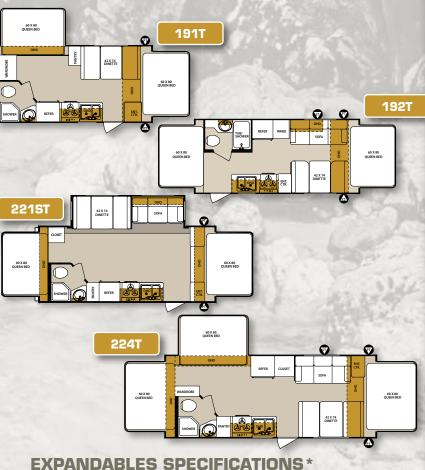




EXPANDABLE FLOORPLANS

ST=Storage PT=Pass Thru Storage OHD=Overhead Cabinet





	191T	192T	221ST	224T
UNLOADED VEHICLE WEIGHT	3396	3680	4574	4026
CARGO CARRYING CAPACITY	1440	1692	2888	1390
HITCH WEIGHT	436	372	462	416
OVERALL LENGTH	20' 4"	21' 11"	22' 7"	24' 7"
EXT. WIDTH	8' 0"	8' O"	8' 0"	8' 0"
EXT. HEIGHT W A/C	10' 5"	10' 5"	11' 0"	10' 5"
FRESH WATER (GAL)	46	46	46	46
GREY WATER (GAL)	40	40	40	40
BLACK WATER (GAL)	30	30	30	30
AWNING SIZE	11'	9'	15'	15'

FINALLY IT'S YOUR TURN

Luxury is well within your reach in our extraordinary Surveyor travel trailers. Beautiful residential style kitchen cabinetry, spacious pantries, dinettes with storage, plus the large entertainment centers make this a great choice for affordable elegance.







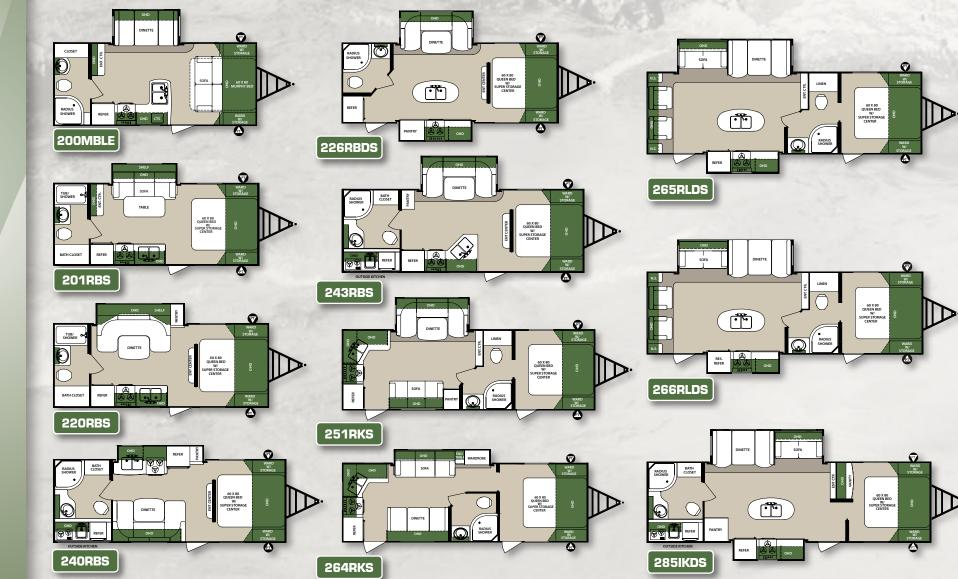
LET US FILL YOUR EMPTY NEST WITH GREAT FEATURES

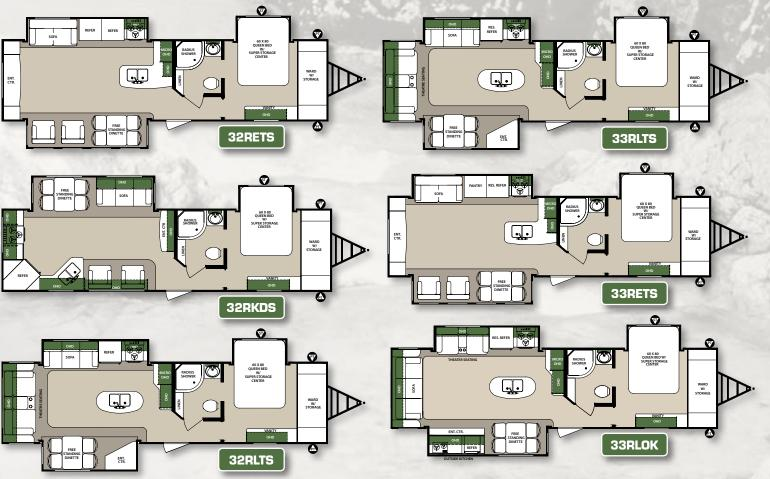


Surveyor boasts standard seamless kitchen countertops with under mount stainless steel sinks and recessed sink covers (N/A Expandables and LE Models), 22" ovens (where applicable) with recessed glass stove cover and residential style pull out faucet. Surveyor also offers several models with an 11 cu. ft. residential style refrigerator.

COUPLES COACH TRAVEL TRAILER FLOORPLANS

ST=Storage PT=Pass Thru Storage OHD=Overhead Cabinet





COUPLES COACH SPECIFICATIONS*

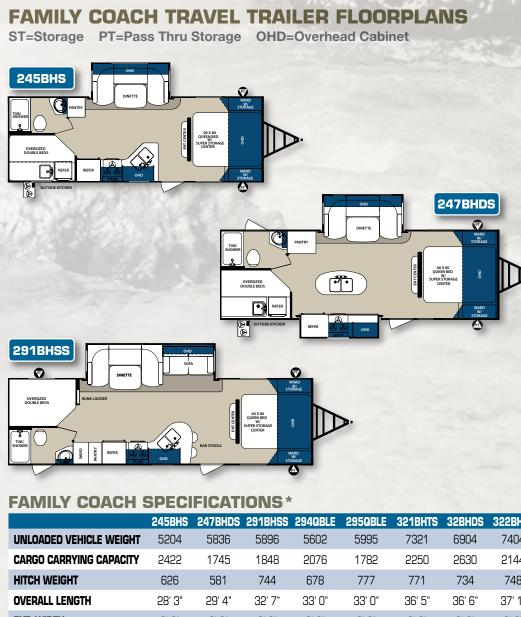
	200MBLE	201RBS	220RBS	226RBDS	240RBS	243RBS	251RKS	264RKS	265RLDS	266RLDS	285IKDS	32RETS	32RKDS	32RLTS	33RLTS	33RETS	33RLOK
UNLOADED VEHICLE WEIGHT	4601	4158	4367	5028	4801	5174	5721	4996	6036	6089	6392	7516	6774	7178	7186	7516	TBD
CARGO CARRYING CAPACITY	2879	1267	3119	2630	2821	2380	2047	2655	1726	1689	3121	2388	2875	2957	2888	2388	TBD
HITCH WEIGHT	480	425	486	658	622	554	768	651	762	778	713	1104	849	1335	1274	1104	TBD
OVERALL LENGTH	23' 8"	24' 5"	24' 11"	25' 10"	26' 9"	27' 8"	29' 6"	29' 4"	31' 3"	31' 3"	32' 7"	36' 5"	36' 5"	36' 5"	36' 5"	36' 5"	TBD
EXT. WIDTH	8' 0"	8' 0"	8' O"	8' 0"	8' 0"	8' 0"	8' 0"	8' 0"	8' O"	8' 0"	8' 0"	8' 0"	8' 0"	8' 0"	8' 0"	8' 0"	8' 0"
EXT. HEIGHT W A/C	11' 0"	10' 5"	10' 5"	11' 0"	10' 5"	11' 0"	11' 2"	10' 5"	11' 2"	11' 2"	11' 3"	11' 3"	11' 3"	11' 3"	11' 3"	11' 3"	TBD
FRESH WATER (GAL)	46	46	46	46	46	46	46	46	46	46	46	46	46	46	46	46	46
GREY WATER (GAL)	40	40	40	40	40	40	60	60	40	40	75	75	75	70	70	75	75
BLACK WATER (GAL)	30	30	30	30	30	30	30	30	30	30	35	35	35	35	35	35	35
AWNING SIZE	13'	13'	14'	17'	12'	11'	20'	20'	17'	17'	18'	20'	18'	21'	21'	20'	20'

FAMILY TIME IS TIME WELL SPENT

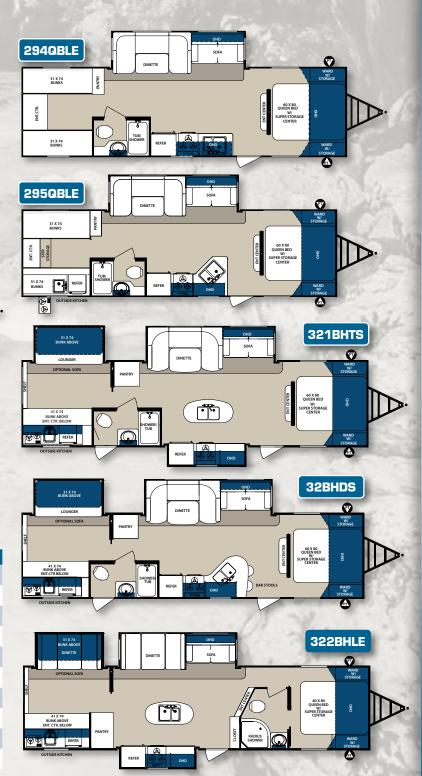
Surveyor's selection of family coaches is sure to cover your family camping needs. From smaller light weight models to the largest with a triple slide, Surveyor has something to fit your family.







	245BHS	247BHDS	291BHSS	294QBLE	295QBLE	321BHTS	32BHDS	322BHLE
UNLOADED VEHICLE WEIGHT	5204	5836	5896	5602	5995	7321	6904	7404
CARGO CARRYING CAPACITY	2422	1745	1848	2076	1782	2250	2630	2144
HITCH WEIGHT	626	581	744	678	777	771	734	748
OVERALL LENGTH	28' 3"	29' 4"	32' 7"	33' 0"	33' 0"	36' 5"	36' 6"	37' 1"
ext. Width	8' O"	8' 0"	8' 0"	8' 0"	8' 0"	8' 0"	8' 0"	8' 0"
EXT. HEIGHT W A/C	11' 0"	11' 3"	11' 3"	11' 2"	11' 2"	11' 5"	11' 3"	11' 5"
FRESH WATER (GAL)	46	46	46	46	46	46	46	46
GREY WATER (GAL)	40	70	40	40	40	40	40	40
BLACK WATER (GAL)	30	30	30	30	30	30	30	30
AWNING SIZE	19'	20'	17'	17'	17'	18'	18'	21'



HIGH END FEATURES, VALUE PRICE

Our handcrafted furniture is built in the USA with the features and quality you expect. Just a few of the high end items you'll find in every Surveyor fifth wheel include seamless kitchen countertops with under mount stainless steel sinks, recessed sink covers, 8 cu. ft. refrigerators and 22" ovens with recessed glass covers. Even the fireplace comes standard.





FIFTH WHEEL FLOORPLANS

ST=Storage PT=Pass Thru Storage OHD=Overhead Cabinet











FIFTH WHEEL SPECIFICATIONS*

	275BHSS	293RLTS	294RLTS	299RLOK
UNLOADED VEHICLE WEIGHT	7664	8472	8499	9038
CARGO CARRYING CAPACITY	2279	3613	3546	2860
HITCH WEIGHT	1143	1685	1645	1498
OVERALL LENGTH	32' 0"	32' 9"	32' 9"	35' 2"
EXT. WIDTH	8' 0"	8' 0"	8' 0"	8' 0"
EXT. HEIGHT W A/C	12' 5"	12' 7"	12' 5"	12' 5"
FRESH WATER (GAL)	47	47	47	47
GREY WATER (GAL)	75	75	75	75
BLACK WATER (GAL)	35	35	35	35
AWNING SIZE	20'	20'	20'	20'

THE SURVEYOR ADVANTAGE





SUPERIOR CONSTRUCTION

SURVEYOR IS ONE OF THE STRONGEST LIGHT WEIGHT TRAILERS BECAUSE OF OUR ALUMINUM FRAMED OPENINGS AND LAMINATION PROCESS. HIGH QUALITY MATERIALS, 100% GLUE COVERAGE AND FULLY FRAMED ALUMINUM FLOOR, ROOF, WALLS, FRONT AND BACKS PROVIDE YOU A STRUCTURE FOR PEACE OF MIND. NOT FOUND IN MOST RV'S TODAY.



SIDEWALL 2-TONE GEL-COATED FIBERGLASS SIDE WALLS WITH PREMIUM GRAPHICS

ALUMINUM WHEELS AND NITROGEN

(OPTIONAL ON EXPANDABLES AND LE MODELS).

FILLED TIRES



FIFTH WHEEL GEL-COAT FIBERGLASS CAP



TRAVEL TRAILER GEL-COAT FIBERGLASS CAP



FRICTION HINGES ON ENTRANCE DOOR(S)



FRESH WATER

LIKE TO CARRY THIS MUCH FRESH WATER? YOU CAN NOW. SURVEYOR'S 46 GALLON FRESH WATER TANK ALLOWS YOU TO CAMP LONGER.



TRAVEL TRAILER FRONT BLACK DIAMOND PLATE PROTECTION



INTEGRATED LED AWNING LIGHT THE INTEGRATED LED AWNING LIGHT PROVIDES YOU WITH AN ABUNDANCE OF LIGHT FOR ADDED SAFETY AND SECURITY.



LARGE EXTERIOR STORAGE DOORS (FIFTH WHEL SHOWN) GIVES YOU EVEN MORE ROOM WITH OUR 40" X 30" STORAGE DOOR AND OUR "2" FRAME DESIGN, LARGEST STORAGE IN ITS CLASS.



MAGNETIC BAGGAGE DOOR CATCHES

CENTRALIZED UTILITY CENTER (STANDARD ON FIFTH WHEELS).



50 AMP SERVICE AND FIREPLACE (STANDARD ON FIFTH WHEELS, OPTION ON TRAVEL TRAILERS, N/A EXPANDABLES AND LE MODELS).



BIKE RACK (STANDARD ON FIFTH WHEELS, OPTION ON TRAVEL TRAILERS, N/A EXPANDABLES AND LE MODELS).



THE SURVEYOR ADVANTAGE



ENCLOSED AND HEATED UNDERBELLY (ALL MODELS ENCLOSED, HEATED ON TRAVEL TRAILERS 247BHDS AND UP AND ALL FIFTH WHEELS).



BATTERY DISCONNECT SWITCH (STANDARD ON ALL FIFTH WHEELS) THIS CONVENIENT SWITCH LETS YOU POWER DOWN ALL 12V.



BACK UP CAMERA PREP (STANDARD TRAVEL TRAILERS AND FIFTH WHEELS, N/A/ EXPANDABLES AND LE MODELS).



82.5" INTERIOR HEIGHT (TRAVEL TRAILERS) THE HIGHEST IN ITS CLASS. RADIUS ALUMINUM ROOF RAFTERS ON 16" CENTERS.



LED INTERIOR LIGHTS THROUGHOUT



STAINLESS STEEL APPLIANCES JUST ONE OF THE MANY UPGRADES YOU'LL FIND IN SURVEYOR.



22" RECESSED STOVE WITH GLASS COVER (MOST MODELS).



SEAMLESS KITCHEN COUNTERTOPS WITH UNDERMOUNT STAINLESS STEEL SINKS AND RECESSED COVER



SHAKER STYLE TWO TONE WOOD CABINETS WITH CONCEALED HINGES, LARGE HANDLE PULLS AND FULL EXTENSION DRAWER GUIDES



60" X 80" RESIDENTIAL SIZE QUEEN BED (OPTIONAL SERTA[™] PILLOW TOP MATTRESS WITH 3" "KOOL" COMFORT MEMORY FOAM).



RESIDENTIAL STYLE WOOD LIVING ROOM BLINDS



BEDROOM NIGHT SHADES



RESIDENTIAL CURTAIN RODS



(FIFTH WHEEL ONLY).







SEAGLASS



SLATE



Night Shades (More Privacy)

	EXPANDAE	TRAVEL TF	FIFTH WHE	
EXTERIOR Gel-Coated Fiberglass Exterior	x	х	х	
Premier Exterior Graphics	<u> </u>	X	X	
Spare Tire & Carrier	X	X	X	
Nitrogen Filled Tires	Х	Х	Х	
Double Entry Steps (Select Models)	X	X	N/A	
Triple Entry Steps (Select Models)	X	<u>X</u>	<u> </u>	
Fully Enclosed Underbelly	X	<u>X</u>	<u>X</u>	
Heated & Enclosed Underbelly (Model Specific) Extended Drip Rail & Down Spout	<u> </u>	X	<u> </u>	
Dual Battery Rack	<u> </u>	X	<u> </u>	
4" Square Bumper w/Sewer Hose Storage	X	X	X	
Combination Entrance/Screen Door				
& Dead Bolt Locks	Х	Х	Х	
Large Radius Corner Windows Extra Large Pass-Thru Storage (Model Specific)	<u> </u>	<u>X</u>	<u>X</u>	
Extra Large Pass-Thru Storage (Model Specific)	Х	X	Х	
Flush Mount Outside Storage Compartments w/Rubber D-Seal	×	v	×	
Butyl Tape Sealant on Seams	<u> </u>	<u>X</u> X	<u> </u>	
INTERIOR 82 1/2" Interior Height			N/A	
arge Panoramic Windows	X X	X	X	
Large Panoramic Windows Seamless Kitchen Countertops	N/A	X	X	
Under Mount Stainless Steel Double Bowl Sink	N/A	X	X	
Recessed Sink Cover	N/A	Х	Х	
High Rise Kitchen Faucet with Pullout Sprayer	N/A	Х	Х	
Knife Block Behind Stove	<u> </u>	<u>X</u>	<u>X</u>	
Designer Carefree® Flooring	X	Х	X	
Shaw [®] Stain and Soil Resistant Carpet (Where Applicable)	х	х	х	
In-floor Ducted Heating (Where Applicable)	<u> </u>	X	X	
Shaker Style Cabinets w/Concealed Hinges	X	X	X	
Solid Lumber Core Cabinet Fronts Assembled				
w/Screws	Х	Х	Х	
Screwed & Glued Cabinetry	Х	Х	Х	
Residential Wood Drawers w/Ball Bearing Glides	X	X	<u>X</u>	
Adjustable Shelves in Pantry (Where Applicable) LED Interior Lights	<u>X</u>	<u>X</u>	<u>X</u>	
Ceiling Light switch at Entrance Door	X X	X	X X	
Wall Mounted Control Panel	<u> </u>	X	X	
Vented Side Windows in Slide Outs	X	X	X	
Residential Wood Blinds (Living Room)	N/A	Х	Х	
BATH Fiberglass Tub/Shower	v	х	х	
Adjustable Shower Head/Faucet	<u> </u>	X	X	
Lavatory Sink and Faucet	X	X	X	
Wood Medicine Cabinet with Mirror	Х	Х	Х	
Thetford Commode with Foot Flush	Х	Х	Х	
Skylight over Tub/Shower	X	<u>X</u>	<u>X</u>	
Systems Monitor Panel	X	<u>X</u>	<u>X</u>	
12V Power Exhaust Fan BEDROOM	<u> </u>	X	X	
Surveyor Royal Suite	LE ONLY	<u>X</u>	X	
60" x 80" Residential Size Queen Bed	X	<u>X</u>	X	
80# Gas Struts		<u>X</u>	<u>X</u>	_
4 Overhead Cabinet Doors 4 Drawers	LE ONLY	X	X X	_
2 Cubby Storage Areas	LE ONLY	<u>x</u>	<u> </u>	
Solid Bedroom Privacy Doors	LE ONLY	X	X	
Night Oberden (Many Drivers)		V	V	_

LE ONLY X

X

RAILERS

EELS

TRAVEL TRAILERS FIFTH WHEELS **APPLIANCES/EQUIPMENT** 13.5K Air Conditioning (Ducted All Models) 15K Air Conditioning (Ducted All Models) Х Х 0 0 (LE ONLY) 20,000 BTU Furnace (All Expandables, 200MBLE, 201RBS & 226RBDS) X 20,000 BTU Ducted Furnace N/A X

N/A

X

(220RBS, 240RBS, 243RBS & 245BHS)	Х	Х	N/A	
30,000 BTU Ducted Furnace (245BHDS & Above)	Х	Х	Х	
Digital Wall Thermostat	Х	Х	Х	
6 Gallon G/E DSI Hot Water Heater				
w/Quick Recovery	Х	Х	Х	
Stainless Steel Appliances	Х	Х	Х	
Dometic G/E Flush Mount Refrigerator	Х	Х	Х	
Residential House Type Refrigerator				
(Select Models)	N/A	Х	Х	
Three Burner Range Top	Х	Х	Х	
17" Gas Oven with Piezo Ignition				
(Where Applicable)	X	Х	N/A	
(Where Applicable) 22" Gas Oven with Piezo Ignition	<u>X</u>	<u> </u>	N/A	
	X N/A	x x	<u>N/A</u>	
22" Gas Oven with Piezo Ignition				
22" Gas Oven with Piezo Ignition (Where Applicable)	N/A	х	х	
22" Gas Oven with Piezo Ignition (Where Applicable) Power Range Hood w/Light	N/A X	X X	X X	
22" Gas Oven with Piezo Ignition (Where Applicable) Power Range Hood w/Light Microwave Oven	N/A X	X X	X X	
22" Gas Oven with Piezo Ignition (Where Applicable) Power Range Hood w/Light Microwave Oven Stereo CD/DVD with USB, Bluetooth	N/A X X	X X X	X X X	
22" Gas Oven with Piezo Ignition (Where Applicable) Power Range Hood w/Light Microwave Oven Stereo CD/DVD with USB, Bluetooth and Remote Control	N/A X X	X X X	X X X	
22" Gas Oven with Piezo Ignition (Where Applicable) Power Range Hood w/Light Microwave Oven Stereo CD/DVD with USB, Bluetooth and Remote Control 12V FM Stereo Sound Bar w/Bluetooth/	N/A X X	x x x x	X X X X	
22" Gas Oven with Piezo Ignition (Where Applicable) Power Range Hood w/Light Microwave Oven Stereo CD/DVD with USB, Bluetooth and Remote Control 12V FM Stereo Sound Bar w/Bluetooth/ Surround Sound and 4 Zone Speaker	N/A X X X N/A	x x x x x x	x x x x x	

CONSTRUCTION

Full Aluminum Cage Construction (All Openings)	Х	Х	Х	
3/8" Roof Decking (Fully Walk on Roof)	Х	Х	Х	
Barreled Roof with Aluminum Trusses				
16" on Center (82 1/2" of Headroom)(R14)	Х	Х	N/A	
1 1/2" Laminated Sidewalls (R7) (Select Models)	Х	Х	N/A	
2" Laminated Sidewalls (R9) (Select Models)	N/A	Х	Х	
2" Laminated Floor (R9)	Х	Х	Х	
Enclosed Underbelly	Х	Х	Х	
Heated and Enclosed Underbelly (Model Specific)	N/A	Х	X	
Central Air Conditioning	X	X	X	

FI FCTRICAL

Detachable 30AMP Power Cord	Х	Х	N/A
Detachable 50AMP Power Cord	N/A	0	Х
55AMP Converter w/Charger	Х	Х	Х
Cable and Satellite Ready	Х	Х	Х
Utility Center	N/A	N/A	Х
Patio Light w/Amber Lens	Х	Х	Х
Hitch Light	Х	Х	Х
LED Docking Lights	LE ONLY	Х	Х
LED Pass-Thru Storage Light	N/A	Х	Х
120V Exterior Recept Door Side	Х	Х	Х
Cable Connection Door Side	Х	Х	Х
Exterior TV Bracket Door Side	N/A	Х	Х
LED Flush Mount Ultra Bright Interior Lights	Х	Х	Х

PI LIMBING

Color Coded "Pex" Water Lines	Х	Х	Х	
Water Heater Bypass Kit	Х	Х	Х	
Winterization Kit	Х	Х	Х	
Outside Shower	Х	Х	Х	
Black Tank Flush	Х	Х	Х	
City Water Fill	Х	Х	Х	
Gravity Water Fill	Х	Х	Х	
12V Demand Water Pump	Х	Х	Х	
Rotocast Fresh Water Tank(Underfloor)	Х	Х	Х	
Rotocast Grey/Black Tank (Underfloor)	Х	Х	Х	

RUNNING GEAR

Tough Powder Coated Frame	Х	Х	Х	
Nev-R-Adjust [®] Electric Brakes	Х	Х	Х	
Leaf Spring Suspension	Х	Х	Х	
Super Lube Hubs	Х	Х	Х	
Galvanized Steel Wheel Wells	Х	Х	Х	
2 5/16" Coupler	Х	Х	N/A	
Radial Trailer Tires	Х	Х	Х	
Nitrogen Filled Tires	Х	Х	Х	
205/75R14C Tires (Model Specific)	Х	Х	N/A	
225/75R15D Tires (Model Specific)	191T ONLY	Х	Х	
235/80R16E Tires (Model Specific)	N/A	N/A	Х	
Automatic Flip Foot Jack				
(Expandables and LE Models)	Х	N/A	N/A	
3.0 Ground Control 4 Point Leveling System				
(Fifth Wheels)	N/A	N/A	CFP	

SAFETY AND SECURITY

Fire Extinguisher	Х	Х	Х	
Smoke Detector	Х	Х	Х	
LP Leak Detector	Х	Х	Х	
Carbon Monoxide Detector	Х	Х	Х	
Ground Fault Electrical Circuits(s)	Х	Х	Х	
Dead Bolt Door Lock	Х	Х	Х	
Brake-Away Switch	Х	Х	Х	
Heavy Duty Safety Chains (Travel Trailers)	Х	Х	N/A	
Electric Brakes (All Wheels)	Х	Х	Х	
Tinted Safety Glass Windows	Х	Х	Х	
Hitch Light	Х	Х	Х	

EXPANDABLES BEDS

Attached Vinyl Weatherhsield Tent(s)	Х	N/A	N/A	
Automotive Rubber Gasket and Compression Locks	Х	N/A	N/A	
Radius Door w/Hinge	Х	N/A	N/A	
1000lb Capacity	Х	N/A	N/A	
Quilted Bed Cushion(s)	Х	N/A	N/A	

SURVEYOR OPTIONS

15K Air Conditioner IPO 13.5K (Select Models)	0	0	Х	
	(LE ONLY)			
13.5K Air Conditioner in Bedroom (Select Models)				
(Requires 50AMP Service)	N/A	0	0	
50AMP Service & Prep for 2nd A/C in Bedroom	N/A	0	0	
Electric Fireplace (Select Models)				
(Requires 50 AMP Service)	N/A	0	Х	
39" LED TV IPO 32"	N/A	0	Х	
Fantastic Fan	N/A	0	0	
Hide-A-Bed Sofa (Select Models)	N/A	0	Х	
Serta 60X80 Queen Pillow Top Mattress				
w/3" "Kool" Comfort Memory Foam	N/A	0	0	
Wood Planked Vinyl Flooring	0	0	0	
Electric Stabilizer Jacks (Select Models)	N/A	0	Х	
Equa-Flex Suspension	N/A	0	0	
Flip Down Bike/Utility Rack	N/A	0	Х	
Roof Ladder	N/A	0	0	
Arctic Package (Tank Pad Heaters)	N/A	0	0	
Small Slide Out Topper (Model Specific)	0	0	0	
Large Slide Out Topper (Model Specific)	0	0	0	
Stove & Sink Cover	0	CFP	CFP	
Heated Mattress	0	N/A	N/A	
Aluminum Wheels	0	CFP	CFP	
Power Tongue Jack	0	CFP	N/A	
Large Folding Assist Handle	0	Х	Х	

X = STANDARD EQUIPMENT O = OPTIONAL CFP = CAMPER FRIENDLY PACKAGE

SURVEYOR WARRANTY INFORMATION For Details on Surveyor's complete warranty program, see your Surveyor dealer. Surveyor offers the following additional limited warranties to the original purchasers. Consult written warranty for details.

PACKAGES

EXPANDABLES & LE

INTERIOR LUXURY PACKAGE

- 82 1/2" Barreled Ceiling
- Ducted Air Conditioning w/Adjustable Vents
 Jensen AM/FM/CD/DVD Stereo w/Remote
- Shaker Style Cabinet Doors w/Hidden Hinges
- Stainless Steel Appliances
 Dometic 2-Door Refrigerator w/Stainless Fronts
 Skylight Over Tub/Shower
- 60" X 80" Queen Beds
- LED Interior Lights
 Designer Carefree Linoleum
- High Rise Goose Neck Faucet
 Night Shades (Living Room & Bedroom)

TRAVEL TRAILERS

CAMPER FRIENDLY PACKAGE

- Front Fiberglass Cap
- Aluminum Wheels
- Power Tongue Jack
- Black Diamond Plate
- Magnetic Baggage Door Catches
- Friction Hinges on Entrance Door(s)
- Back Up Camera Prep
- Recessed Stove w/Glass Cover

INTERIOR LUXURY PACKAGE

- Se 1/2" Barreled Ceiling
 High Rise Goose neck Faucet w/Sprayer
 Jensen 32" LED TV (50" 33RLOK)
 Bluetooth Stereo W/Remote & Sony CD/DVD Player
 12V 4 Zone Premium Sound Bar w/Surround Sound
 Shaker Style Cabinet Doors w/Hidden Hinges
 Stainless Steel Appliances
 Vented Side Windows in Slide Out

- Vented Side Windows in Slide Out
- · 6 Gallon Gas/Electric DSI Hot Water Heater w/Quick Recovery
- Wood Blinds in Living Room
- 60" X 80" Residential Size Queen Bed
- Designer Carefree Linoleum

FIFTH WHEELS

CAMPER FRIENDLY PACKAGE

- 50AMP Service & Prep For 2nd A/C
 Ground Control 3.0 4 Point Leveling System
- 16" Tires & Wheels (N/A 275BHSS)
- Back Up Camera Prep
- Magnetic Baggage Door Catches
- Friction Hinges on Entrance Door
- Dyson Cordless Vacuum

INTERIOR LUXURY PACKAGE

- Electric Fireplace
- High Rise Goose Neck Faucet w/Sprayer
- Jensen 39" LED TV
- Jensen 50" LED TV (299RLOK Only)
 Bluetooth Stereo w/Remote & Sony CD/DVD Player
- 12V 4 Zone Premium Sound Bar w/Surround Sound
 Shaker Style Cabinet Doors w/Hidden Hinges
 Stainless Steel Appliances

- Vented Side Windows in Slide Out
- 6 Gallon Gas/Electric DSI Hot Water Heater w/Quick Recovery
- Wood Blinds in Living Room
- · 60" X 80" Residential Size Queen Bed
- Designer Carefree Linoleum

EXTERIOR LUXURY PACKAGE

- Electric Awning w/LED Light Bar
- Friction Hinges on Entrance Door
- Magnetic Baggage Door Catches
 Automatic Flip Foot on Tongue Jack
 Detachable Power Cord

- XTRM[™] Ply Roofing System
 Outside Stereo Speakers
- Outside Shower
- Black Front Diamond Plate
- Black Tank Flush
- Fully Enclosed Underbelly
- Large Holding Tanks 46 gal Fresh/40 gal Grey
- LED Interior Lighting
- Seamless Kitchen Countertops w/Under Mount Stainless Steel Sink
- Recessed Sink Cover
- Seamless Dinette Table
- EZ Glide Dinette Table
- EZ Glide Dinette Drawers
- XTRM[™] Plv Roofing System

EXTERIOR LUXURY PACKAGE

Large Holding Tanks 46 gal Fresh/40 gal Grey

· Electric Awning w/LED Light Bar

 Recessed Stove W/Glass Cover LED Interior Lighting

Seamless Kitchen Countertops

Electric Awning w/LED Light Bar
 Exterior TV Bracket

12V Battery Disconnect Switch

 Fold Down Bike/Utility Rack XTRM[™] Ply Roofing System

15K Air Conditioner

 Outside Shower Black Tank Flush

 Detachable Power Cord · Cable & Satellite Ready

Outside Stereo Speakers

Built-in Utility Center

Slam Latch Baggage Doors

· Large Folding Assist Handle

with Under Mount Stainless Steel Sink • Recessed Sink Cover

EXTERIOR LUXURY PACKAGE

15

- 2 20lb LP Bottles & ABS Hard Cover
- Detachable Power Cord
- Large Folding Assist Handle Outside Shower

 Black Tank Flush Fully Enclosed Underbelly
Outside Stereo Speakers

· Cable Ready

Satellite Ready

Exterior TV Bracket



24/7 EMERGENCY ROADSIDE ASSISTANCE

For a worry-free ownership experience Coach-Net®

Forest River includes one RV Technical & RoadSide year of Coach-Net RV Technical & RoadSide Assistance with each RV purchase. Whether new to the RV lifestyle or an experienced RV enthusiast, Forest River owners have 24/7 access to technical, operational and emergency road service coverage throughout the US & Canada. Coach-Net's fast, dependable service is just a phone call away.



PRE-DELIVERY INSPECTION FACILITY

20,000 square feet of quality assurance. The bare essentials for a premium product. This state-of-the-art facility gives immediate daily feedback to production for quality assurance in every unit built.



www.forestriverfrog.com 🐬



Forest River, Inc. encourages our customers to purchase their Forest River products from a local dealership whenever possible for the following reasons: Forest River, Inc. dealers are independently owned and operated businesses so priority service and scheduling is at their discretion and is often provided to customers that purchased their unit at that dealership.

2) Purchasing locally allows customers to establish meaningful relationships with a dealer, enhancing the RV experience through assistance with product questions, user tips or RV regulations for your state or country, and much more!

3) Canadian customers must meet requirements to bring an RV purchased out of the country to their home. These requirements may involve additional inspections and certifications, taxes and fees. Your local Canadian Dealer is a professional at meeting these requirements.

4) Scheduling timely warranty repairs and adjustments through a local dealership provides far greater flexibility and convenience to you, the customer!

It is the goal of Forest River, Inc. that all of our RV owners fully enjoy the RV experience and that customer satisfaction meets or exceeds their expectations!

GVWR (Gross Vehicle Weight Rating) - is the maximum permissible weight of the unit when fully loaded. It includes all weights, inclusive of all fluids, cargo, optional equipment and accessories. For safety and product performance do NOT exceed the GVWR.

GAWR (Gross Axle Weight Rating) - is the maximum permissible weight, including cargo, fluids, optional equipment and accessories that can be safely supported by a combination of all axles.

UVW (Unloaded Vehicle Weight)* - is the typical weight of the unit as manufactured at the factory. It includes all weight at the unit's axle(s) and tongue or pin and LP Gas. The UVW does not include cargo, fresh potable water, additional optional equipment or dealer installed accessories.

*Estimated Average based on standard build optional equipment.

CCC (Cargo Carrying Capacity)** - is the amount of weight available for fresh potable water, cargo, additional optional equipment and accessories. CCC is equal to GVWR minus UVW. Available CCC should accommodate fresh potable water (8.3 lbs per gallon). Before filling the fresh water tank, empty the black and gray tanks toprovide for more cargo capacity.

** Estimated average based on standard build optional equipment.

Each Forest River RV is weighed at the manufacturing facility prior to shipping. A label identifying the unloaded vehicle weight of the actual unit and the cargo carrying capacity is applied to every Forest River RV prior to leaving our facilities. The load capacity of your unit is designated by weight, not by volume, so you cannot necessarily use all available space when loading your unit.

Learn More Scan this barcode using a QR Reader on your smart phone to learn more about Forest River.



A Berkshire Hathaway company.

Surveyor Division Forest River, Inc. 2405 Century Dr. Goshen, IN 46528 (574) 642.3119

www.forestriverinc.com/surveyor www.forestriveraccessories.com Your Local Surveyor Dealer

All information contained in this brochure is believed to be accurate at the time of publication. However, during the model year, it may be necessary to make revisions and Forest River, Inc., reserves the right to make all such changes without notice, including prices, colors, materials, equipment and specifications as well as the addition of new models and the discontinuance of models shown in this brochure. Therefore, please consult with your Forest River dealer and confirm the existence of any materials, design or specifications that are material to your purchase decision. 12/15

©Copyright 2015 Forest River Inc - All Rights Reserved.