





Bold, Luxurious and Loaded for Adventure!

Choose your destination, load up your friends, the toys, all your gear and hit the road! Head turning Thunderbolt fifth wheels are the best toy haulers on the market today. Outstanding details include rich, Espresso cabinetry and wainscoting, elegant frosted glass doors, plus LG solid surface countertops, accented with dramatic blue LED lighting throughout. Versatile garage and outdoor patio configurations extend your living space.

Convenient pop-up charging station



415AMP

Everyone is at the center of the action with this popular open concept floorplan. The 7'6" high slide out features a quad recliner wall hugger sofa, black out roller shades, oversized windows and a decorative ceiling medallion with eye catching blue back lighting. Shown in Onyx decor.







415AMP This spacious king bed master suite offers tons of his and hers wardrobe space. Shown in Onyx decor.





True Multi-Purpose Living!

Thunderbolt Toyhaulers maximize versatility. They're designed to fit today's most popular side-by-side four wheelers, motorcycles, grills, kayaks, bicycles, pets and kids. This max clearance dinette flips up for a full 8' of space when loading your toys, plus there's an electric bed above. It's more than an exceptional garage (with nickel coat, gas and oil resistant industrial flooring) – it's a dining room, a game room/recreation area, or a private second bedroom with a dedicated bathroom. An optional roll-out carpet amps up the comfort.





Pack for a party and hit the optional VIP Patio deck equipped with two Zero Gravity chairs. The NEW stow away rail system, with easy to use attachment clips, packs away easily when it's time to head out. Shown with these additional options: electric awning, access steps and a three-season patio door that swings out over the ramp, to make loading and unloading a breeze.



Heavy-duty 5,000 lb. steel reinforced tie-down system secures cargo.

415AMP

Privacy rocks.
Thunderbolt
offers the added
convenience of
the optional cargo
bath upgrade, a
separate three-piece
second bathroom to
reduce tracking the
outdoors - indoors.







Outdoor enthusiasts, family vacations, sporting events or off-road adventures... the possibilities are endless. Even better, Thunderbolt's flexibility offers years of luxury living as your interests evolve and change.

355 AMP

This NEW model is a great choice for entertaining. **Sleeping or storage?** Kids look forward to sleeping and playing in this clever loft with a 40" mattress. It's prepped for TV, and the ladder stows out of the way in the garage.

Serve a tempting buffet style dinner or play a competitive game. The 50" LED TV and modern ceiling medallion accented with blue lights set the tone for good times. There's a 12 cu. ft. stainless steel, gas/electric refrigerator freezer, a residential microwave, three-burner stove with a front high output burner and a 22" oven, plus an amazing floor to ceiling pantry – all standard! Birch plank-style Beauflor flooring contrasts beautifully with the rich Espresso woods throughout the coach. Solid wood treaded steps add safety.

This plush walk-around queen bedroom suite has a full 80" bed with one of the most comfortable mattresses in the industry. His and hers mirrored wardrobes, night stands, reading lights and designer wall sconces add a residential touch. There's even a USB charger for your smart phone or tablet! Shown in Saddle decor.










Construction





XLR Thunderbolt puts the power at your fingertips

The Precision Plex Multiplex System controls lighting, dimmers, awnings, slides, tank levels, generator, energy management, and is ready for wireless iPhone or Android apps.

XLR Thunderbolt Standards And Options



1. Gel Coat Fiberglass Radius Cap

- 2. Molded Hitch Pin Cover
- Radiant Foil Insulation R38 @ 80°F
- 4. 7,000 lb EZ Lube Dexter Axles
- 5. 16" E-Rated Tires
- 6. NitroFill Radial Tires
- 7. 5/8" Plywood Floor Decking
- 8. Fully Enclosed/Heated Underbelly
- 9. Holding Tanks Secured by Frame Cradle
- 10. 3" Wood Floor Joists w/ Fiberglass Insulation
- 11. Slam Latch Compartment Doors
- 12. Ultra View Frameless Windows
- 13. High Gloss Fiberglass Exterior
- 14. Laminated & Insulated Slideout End Walls/Roof
- 15. Beavertail Storage Compartment
- 16. 1" Garage Floor Decking w/ Rubberized Flooring
- 17. 8 Ft. Easy Lift, 3,000 lb Ramp Door
- 18. One Piece Super Flex Roofing w/ 12 Year Materials Warranty
- 19. 15,000 BTU Air Conditioner
- 20. Rear Electric Stabilizer Jacks
- 21. Steel Anchor Plates for 5,000 lb Tie Downs
- 22. High Efficiency A/C Duct System
- 23. Vacuum Bonded Sidewall w/ Block Foam Insulation
- 24. 3/8" Roof Decking
- 25. Fiberglass Roof Insulation
- 26. Radius Metal Roof Transition
- 27. Attic Vents
- 28. 102" Widebody Construction
- 29. Full Walk On Roof
- 30. 2" Aluminum Framed Sidewalls
- 31. Hydraulic Wide Stance Front Landing Gear

Interior Standards

- Professionally Designed Interiors Onyx, Saddle, Walnut
- New Vinyl Flooring Birch Wood Grain
- Premium Shaker Passage Doors (Glass Inserts Where Applicable)
- Espresso Cabinetry w/ Hidden Hinges and Opaque Glass Inserts (Glass Inserts Where Applicable)
- Dark Expresso Wood Wainscoting in Garage
- **LG Solid Surface Countertops**
- Pop-Up Kitchen Counter Power Station
- Residential Kitchen Back Splash
- 12 Cubic Foot Gas/Electric Refrigerators
- Porcelain Foot Flush Toilet
- Large Residential Microwave
- Stainless Steel 60/40 Deep Bowl Kitchen Sink
- Crown Molding Throughout
- Black Out Roller Shades
- Living Room LCD HDTV
- Multi Zone Entertainment
- Zero Wall Recliner Theater Seating
- 15K BTU Air Conditioner w/ Own Digital Thermostats
- Bathroom Fantastic Fan
- LED Shower Light
- 12 Gallon Gas/Electric/DSI Water Heater
- Washer/Dryer Prep
- Retractable Hid-N-Screen Wall
- Heated Garage
- Insulated Garage Floor
- 42,000 BTU Furnace
- Dovetail Storage Box
- 5/8" Tongue and Groove Plywood Floor
- 100 Amp Converter

Exterior Standards

- 102" Wide Body Construction
- 21K GVWR Hitch Pin (Select Models)
- Steel Powder Coated I-Beam Chassis
- Front Hydraulic Landing Gear
- Electric Awning w/ LED Strip
- Vacuum-Bonded Aluminum Framed Construction

- Gel Coated Sidewalls
- Gel Coat Radius Front Cap w/ LED Lights
- Exterior LED Brake Lights and Marker Lights
- Reverse Activated Rear LED Flood Lights
- NitroFill[™] Radial Tires
- **■** Convenience Center for Utilities
- 50 AMP Service
- Attic Ventilation System
- **■** Exclusive Fiberglass Hitch Pin Cover
- 5,000 lb. Flush Mount Steel Reinforced Tie Downs
- Front Hydraulic Landing Gear
- 8' Ramp Door Rated 3,000 Lbs.
- Generator Ready w/ Fuel Tank 18 Gal.
- Ultra View Frameless Windows
- Electric Awning w/ LED Lights
- Slam Latch Baggage Doors
- Bolted to Frame Fuel Tanks
- Collapsible Exterior Ladder
- Large Assist Handles on all Entry Doors
- Hydraulic Flush-Floor Main Slide
 Black Laminated Slide-Out End Walls
- Hot/Cold Outside Shower
- Heated and Enclosed Underbelly
- Enclosed Termination Valves
- Black Tank Flush
- 30# LP Tanks

Mandatory Options

■ 2016 Accelerator Package:

LED Lighted Countertops In Galley and Main Bath, Alumi-Tread Entry Steps, 6-Point Hydraulic Auto Level System, SONY Super Sound Package (SONY Double Din Touch Screen Stereo w/ DVD & Bluetooth, SONY 10" Super Powered Subwoofer, Rockford Fosgate Amp, SONY (8) Speaker Upgrade for Interior and Exterior

■ 2016 Lightning Package:

Front Cap LED Strip Lighting, 7,000 lb. Dexter Axles, 7'6" Main Slide Height, Wide Stance Frame Upgrade, Spare Tire, Stainless Steel Appliances, Satellite Prep Interior Pass Thru Compartment, Dyson Cordless Vacuum, Premium Upgrade Mattress, Equa-Flex Suspension Enhancement, Friction Hinge Entry Doors, Solar Charger Input, Black Out Roller Shades in Living Area and Bedroom Area, Radiant Insulation Roof/Floor/Slide Out Floor/Front R38 @ 80°F

- 5.5 Onan CARB EVAP Gas Generator
- Mobile Fuel Station w/ Fuel Tank (30 gal.)
- Electric Bed w/ Max Clearance Pass-through Dinette

Optional Packages

- Extreme Weather Package:
 Ultra-view Frameless Dual Pane Windows,
 12V Heated Holding Tanks, and Ducted Heat
- Intensity Package:
 Black Painted Cap, Black Painted Hitch Cover,
 Grey Gel-Coated Sidewalls, Upgraded Graphics

Additional Options

- Multiplex Control System
- Garmin GPS Display and Back-up Camera
- Kevless Main Entry Door
- 32" Flat Screen TV (Bedroom, Garage)
- 110 Volt Residential Refrigerator w/ Inverter (N/A 380AMP, 395AMP, 425AMP)
- Convection Microwave
- 12 Volt/160 Watt Solar Kit (Up To 3 Panels)
- Second Air Conditioner in Bedroom or Garage
- Third Air Conditioner w/ Energy Management System
- Girard 3.0 On Demand Water Heater All Models
- Euro Style Chair Single
- Three Season Door IPO Hid-N-Screen
- Multi-function Wireless Remote
- Plush, Removable Cargo Carpet Kit
- Improved VIP Party Deck w/ Electric Awning and (2) Zero Gravity Chairs (Accommodates Detachable Steps)
- VIP Steps for Garage and Side Patios
- Cargo Shower Upgrade (415AMP deletes loft)
- Second Power Awning w/ LED Lights
- Custom Full Body Paint

Thunderbolt turns heads!





Optional Zero Gravity reclining chairs are included with the VIP patio deck



Tankless water heater control



Frameless tinted safety glass windows

Equa Flex Suspension

ride



Deep bowl sink with pull-out faucet and solid surface countertop



Black out roller shades



Subwoofer



Garage entertainment system



Optional keyless entry lets you customize your own passcode

A bold selection of eight graphics and dynamic paint packages set Thunderbolt apart!





Standard Graphics



Full Body Paint - Black Pearl



Intensity Package - Black Painted Cap, Grey Gel Coated Sidewalls, Upgraded Graphics



Full Body Paint - Acid Green



110V Residential refrigerator



Standard convenience center keeps all your utilities in one place.



"Maintenance Free"



LED lit Tread Lite aluminum steps



Optional energy management system with three ACs efficiently manages usage



Glass cabinet doors



Hidden hinges



Beavertail storage bin



Touch screen stereo





Full Body Paint - Victory Red



Full Body Paint - Neon Yellow



Full Body Paint - Cobalt Blue



Full Body Paint - HD Orange

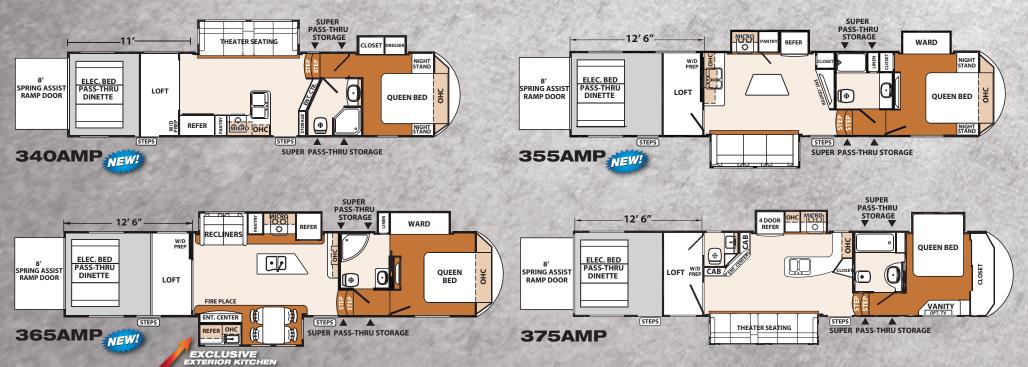


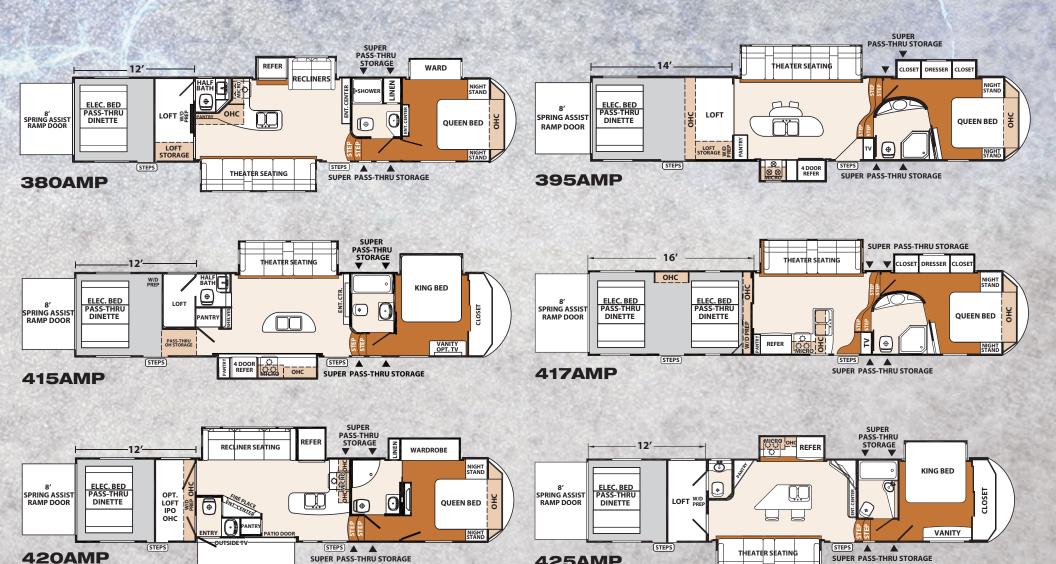
Collapsible ladder stores flat and is ready when you need it.



Fifth Wheel Floorplans

Thunderbolt offers ten carefully planned fifth wheel floorplans that create, plush, well-appointed livings spaces that flow from room-to-room with contemporary appeal!





SUPER PASS-THRU STORAGE

PATIO DECK



Model	340AMP	355AMP	365AMP	375AMP	380AMP	395AMP	415AMP	417AMP	420AMP	425AMP
Hitch Weight	2640	3498	3202	3595	2881	2932	2331	3266	2537	3045
UVW	11618	14777	15253	15238	15302	15113	13660	14188	14657	15377
Cargo Capacity	3938	6164	5747	5703	5639	5828	5236	6753	6284	5564
Exterior Length	38' 0"	43' 0"	44' 1"	42' 4"	42' 3"	42' 2"	42' 1"	43' 2"	43' 3"	41' 8"
Exterior Height	13' 4"	13' 4"	13' 4"	13' 4"	13' 4"	13' 4"	13' 4"	13' 4"	13' 4"	13' 4"
Exterior Width	102"	102"	102"	102"	102"	102"	102"	102"	102"	102"
Fresh Water	92	150	158	150	150	150	150	154	158	150
Grey Water	64	83	116	97	104	108	100	97	144	100
Black Water	32	50	50	97	104	54	108	97	97	82

SUPER PASS-THRU STORAGE

425AMP



Whether you're off for an extended adventure or you're a weekend warrior, XLR Thunderbolt Fifth Wheels have the comfort, convenience and the right floorplan configurations to hold all your gear in major style. Designed to transport today's most popular side-by-side 4-wheelers, motorcycles, grills, kayaks, bicycles, pets, kids – even adults being kids! Bring along the family, or your buddies and have a blast with Thunderbolt! The possibilities are endless!

XLR by Forest River

2421 Century Drive ■ Goshen, IN 46528 E-mail: XLRinfo@forestriverinc.com Phone: 574-642-0438 ■ Fax: 574-343-5909 www.forestriverinc.com/XLR www.forestriveraccessories.com



#XLRtoyhaulers

YOUR THUNDERBOLT DEALER

GVWR (Gross Vehicle Weight Rating) - is the maximum permissible weight of the unit when fully loaded. It includes all weights, inclusive of all fluids, cargo, optional equipment and accessories. For safety and product performance do NOT exceed the GWWR.

GAWR (Gross Axle Weight Rating) - is the maximum permissible weight, including cargo, fluids, optional equipment and accessories that can be safely supported by a combination of all axles.

UVW (Unloaded Vehicle Weight)* - is the typical weight of the unit as manufactured at the factory. It includes all weight at the units axle(s) and tongue or pin and LP Gas. The UVW does not include cargo, fresh potable water, additional optional equipment or dealer installed accessories.

CCC (Cargo Carrying Capacity)** - is the amount lof weight available for fresh potable water, cargo, additional optional equipment and accessories. CCC is equal to GVWR minus UVW. Available CCC should accommodate fresh potable water (8.3 lbs. per gallon). Before filling the fresh water tank, empty the black and gray tanks to provide for more cargo capacity.

- *Estimated Average based on standard build optional equipment
- **Estimated average based on standard build optional equipment.

Each Forest River RV is weighed at the manufacturing facility prior to shipping. A label identifying the unloaded vehicle weight of the actual unit and the cargo carrying capacity is applied to every Forest River RV prior to leaving our facilities.

The load capacity of your unit is designated by weight, not by volume, so you cannot necessarily use all available space when loading your unit.

All information contained in this brochure is believed to be accurate at the time of publication. However, during the model year, it may be necessary to make revisions and Forest River, Inc., reserves the right to make all such changes without notice, including prices, colors, materials, equipment and specifications as well as the addition of new models and the discontinuance of models shown in this brochure. Therefore, please consult with your Forest River dealer and confirm the existence of any materials, design or specifications that are material to your purchase decision.

©2016 XLR a Division of Forest River, Inc., a Berkshire Hathaway company. All Rights Reserved. 1/16



PRE-DELIVERY INSPECTION FACILITY

20,000 square feet of quality assurance. The bare essentials for a premium product. This state-of-the-art facility gives immediate daily feedback to production for quality assurance in every unit built.



Forest River, Inc. encourages our customers to purchase their Forest River products from a local dealership whenever possible for the

following reasons:

- Forest River, Inc. dealers are independently owned and operated businesses so priority service and scheduling is at their discretion and is often provided to customers that purchased their unit at that dealership.
- Purchasing locally allows customers to establish meaningful relationships with a dealer, enhancing the RV experience through assistance with product questions, user tips or RV regulations for your state or country, and much more!
- 3) Canadian customers must meet requirements to bring an RV purchased out of the country to their home. These requirements may involve additional inspections and certifications, taxes and fees. Your local Canadian Dealer is a professional at meeting these requirements.
- 4) Scheduling timely warranty repairs and adjustments through a local dealership provides far greater flexibility and convenience to you, the customer!

It is the goal of Forest River, Inc. that all of our RV owners fully enjoy the RV experience and that customer satisfaction meets or exceeds their expectations!





Learn More

Scan this barcode using a QR Reader on your smart phone to learn more about Forest River.



