





100%

## Salem Popular Features

#### MORE REASONS WHY PEOPLE CHOOSE SALEM

- 1. Extra Large Cabinet Doors with Glass Inserts
- 2. Full Extension Ball Bearing Drawer Guides Allow You to Access The Whole Drawer and Provides Years of Trouble-Free Service. (Per Floorplan)
- 3. Exterior Speakers Allow You to Enjoy Your Favorite Music While Relaxing Outside Your Coach.
- 4. 5/8" Tongue and Groove Plywood Floor Decking, Much Stronger, More Durable and Longer Lasting than the Competitor's OSB.
- 5. The Cruise Lite has Spacious Pass-Through Storage Allowing You to Pack Oversized or Bulky Items.
- 6. Colored LED Awning Light with Remote (Limited Time Option\*)
- 7. 6 Gal. Gas DSI Water Heater.
- 8. LED Interior Lights (Limited Time Option\*)
- See your dealer for more details about our Limited Time Options







#### Standard Features

- · Aerodynamic Front Profile
- · Taller Interior Heights
- · NEW: Beauflor® Linoleum Flooring
- · Brushed Nickel Cabinet Hardware
- · Extra Large Cabinets with Glass Inserts
- · Central Switch Center
- · High Definition Counter Tops
- · 13.5K A/C (non-ducted)
- · Diamond Plate Rock Guard
- · Digital TV Antenna w/ Booster
- · 2 Exterior Speakers

- 2-20# LP Bottles w/Hard Cover
- Microwave
- Water Heater By-Pass
- Kitchen Backsplash
- Single Door Refrigerator
- Ball Bearing Drawer Guides
- 6 Gal. Gas DSI Water Heater
- · Pass Thru Storage
- Manual Awning
- Designer Bedspread for Main Bed
- Cable/Satellite Hookups

#### **Popular Options**

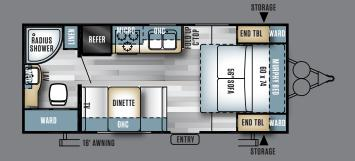
- Double Door Refer IPO Single Door
- Stabilizer Jacks
- Range with Oven IPO Cook Top
- Spare Tire & Carrier
- Ducted A/C
- Colored LED Awning Light with Remote (Limited Time Option)
- Wood Blinds (Limited Time Option)
- Recessed Stove with Glass Cover (Limited Time Option)

# Salem Cruise Lite

Floorplans, Weights & Measures

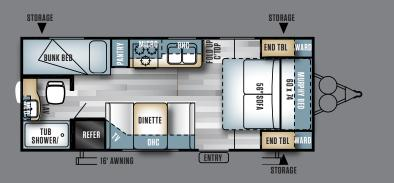
171RBXL

UNLOADED
VEHICLE WEIGHT:
3798



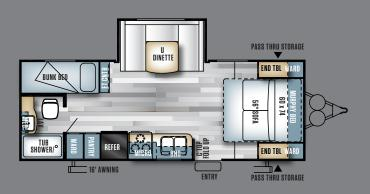
**201BHXL** 

UNLOADED
VEHICLE WEIGHT:
4195



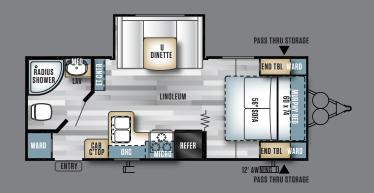
**230BHXL** 

UNLOADED VEHICLE WEIGHT: **4903** 



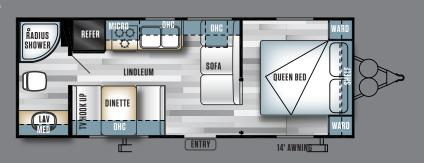
**232RBXL** 

UNLOADED VEHICLE WEIGHT: 4734



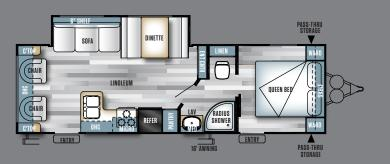
**241QBXL** 

UNLOADED VEHICLE WEIGHT: 4135



**254RLXL** 

UNLOADED
VEHICLE WEIGHT:
5597

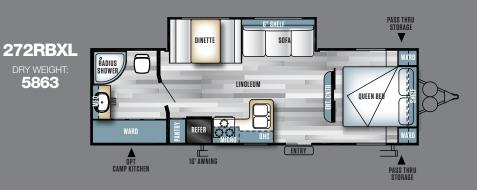


**261BHXL** 

UNLOADED VEHICLE WEIGHT: 4314





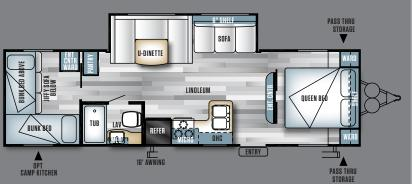


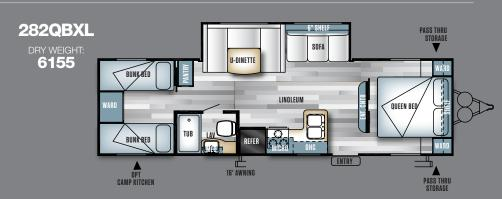
273QBXL

UNLOADED

VEHICLE WEIGHT:

5937





#### Weights & Measures

HITCH WEIGHT (LBS.)	171RBXL 521	201BHXL 528	230BHXL 694	232RBXL 620	241QBXL 499	254RLXL 668	261BHXL 434	263BHXL 682	272RBXL 617	273QBXL 680	282QBXL 636
UNLOADED VEHICLE WEIGHT (LBS.)	3798	4195	4903	4734	4135	5597	4314	5816	5863	5937	6155
CARGO CARRYING CAPACITY (LBS.)	3685	3295	2753	2848	3326	2033	3082	1828	1716	1724	1443
EXTERIOR LENGTH	22'5"	23'7"	25'10"	24'7"	26'11"	31'3"	29'1"	31'5"	31'0"	33'3"	32'11"
EXTERIOR HEIGHT	9'11"	9'11"	10'4"	10'4"	9'11"	10'4"	9'11'	10'4"	10'4"	10'4"	10'2"
FRESH WATER CAPACITY (GAL.)	40	40	40	40	40	40	40	40	40	40	40
BLACK WATER CAPACITY (GAL.)	30	32	40	32	30	43	30	32	43	34	34
GREY WATER CAPACITY (GAL.)	30	32	40	43	40	32	28	64	32	32	66
AWNING SIZE (FT.)	16'	16'	16'	12'	14'	16'	12'	16'	16'	16'	16'

#### Floorplan Key

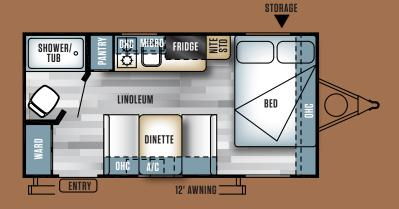
WARD Wardrobe MICRO Microwave
MICRO Microwave
mionowavo
LAV Bathroom Sink
MED Medicine Cabinet





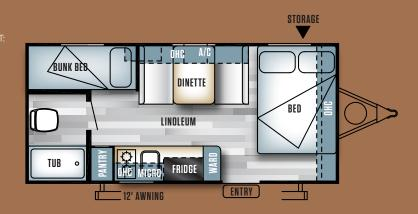
185BH

UNLOADED
VEHICLE WEIGHT:
2881



#### 195BH

UNLOADED VEHICLE WEIGHT: **3003** 



#### Floorplan Key

	185RB	195BH
HITCH WEIGHT (LBS.)	328	403
UNLOADED VEHICLE WEIGHT (LBS.)	2881	3003
CARGO CARRYING CAPACITY (LBS.)	928	881
EXTERIOR LENGTH	19'10"	21'5"
EXTERIOR HEIGHT	10'4"	10'4"
FRESH WATER CAPACITY (GAL.)	28	28
BLACK WATER CAPACITY (GAL.)	25	25
GREY WATER CAPACITY (GAL.)	25	25
AWNING SIZE (FT.)	14'	14'

OHC Overhead Cabinet
WARD Wardrobe
MICRO Microwave





#### Learn More

Scan this barcode using a QR Reader on your smart phone to learn more about Forest River.



Forest River, Inc. 55470 C.R. 1 Elkhart, IN 46515 | (574) 533-5934 www.forestriverinc.com/Salem | www.forestriveraccessories.com

YOUR SALEM DEALER

#### Specification Definitions

GVWR (Gross Vehicle Weight Rating) - is the maximum permissible weight of the unit when fully loaded. It includes all weights, inclusive of all fluids, cargo, optional equipment and accessories. For safety and product performance do NOT exceed the GVWR.

GAWR (Gross Axle Weight Rating) - is the maximum permissible weight, including cargo, fluids, optional equipment and accessories that can be safely supported by a combination of all axles.

UVW (Unloaded Vehicle Weight)\* - is the typical weight of the unit as manufactured at the factory. It includes all weight at the unit's axle(s) and tongue or pin and LP Gas. The UVW does not include cargo. fresh potable water, additional optional equipment or dealer installed accessories.

\*Estimated average based on standard build optional

#### eavipment.

CCC (Cargo Carrying Capacity)\*\*- is the amount of weight available for fresh potable water, cargo, additional optional equipment and accessories. CCC is equal to GVWR minus UVW. Available CCC should accommodate fresh potable water (8.3 lbs per gallon). Before filling the fresh water tank, empty the black and gray tanks to provide for more cargo capacity.

\*\* Estimated average based on standard build optional equipment

Each Forest River RV is weighed at the manufacturing facility prior to shipping. A label identifying the unloaded vehicle weight of the actual unit and the cargo carrying capacity is applied to every Forest River RV prior to leaving our facilities.

The load capacity of your unit is designated by weight, not by volume, so you cannot necessarily use all available space when loading your unit.

## The Salem Line-Up



**SALEM** 



#### **SALEM CRUISE LITE**



#### **SALEM VILLA I VILLA ESTATE**



**SALEM HEMISPHERE** 



#### 24/7 EMERGENCY ROADSIDE ASSISTANCE

For a worry-free ownership experience Forest River includes one

## Coach-Net<sup>®</sup>

RV Technical & Roadside Assistance

year of Coach-Net RV Technical & Roadside
Assistance with each RV purchase. Whether
new to the RV lifestyle or an experienced RV enthusiast,
Forest River owners have 24/7 access to technical,
operational and emergency road service
coverage throughout the US & Canada.
Coach-Net's fast, dependable
service is just a phone



call away.

Forest River, Inc. encourages our customers to purchase their Forest River products from a local dealership whenever possible for the following reasons:

- Forest River, Inc. dealers are independently owned and operated businesses so priority service and scheduling is at their discretion and is often provided to customers that purchased their unit at that dealership.
- Purchasing locally allows customers to establish meaningful relationships with a dealer, enhancing the RV experience through assistance with product questions, user tips or RV regulations for your state or country, and much more!
- 3) Canadian customers must meet requirements to bring an RV purchased out of the country to their home. These requirements may involve additional inspections and certifications, taxes and fees. Your local Canadian Dealer is a professional at meeting these requirements.
- 4) Scheduling timely warranty repairs and adjustments through a local dealership provides far greater flexibility and convenience to you, the customer!


It is the goal of Forest River, Inc. that all of our RV owners fully enjoy the RV experience and that customer satisfaction meets or exceeds their expectations!



#### PRE-DELIVERY INSPECTION FACILITY

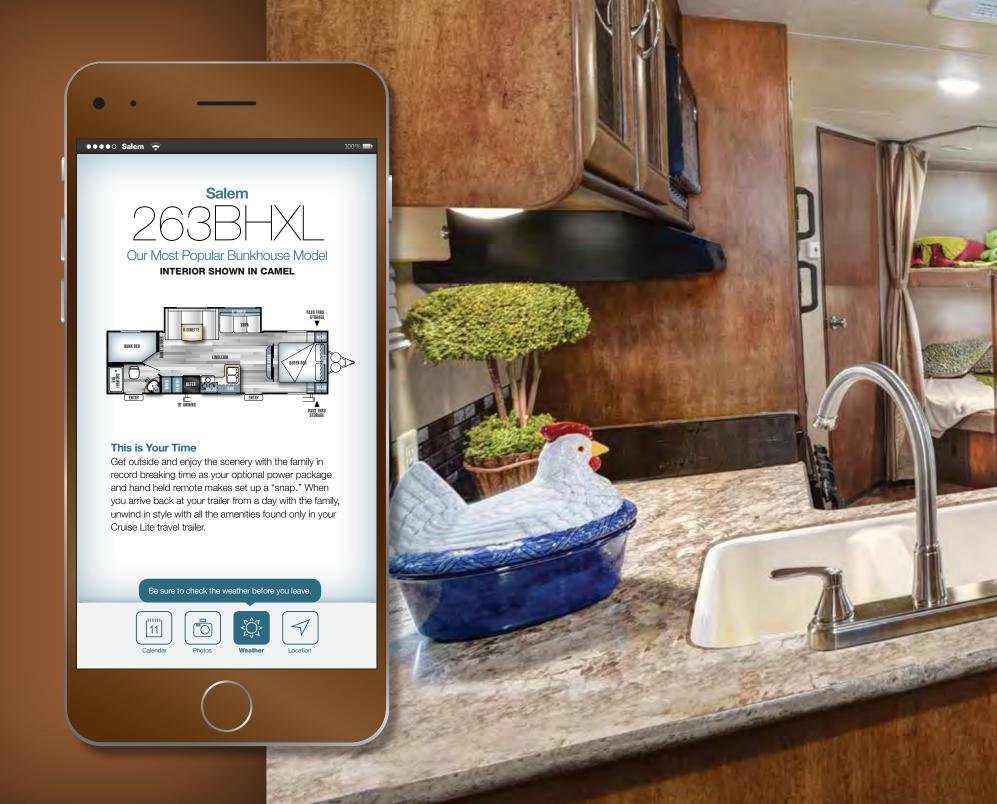
20,000 square feet of quality assurance. The bare essentials for a premium product. This state-of-the-art facility gives immediate daily feedback to production for quality assurance in every unit built.

All information contained in this brochure is believed to be accurate at the time of publication. However, during the model year, it may be necessary to make revisions and Forest River, Inc., reserves the right to make all such changes without notice, including prices, colors, materials, equipment and specifications as well as the addition of new models and the discontinuance of models shown in this brochure. Therefore, please consult with your Forest River dealer and confirm the existence of any materials, design or specifications that are material to your purchase decision. Litho. U.S.A. FOR 1249 P/W: 701512.11


























100%

# Salem Cruise Lite Popular Features

#### MORE REASONS WHY PEOPLE CHOOSE SALEM

- 1. Extra Large Cabinet Doors with Glass Inserts
- Full Extension Ball Bearing Drawer Guides Allow You to Access
   The Whole Drawer and Provides Years of Trouble-Free Service.
   (Per Floorplan)
- 3. Exterior Speakers Allow You to Enjoy Your Favorite Music While Relaxing Outside Your Coach.
- 4. One-piece 5/8"DynaSpan® flooring with a minimum 25 year warranty
- 5. The Cruise Lite has Spacious Pass-Through Storage Allowing You to Pack Oversized or Bulky Items.
- 6. LED Awning Light
- 7. 6 Gal. Gas DSI Water Heater.
- 8. LED Interior Lights
- \* See your dealer for more details about our Limited Time Options







#### **Standard Features**

- · Aerodynamic Front Profile
- · Taller Interior Heights
- · NEW: Beauflor® Linoleum Flooring
- · Brushed Nickel Cabinet Hardware
- · Extra Large Cabinets with Glass Inserts
- · Central Switch Center
- · 13.5K A/C (non-ducted)
- · Diamond Plate Rock Guard
- · Digital TV Antenna w/ Booster
- · 2 Exterior Speakers

- 2-20# LP Bottles w/Hard Cover
- · Microwave
- · Water Heater By-Pass
- · Kitchen Backsplash
- · Single Door Refrigerator
- onigio booi nonigoraro
- Ball Bearing Drawer Guides
- · 6 Gal. Gas DSI Water Heater
- · Pass Thru Storage
- · Designer Bedspread for Main Bed
- · Cable/Satellite Hookups

#### **Popular Options**

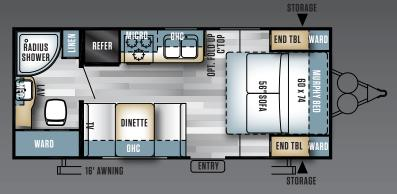
- Double Door Refer IPO Single Door
- · Stabilizer Jacks
- · Range with Oven IPO Cook Top
- · Spare Tire & Carrier
- Ducted A/C
- · LED Awning Light
- · Wood Blinds
- Recessed Stove with Glass Cover

# Salem Cruise Lite

Floorplans, Weights & Measures

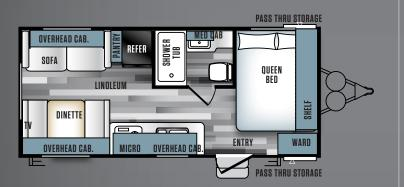
### 171RBXL

UNLOADED VEHICLE WEIGHT: 4092



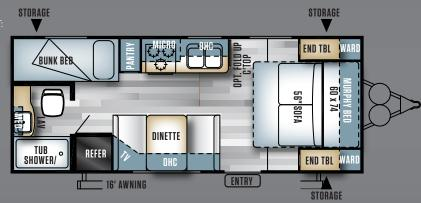
#### 191RDXL

UNLOADED VEHICLE WEIGHT: **4249** 



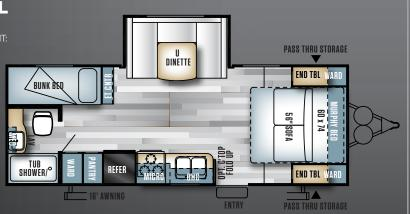
#### **201BHXL**

UNLOADED
VEHICLE WEIGHT:
4314



#### **230BHXL**

UNLOADED
VEHICLE WEIGHT:
4985



#### **231RKXL**

UNLOADED VEHICLE WEIGHT:

4928

SOFA

WARD

PASS THROUGH STORAGE

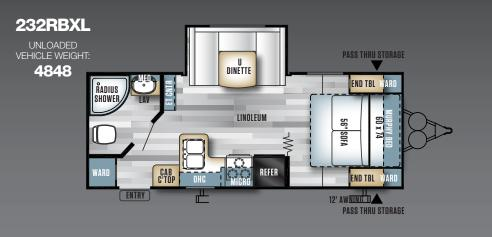
WARD

PASS THROUGH STORAGE

WARD

PASS THROUGH STORAGE

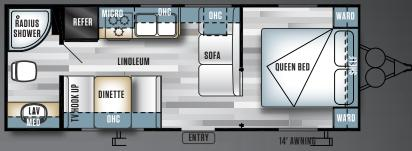
WARD

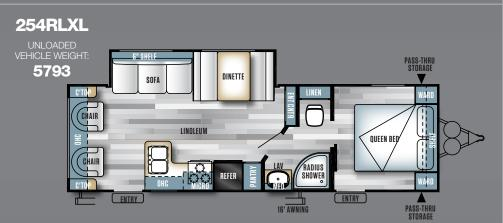


#### **241QBXL**

UNLOADED VEHICLE WEIGHT:

4701

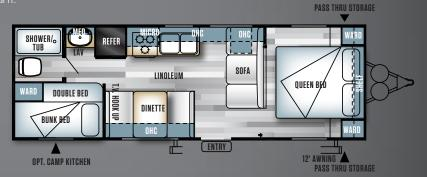




#### **261BHXL**

UNLOADED VEHICLE WEIGHT:

4448



#### Weights & Measures

	171RBXL	191RDXL	201BHXL	230BHXL	231RKXL	232RBXL	241QBXL	254RLXL	261BHXL
HITCH WEIGHT (LBS.)	521	465	544	655	535	648	499	630	500
UNLOADED VEHICLE WEIGHT (LBS.)	4092	4249	4314	4985	4928	4848	4701	5793	4448
CARGO CARRYING CAPACITY (LBS.)	3430	3216	3230	2670	2607	2800	2752	1837	3052
EXTERIOR LENGTH	23'	23'10"	24'2"	26'3"	28'6"	25'5"	26'10"	31'1"	28'11"
EXTERIOR HEIGHT	10'1"	10'3"	10'1"	10'3"	10'4"	10'3"	10'1"	10'3"	10'1"
FRESH WATER CAPACITY (GAL.)	42	29	42	42	29	42	29	61	29
BLACK WATER CAPACITY (GAL.)	32	42	32	32	42	32	32	42	42
GREY WATER CAPACITY (GAL.)	32	42	32	32	60	60	28	32	28
AWNING SIZE (FT.)	10'	15'	14'	16'	14'	14'	16'	16'	16'

#### Floorplan Key

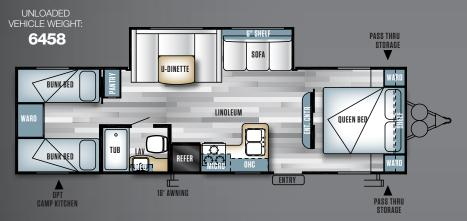
ОНС	Overhead Cabinet
WARD	Wardrobe
MICRO	Microwave
LAV	Bathroom Sink
MED	Medicine Cabinet

#### **263BHXL**



# 273QBXL UNLOADED VEHICLE WEIGHT: 6162 BUNK BED TUB LINOLEUM BUNK BED TUB LINOLEUM BEFER DASS THRU STURAGE WARD WARD WARD PASS THRU STURAGE WARD FEFER FEF

#### **282QBXL**



#### Weights & Measures


	263BHXL	273QBXL	282QBXL
HITCH WEIGHT (LBS.)	722	702	688
UNLOADED VEHICLE WEIGHT (LBS.)	6192	6162	6458
CARGO CARRYING CAPACITY (LBS.)	1530	1540	1230
EXTERIOR LENGTH	31'9"	33'7"	33'4"
EXTERIOR HEIGHT	10'3"	10'3"	10'3"
FRESH WATER CAPACITY (GAL.)	61	61	61
BLACK WATER CAPACITY (GAL.)	32	42	42
GREY WATER CAPACITY (GAL.)	74	32	32
AWNING SIZE (FT.)	16'	16'	16'

#### Floorplan Key

OHC	Overhead Cabinet
WARD	Wardrobe
MICRO	Microwave
LAV	Bathroom Sink
MED	Medicine Cabinet



100% 🔤



#### Your Search is Over.

•••• Salem 🤝

If you are looking for that ultra-lightweight, affordable, family coach, your search is over. Get rid of that idea of "tent camping" and step into your new Factory Select Edition today.

Special Note: These are built in limited supplies. They are only built a couple times a year, so don't miss your opportunity!



# Salem Cruise Lite Factory Selects

Floorplans, Weights & Measures

175BH

UNLOADED VEHICLE WEIGHT:

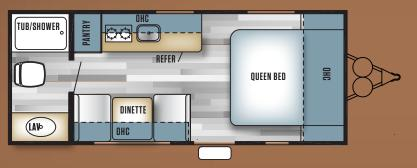
3144



#### 175FB

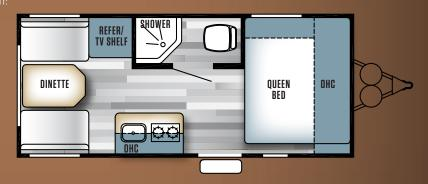
UNLOADED VEHICLE WEIGHT:


3144



#### 175RD

UNLOADED VEHICLE WEIGHT: **2787** 





# 175BH 175FB 175RD HITCH WEIGHT (LBS.) 415 438 387 V UNLOADED VEHICLE WEIGHT (LBS.) 3144 3144 2787 M

1100 21'5" 21'6" 20' 9']]" 9']]" 9"]]" FRESH WATER CAPACITY (GAL.) 28 28 BLACK WATER CAPACITY (GAL.) 25 25 28 **GREY WATER CAPACITY (GAL.)** 25 25 25 AWNING SIZE (FT.) 10' 10' 10'

#### Floorplan Key

ОНС	Overhead Cabinet
WARD	Wardrobe
MICRO	Microwave





#### earn More

Scan this barcode using a QR Reader on your smart phone to learn more about Forest River.



Forest River, Inc. 55470 C.R. 1 Elkhart, IN 46515 | (503) 831-1200 www.forestriverinc.com/Salem | www.forestriveraccessories.com

YOUR SALEM DEALER

#### Specification Definitions

GVWR (Gross Vehicle Weight Rating) - is the maximum permissible weight of the unit when fully loaded. It includes all weights, inclusive of all fluids, cargo, optional equipment and accessories. For safety and product performance do NOT exceed the GVWR.

GAWR (Gross Axle Weight Rating) - is the maximum permissible weight, including cargo, fluids, optional equipment and accessories that can be safely supported by a combination of all axles.

UVW (Unloaded Vehicle Weight)\* - is the typical weight of the unit as manufactured at the factory. It includes all weight at the unit's axle(s) and tongue or pin and LP Gas. The UVW does not include cargo, fresh potable water, additional optional equipment or dealer installed arressories.

\*Estimated average based on standard build optional equipment.

CCC (Cargo Carrying Capacity)\*\* - is the amount of weight available for fresh potable water, cargo, additional optional equipment and accessories. CCC is equal to GVWR minus UVW. Available CCC should accommodate fresh potable water (8.3 lbs per gallon). Before filling the fresh water tank, empty the black and gray tanks to provide for more cargo capacity.

\*\* Estimated average based on standard build optional

Each Forest River RV is weighed at the manufacturing facility prior to shipping. A label identifying the unloaded vehicle weight of the actual unit and the cargo carrying capacity is applied to every Forest River RV prior to leaving our facilities.

The load capacity of your unit is designated by weight, not by volume, so you cannot necessarily use all available space when loading vour unit

## The Salem Line-Up



**SALEM** 



SALEM CRUISE LITE



#### **SALEM VILLA I VILLA ESTATE**



#### **SALEM HEMISPHERE**



All information contained in this brochure is believed to be accurate at the time of publication. However, during the model year, it may be necessary to make revisions and Forest River, Inc., reserves the right to make all such changes without notice, including prices, colors, materials, equipment and specifications as well as the addition of new models and the discontinuance of models shown in this brochure. Therefore, please consult with your Forest River dealer and confirm the existence of any materials, design or specifications that are material to your purchase decision. Litho. U.S.A. FOR 1314 P/W: 2016.02.11

#### 24/7 EMERGENCY ROADSIDE ASSISTANCE

For a worry-free ownership experience Forest River includes one

service is just a phone

call away.

## Coach-Net<sup>®</sup>

RV Technical & Roadside Assistance

year of Coach-Net RV Technical & Roadside
Assistance with each RV purchase. Whether
new to the RV lifestyle or an experienced RV enthusiast,
Forest River owners have 24/7 access to technical,
operational and emergency road service
coverage throughout the US & Canada.
Coach-Net's fast, dependable



Forest River, Inc. encourages our customers to purchase their Forest River products from a local dealership whenever possible for the following reasons:

- Forest River, Inc. dealers are independently owned and operated businesses so priority service and scheduling is at their discretion and is often provided to customers that purchased their unit at that dealership.
- Purchasing locally allows customers to establish meaningful relationships with a dealer, enhancing the RV experience through assistance with product questions, user tips or RV regulations for your state or country, and much more!
- 3) Canadian customers must meet requirements to bring an RV purchased out of the country to their home. These requirements may involve additional inspections and certifications, taxes and fees. Your local Canadian Dealer is a professional at meeting these requirements.
- 4) Scheduling timely warranty repairs and adjustments through a local dealership provides far greater flexibility and convenience to you, the customer!

It is the goal of Forest River, Inc. that all of our RV owners fully enjoy the RV experience and that customer satisfaction meets or exceeds their expectations!



#### PRE-DELIVERY INSPECTION FACILITY

20,000 square feet of quality assurance. The bare essentials for a premium product. This state-of-the-art facility gives immediate daily feedback to production for quality assurance in every unit built.









CRUISE LITE

# INTERIOR FEATURES

# INTERIOR SHOWN IN LEATHER

- A. Recessed Glass Cooktop (Provides Extra Counter Space)
- B. Wood Plank Linoleum -Scratch, Tear, and Cold-Resistant Flooring.
- C. Shoe Nook (Some Models)
- **D.** "High Definition" Countertops
- E. Extra Large Cabinets with Base Shelf and Glass Inserts
- F. Radius Entry Door
- G. Ducted Heat. (Per Floorplan)
- H. Decorative Wood Blinds

#### STANDARD FEATURES

Microwave

Awning

6 Gal. Gas DSI Water Heater

Digital TV Antenna w/ Booster

E - Z Lube Axles w/Radial Tires

Aerodynamic Front Profile

Decorative Molding

78" Ceilings

Glass Kitchen Cabinet Inserts

56 Gal. Fresh Water Capacity

13.5 BTU Air Conditioner

2 Exterior Speakers

Two Tone Wood Grains

3 Burner Cook Top

Radio w/CD Player

2 - 20# LP Bottles w/ Cover

Water Heater By-Pass

Pass Thru Storage (per floor plan)

Full Extension Ball Bearing Drawer Guides

Radius Entry Door

Radial Glass Shower Door (231RK, 241QB,

254RL, and 272RB Only)

Outside Kitchen (272RB)

#### **POPULAR OPTIONS**

Recessed Glass Cooktop

Double Door Refer IPO Single Door

Ducted AC (Available on slide models only)

Range with Oven IPO Cook Top

Spare Tire & Carrier

Stabilizer Jacks (2 Rear)

Stabilizer Jacks TT (set of 4)

Outside Kitchen (OPT 282QB)

Sky Light Over Tub

Cable/Satellite TV Ready

Black Tank Flush

30# LPG Bottles

30# LPG Bottles

15K BTU Air Conditioner W/ Quick Cool

200W Solar Panel w/Regulator

Climate Package A (Foil Ins & 12V Heat Strips, R-38 Rated Roof and Floor)

Foot Flush Toilet (Required)

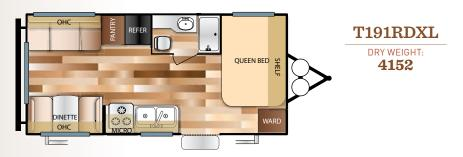
Outside Shower

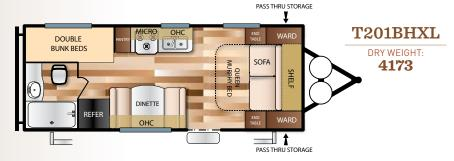
**Battery Disconnect** 

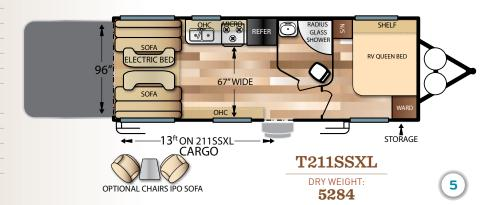
Decorative Wood Blinds

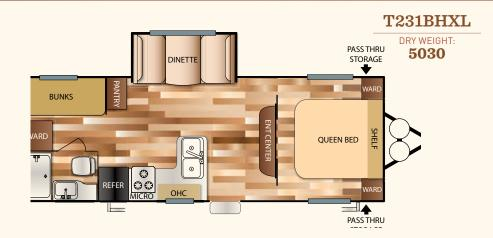
REST ASSURED, YOUR COACH IS BUILT WITH PRIDE AND INTEGRITY BY OUR DEDICATED TEAM OF CRAFTSMAN.



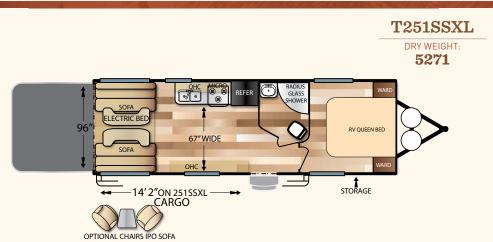


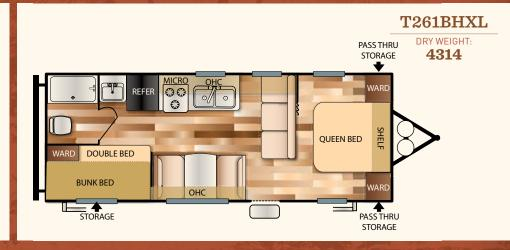










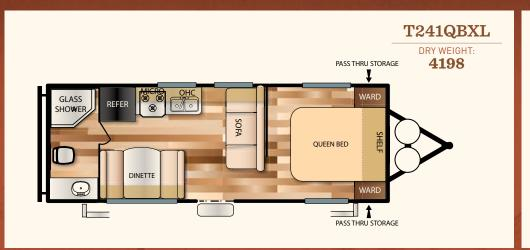


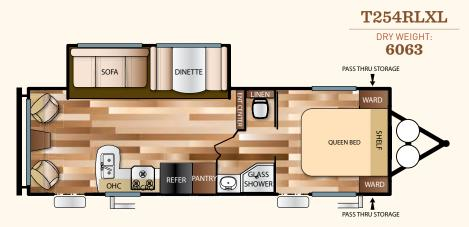
## Cruise Lite Travel Trailers

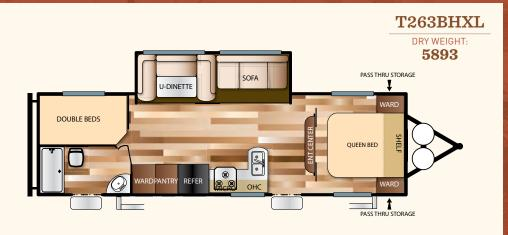
	190RBXL	191RDXL	201BHXL	211SSXL	231RKXL	231BHXL	241QBXL	251SSXL	254RLXL	261BHXL	263BHXL	272RBXL	273QBXL	282QBXL
HITCH WEIGHT	570 LBS	448 LBS	465 LBS	890 LBS	433 LBS	652 LBS	492 LBS	835 LBS	685 LBS	434 LBS	635 LBS	690 LBS	760 LBS	705 LBS
UVW	4558 LBS	4152 LBS	4173 LBS	5284 LBS	4473 LBS	5030 LBS	4198 LBS	5721 LBS	6063 LBS	4314 LBS	5893 LBS	5998 LBS	6118 LBS	6457 LBS
GVWR	7570 LBS	7448 LBS	7465 LBS	8890 LBS	7470 LBS	7652 LBS	7492 LBS	8835 LBS	7685 LBS	7434 LBS	7635 LBS	7690 LBS	7760 LBS	7705 LBS
CCC	3012 LBS	3296 LBS	3292 LBS	3606 LBS	2997 LBS	2622 LBS	3294 LBS	3114 LBS	1622 LBS	3120 LBS	1742 LBS	1692 LBS	1642 LBS	1248 LBS
EXT LENGTH	22' 8"	23' 9"	23' 8"	27' 5"	27' 11"	27' 6"	26' 4"	29' 5"	30' 11"	29" 1"	31' 8"	30' 10"	33' 1"	32' 10"
EXT HEIGHT	10' 6"	10' 6"	10' 6"	11' 10"	10' 3"	10' 5"	10' 3"	11' 10"	10' 9"	10" 3"	10' 9"	10' 9"	10' 9"	10' 9"
EXT WIDTH	96"	96"	96"	96"	96"	96"	96"	96"	96"	96"	96"	96"	96"	96"
FRESH WATER	56 GAL													
GRAY WATER	30 GAL	28 GAL	30 GAL	30 GAL	30 GAL	30 GAL	28 GAL	30 GAL	30 GAL	28 GAL	65 GAL	28 GAL	28 GAL	28 GAL
BLACK WATER	30 GAL	35 GAL	28 GAL	30 GAL										
AWNING SIZE	12 FT	16 FT	14 FT	18 FT	16 FT	16 FT	16 FT	18 FT	16 FT	14 FT	16 FT	16 FT	18 FT	16 FT

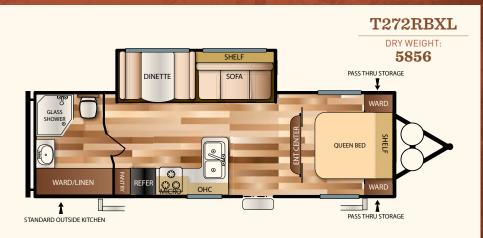
#### **FLOORPLAN KEY**

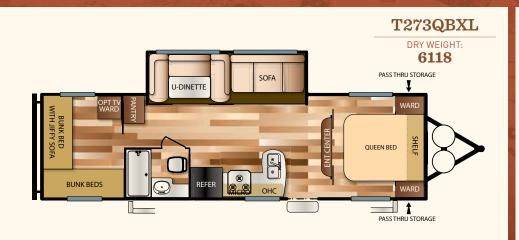
ОНС	OVERHEAD CABINET
WARD	WARDROBE
MICRO	MICROWAVE
REFER	REFRIGERATOR

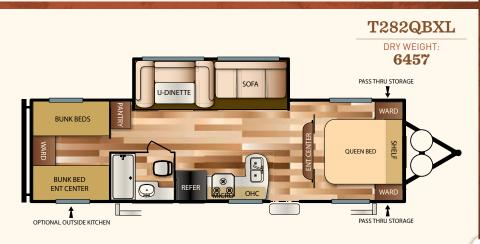






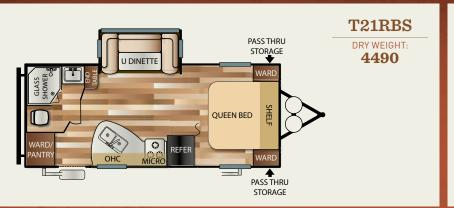




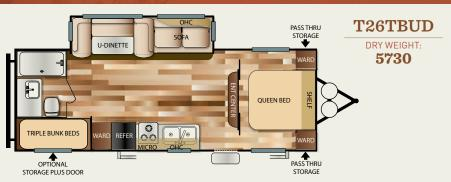






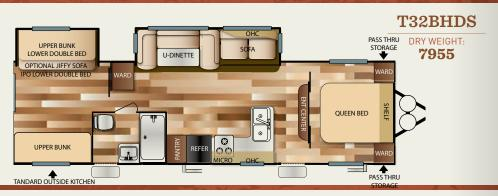














## Salem Standards & Options

#### STANDARD FEATURES

Glass Kitchen Cabinet Inserts

Aerodynamic Smooth Aluminum Front Profile

Colored Metal Scheme

Water Heater Bypass

Larger Kitchen Overhead Cabinets w/ Shelf

Larger Counter Tops (Per FP)

High Efficiency 13.5 BTU Ducted Air Conditioner W/ Quick Cool

6 Gal. Gas/Elec DSI Water Heater

U Shaped Dinette in Bunk Models

Radius Entertainment Center

High Rise Faucet

Upgraded Slide Fascia

High Definition Counter Tops

Oversized Pass Thru Baggage Door

Solid Privacy Doors to Master Bedroom

Silverware Drawer

Bed Spread

Self Edge Countertops

Self Adjusting Brakes

Wood Plank Lino Flooring

56 Gal. Fresh Water Capacity

E - Z Lube Axles

Full Extension Ball Bearing Drawer Guides

Central Switch Command Center

Radius Entry Door

Pot & Pan Drawer Under One Dinette Seat

(2) Outside Speakers

Vinyl Tub Surround (VBS)

Drawer Under Jiffy Sofa On Ball Bearing Glides

(per floorplan)

XL Grab Handle

Heated & Enclosed Fresh Water Tank

Neo Angle Shower w/ Glass Door (21RB, 27RK, & 27RL Only)

Outside Kitchen (32BHDS)

#### **POPULAR OPTIONS**

Stabilizer Jacks (set of 2 in rear)

Stabilizer Jacks (set of 4)

30# LP Bottles

Spare Tire & Carrier

Skylight Over Tub

Cable / Satellite TV Ready (Living Room)

Tub Surround

15K BTU Ducted Air Conditioner W/ Quick Cool Jiffy Sofa w/ Flip Down Armrest ipo Lower Bunk (32BHDS)

Storage Plus Door (26TBUD, 27TDSS)

Roof Ladder

Outside Shower

Foot Flush Toilet (Required)

Stainless Steel Appearance Appliances

**Battery Disconnect** 

Black Tank Flush

200W Solar Panel w/Regulator

Climate Package A (Foil Ins & 12V Heat Strips,

R-45 Rated Roof and Floor)

Power Awning w/Adjustable Legs & LED Awning Light Strip

Night Shades (Living Room)

6 Gal Quick Recovery Gas/Electric Water Heater

DVD, MP3, CD, FM Stereo

Decorative Curtain Rods(Living Room)

Power Tongue Jack

Power Stab Jacks

Push Button Remote (slide, jacks, awning, light)

Outside Kitchen (30QBSS)

Contact your Salem dealer for a complete list of options.

## Salem Specifications

			58					
7 1	1	T21RBS	T26TBUD	T27RKSS	T27RLSS	T27TDSS	T30QBSS	T32BHDS
HITCH WEIGHT		504 LBS.	815 LBS.	720 LBS.	650 LBS.	805 LBS.	817 LBS.	859 LBS.
UVW		4490 LBS.	5730 LBS.	6355 LBS.	6373 LBS.	6624 LBS.	7145 LBS.	7955 LBS.
GVWR		7504 LBS.	7815 LBS.	7720 LBS.	7650 LBS.	9980 LBS.	9999 LBS.	11019 LBS.
CCC	15	3014 LBS.	2085 LBS.	1365 LBS.	1277 LBS.	3356 LBS.	2854 LBS.	3064 LBS.
EXTERIOR LENGTH		24' 8"	28' 8"	33' 3"	32' 2"	29' 6"	33' 10"	35′ 8″
EXTERIOR HEIGHT	F-	10' 10"	11' 2"	11' 2"	10' 11"	11' 2"	11' 2"	11' 2"
EXTERIOR WIDTH		96"	96"	96"	96"	96"	96"	96"
FRESH WATER		56 GAL	56 GAL.	56 GAL.	56 GAL.	56 GAL.	56 GAL	56 GAL.
GRAY WATER		28 GAL	34 GAL.	69 GAL.	69 GAL.	75 GAL.	60 GAL	66 GAL.
BLACK WATER		30 GAL	32 GAL.	32 GAL.	35 GAL.	40 GAL.	30 GAL	32 GAL.
AWNING SIZE		14 FT	16 FT	18 FT				

#### FLOORPLAN KEY

OHC	OVERHEAD CABINET
WARD	WARDROBE
MICRO	MICROWAVE
REFER	REFRIGERATOR



#### **Specification Definitions**

GVWR (Gross Vehicle Weight Rating) - is the maximum permissible weight of the unit when fully loaded. It includes all weights, inclusive of all fluids, cargo, optional equipment and accessories. For safety and product performance do NOT exceed the GVWR.

GAWR (Gross Axle Weight Rating) - is the maximum permissible weight, including cargo, fluids. optional equipment and accessories that can be safely supported by a combination of all axles.

UVW (Unloaded Vehicle Weight)\* - is the typical weight of the unit as manufactured at the factory. It includes all weight at the unit's axle(s) and tongue or pin and LP Gas. The LVVW does not include cargo, fresh potable water, additional optional equipment or dealer installed accessories.

\*Estimated average based on standard build optional equipment.

CCC (Cargo Carrying Capacity)\*\* - is the amount of weight available for fresh potable water, cargo, additional optional equipment and accessories. CCC is equal to GVWR minus UVW. Available CCC should accommodate fresh potable water (8.3 lbs per gallon). Before filling the fresh water tank, empty the black and gray tanks to provide for more cargo capacity.

\*\* Estimated average based on standard build optional equipment

Each Forest River RV is weighed at the manufacturing facility prior to shipping. A label identifying the unloaded vehicle weight of the actual unit and the cargo carrying capacity is applied to every Forest River RV prior to leaving our facilities.

The load capacity of your unit is designated by weight, not by volume, so you cannot necessarily use all available space when loading your unit.



Forest River, Inc. encourages our customers to purchase their Forest River products from a local dealership whenever possible for the following reasons:

- Forest River, Inc. dealers are independently owned and operated businesses so priority service and scheduling is at their discretion and is often provided to customers that purchased their unit at that dealership.
- Purchasing locally allows customers to establish meaningful relationships with a dealer, enhancing the RV experience through assistance with product questions, user tips or RV regulations for your state or country, and much more!
- 3) Canadian customers must meet requirements to bring an RV purchased out of the country to their home. These requirements may involve additional inspections and certifications, taxes and fees. Your local Canadian Dealer is a professional at meeting these requirements.
- 4) Scheduling timely warranty repairs and adjustments through a local dealership provides far greater flexibility and convenience to you, the customer!

It is the goal of Forest River, Inc. that all of our RV owners fully enjoy the RV experience and that customer satisfaction meets or exceeds their expectations!



#### Learn More

Scan this barcode using a QR Reader on your smart phone to learn more about Forest River.



# The Salem Line-Up





SALEM CRUISE LITE

YOUR SALEM DEALER



Forest River, Inc. 255 S. Pepper Ave., Rialto, CA 92376 920 W. Mayberry Ave., Hemet, CA 92543 www.forestriverinc.com/Salem | www.forestriveraccessories.com All illustrations and specifications contained in this literature are based on the latest product information at time of publication. Forest River reserves the right to make changes in prices, colors, materials, equipment and specifications at anytime without notice and assumes no responsibility for any error in this literature. All trailers are shipped F.O.B. Goshen, Indiana.

CONSULT YOUR LICAL DEALER FOR WARRANTY INFORMATION. LITHOLUS A. FOR 1233 P. & W. 2015 07 07