MADE TO FIT YOUR ADVENTURES





T BY THOR MOTOR COACH

WHEN WE SAY MADE TO FIT, WE MEAN IT.

With so many unique models available, Thor Motor Coach motorhomes are priced to fit anyone's budget – from families buying their first motorhome, to full-timers looking for a roaming "dream home". No matter how you choose to spend your time or your money, there's a TMC motorhome that fits your needs. Welcome to the A.C.E., the motorhome that is *Made to Fit* your adventures.













BEAUTY INSIDE & OUT



BETTER HOMES AND GARDENS®

With the expectation that your RV looks more like a home, we are pleased to bring the top design trends and fashions from the nation's #1 lifestyle magazine into your home on wheels.

For 90 years, Better Homes and Gardens® has been America's trusted lifestyle brand, inspiring you to dream and create. Whether it's cooking, entertaining, gardening or home decorating, BHG is known as the down-to-earth guide for making everything "better." Our exclusive BHG RV Fabric Collection is the perfect fit of world class recognition and an accessible style point of view.





GOLD MINE



LEATHERETTE FURNITURE



MESA MINERAL



RESIDENTIAL VINYL FLOORING



SILVER LINING



COUNTERTOPS







SYDNEY MAPLE



HARMONY-CHAMPAGNE THOS



RHYTHM & BLUES-CHAMPAGNE THOS

A | TRITON° V10 ENGINE

The 6.8L V10 engine has a proven track record of durability and low-hassle maintenance. Extremely smooth running with a commanding 362-horsepower and 457 lb.-ft. of torque.

B | POWER 4-WHEEL DISC ANTI-LOCK BRAKES Maintains brake balance in heavy use and varying road conditions. Reduces wheel lock up and helps maintain superior steering control.

C | BILSTEIN SHOCKS

Long lasting, rugged shocks provide greater stability and better road handling.

D | TORQSHIFT™ 6-SPEED AUTOMATIC TRANSMISSION

Provides crisp, firm and quick shifting without sacrificing driver comfort.

E | LIMITED WARRANTY

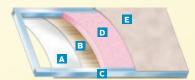
The Ford® Motorhome Chassis has a Bumper-to-Bumper Limited Warranty for 3 years or 36,000 miles and a Powertrain Limited Warranty for 5 years or 60,000 miles, whichever comes first.

Taking the extra time to ensure the best possible structure is exactly what you deserve, and this is why Thor Motor Coach insists on vacuum-bond laminating not only the sidewalls of the motorhome, but also the floor and roof. Vacuum-bonding is the optimum manufacturing process to ensure maximum strength.



ROOF

- A One-piece exterior TPO membrane
- **B** Lauan panels
- C Aluminum structure with bowed framing
- **D** Block foam insulation
- E Interior decor panel with reflective vinyl covering



SIDEWALLS

- A High-gloss fiberglass
- **B** Lauan panels
- C Aluminum structure with framing at all openings
- **D** Block foam insulation
- E Interior panel with designer wall covering

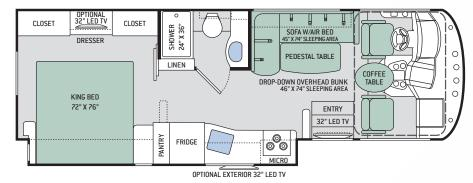


FLOOR

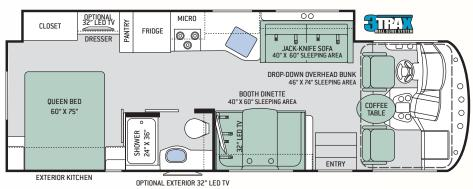
- A Residential vinyl flooring
- B OSB structure wood base
- C Structural steel framing
- **D** Block foam insulation
- E Lauan with woven plastic exterior finish

FLOOR PLANS

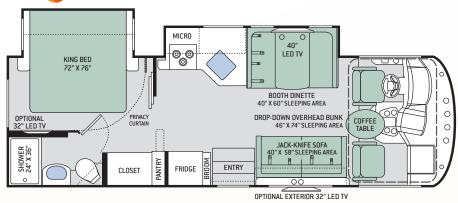
27.1

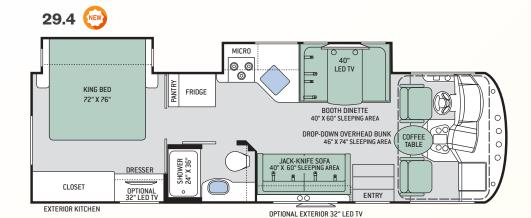


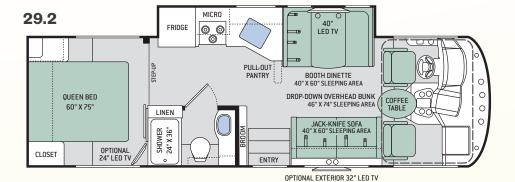
29.3





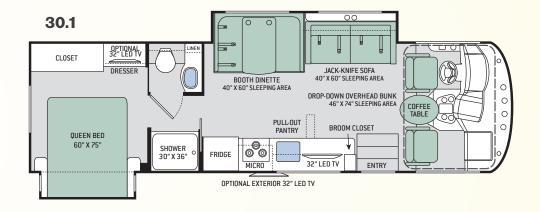




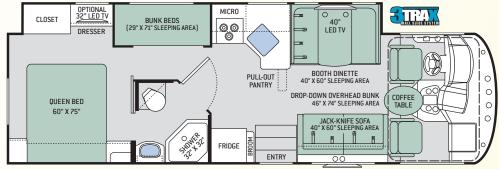




3TRAX™ is our in-wall slideout system, housing all the moving and mechanical parts within the sidewall of the motorhome. This triple track design supports large rooms, like those found in full-wall slideouts, ensuring simple, reliable, maintenance-free operation. What sets 3TRAX™ apart is the patented rail system, in-floor roller guides and electric motor design. For more information, visit thormotorcoach.com/3TRAX.



30.2



OPTIONAL EXTERIOR 32" LED TV

FLOOR PLAN	27.1	27.2	29.2	29.3	29.4	30.1	30.2
Chassis	Ford	Ford	Ford	Ford	Ford	Ford	Ford
Gross Vehicle (GVWR)	16,000	16,000	16,000	18,000	18,000	18,000	18,000
Gross Combined (GCWR)	23,000	23,000	23,000	23,000	23,000	23,000	23,000
Wheel Base	178"	178"	190"	190"	190"	190"	190"
Exterior Length (w/out ladder)	28'-8"	28'-8"	29'-8"	29'-8"	30'-6"	30'-10"	31'-5"
Exterior Height (w/AC)	12'-2"	12'-2"	12'-2"	12'-2"	12'-2"	12'-2"	12'-2"
Exterior Width (w/out mirrors)	99"	99"	99"	99"	99"	99"	99"
Interior Height	84"	84"	84"	84"	84"	84"	84"
Awning Size	14'	16'	14'	18'	18'	14'	19'
Fuel (gal)	80	80	80	80	80	80	80
LPG (lbs)	88	88	88	88	88	88	88
Fresh/Waste/Gray Water (gal)	50 / 29 / 44	50 / 40 / 33F-40R	50 / 40 / 47	50 / 26 / 47	50 / 44 / 44	50 / 24.5 / 44	50 / 28 / 40
Water Heater (gal)	6	6	6	6	6	6	6
Furnace (BTUs)	30,000	30,000	35,000	35,000	35,000	35,000	35,000
Exterior Storage Capacity (cu. ft.)	80	56	117	48 / 84 [†]	52 / 88 [†]	68	95

†Without Exterior Kitchen







STANDARDS & OPTIONS

CONSTRUCTION & EXTERIOR

- Ford® F-53 Chassis 6.8L Triton® V10 Engine, 362HP, 457 lb.-ft. Torque - TorqShift® 6-Speed Automatic Transmission with Overdrive
- One-Piece Fiberglass Front Cap
- Fully Welded Tubular Steel Welded Floor System
- Fully Welded Tubular Aluminum Roof & Sidewall Cage Construction
- Vacu-Bond Laminated Roof, Walls & Floor with High-Density Block Foam Insulation
- Premium One-Piece TPO Roof
- HD-MAX® Exterior with Graphics Package
- Automatic Leveling Jacks with Touchpad Controls
- MEGA-Storage[™] Compartment (29.2)
- Rotocast Storage Compartments
- Pet-Link™ Multi-Purpose Tie-Down
- Power Patio Awning with Integrated LED Lighting
- 3TRAX® Wall Slide System (29.3 & 30.2)
- Frameless Windows
- Rubber Tread Entry Steps w/Utility Storage
- Motorhome Mudroom[™] Compartment (27.1, 27.2, 29.2, 29.3, 30.1 & 30.2)
- Single Electric Automatic Entry Step
- Outside Shower
- Roof Ladder

AUTOMOTIVE & COCKPIT

- Touchscreen AM/FM Dash Radio with CD Player Bluetooth®, Back-Up Monitor & Mirror Display
- Heated/Remote Exterior Mirrors with Integrated Side View Cameras
- Reclining/Swivel Leatherette Captain's Chairs with Stow-Away Coffee Table in Between
- Windshield Privacy Shade
- Conversation Mirrors

- Bird's Eye™ Window
- Valve Stem Extenders on Rear Tires
- 19.5" Tires with Stainless Steel Wheel Liners
- 8,000-lb. Trailer Hitch with 7-pin Round Connector*
- Dash Workstation with 110-volt & 12-volt Outlets

INTERIOR

- Residential Vinyl Flooring
- 84" Interior Ceiling Height
- Hard Vinyl Ceiling
- LED Ceiling Lighting
- Ceiling Ducted Air Conditioning System
- Flat Panel Cabinet Doors with Nickel Finish Hardware
- Full Extension Ball-Bearing Metal Drawer Guides
- Better Homes and Gardens® RV Fabric Collection
- Leatherette L-Shaped Sofa with Air Bed & Pedestal Table (27.1)
- Leatherette Jack-Knife Sofa (27.2, 29.2, 29.3, 29.4, 30.1 & 30.2)
- Leatherette Booth Dinette (27.2, 29.2, 29.3, 29.4, 30.1 & 30.2)
- Power Drop Down Hide-Away Overhead Bunk with Bunk Ladder
- Window Privacy Shades

INTERIOR OPTION

12-volt Attic Fan in Living Area

KITCHEN

- Double Door Refrigerator
- 3-Burner Gas Cooktop with Oven
- Microwave Oven
- Laminate Countertops

- Oversized Single Bowl Kitchen Sink & Single Handle Faucet w/Pull-Down Sprayer
- Pull-Out Pantry
- Coat/Broom Closet with Hanging Hooks (27.2, 29.2, 30.1 & 30.2)
- Waste & Recycling Containers

BEDROOM & BATHROOM

- Denver Mattress® King Size Bed (27.1, 27.2 & 29.4)
- Denver Mattress® Queen Size Bed (29.2, 29.3, 30.1 & 30.2)
- Designer Headboard, Bedspread & Pillow Shams
- Bunk Beds (30.2)
- Linen Closets in the Hallway & Bathroom (27.1 & 29.2)
- Linen Closet in Bathroom (29.3, 29.4 & 30.1)
- Pull-Out Kibble Station™ with FDA Approved Pet Bowl Liner
- Foot Flush Porcelain Toilet
- Curved Shower Rod with Micro Anti-Bacterial Shower Curtain (27.1, 27.2, 29.2, 29.3, 29.4 & 30.1)
- Shower with Glass Door (30.2)

BEDROOM & BATHROOM OPTION

12-volt Attic Fan in Bedroom

ENTERTAINMENT

- 40" LED TV in Living Area (27.2, 29.2, 29.4 & 30.2)
- 32" LED TV in Living Area (27.1, 29.3 & 30.1)
- Two (2) 13" LED TVs & DVD Player in Bunk Bed Area (30.2)
- Bluetooth® Coach Radio System in Bedroom with Exterior Speakers
- Power Charging Center for Electronics
- Cable TV Ready

- Digital TV Antenna*
- Exterior Kitchen with 2.6 cu. ft. Refrigerator, Sink, Portable Gas Grill & 1000-watt Inverter (29.3 & 29.4)

ENTERTAINMENT OPTIONS

- 24" LED TV w/DVD in Bedroom (29.2)
- 32" LED TV in Bedroom (27.1, 27.2, 29.3, 29.4, 30.1 & 30.2)
- Exterior 32" LED TV
- Storage Area with Shelf IPO Exterior Kitchen (29.3 & 29.4)

ELECTRICAL & PLUMBING

- Cummins Onan® RV QG 4000 Gas Generator
- 30-amp Detachable Shoreline Power Cord
- 13,500 BTU Roof Air Conditioner
- Emergency Start Switch
- Battery Disconnect Switch
- 6-gallon DSI Gas/Electric Water Heater
- Water Heater Bypass System
- Enclosed & Heated Holding Tanks (27.1, 27.2, 29.2, 29.4 & 30.1)
- Enclosed Holding Tanks with Heat Pads (29.3 & 30.2)
- Systems Control Center

ELECTRICAL & PLUMBING OPTIONS

- 15,000 BTU Roof Air Conditioner
- Second Auxiliary House Battery

*INCLUDED ON UNITS BUILT AFTER 10/01/15

Thor Motor Coach is the industry leader in innovative design and builds a variety of unique styles, sizes and floor plans that feel custom-made – at a truly competitive price.

IMPORTANT-PLEASE READ: This brochure reflects product design, fabrication, material, components and specifications at the date of printing, which date is disclosed below. Please visit us online at ThorMotorCoach.com or consult with your selling dealership for the latest in standards, options, specification and technical information. Photographs in the brochure may depict optional equipment or may only be available in certain floor plans. Components, appliances and the chassis may have been manufactured in a calendar year before the vehicle's designated model year. All capacities are approximate. The actual length of the vehicle may differ from that indicated in the brochure due to variances in the manufacturing processes and/or installed components. All dry weights are based on standard model features and do not include optional features or equipment. Component part and appliance manufacturers issue limited warranties covering portions of the vehicle not covered under the limited warranty we issue. Copyright Thor Motor Coach, Inc. © 12/15/15







Made to fit.

P.O. Box 1486, Elkhart, IN 46515 Sales Department: 800.860.5658 Customer Service: 877.855.2867