

Legacy sr 340

CHOOSE YOUR LEGACY







WITH THE LEGACY FROM FOREST RIVER YOU GET THE BEST OF BOTH WORLDS, COMFORT AND STYLE. THE COCKPIT IS NOT ONLY DESIGNED WITH DRIVING IN MIND IT'S ALSO DESIGNED TO BE COMFORTABLE AND EASY TO ADJUST. THE LIVING AREA IS OPEN AND INVITING AND GREAT FOR ENTERTAINING FRIENDS AND FAMILY, YOUR GUESTS WILL BE AMAZED AT THE COMFORT AND STYLE OF YOUR LEGACY.









CABINETRY.


























Exterior Features

1 STANDARD EXTERIOR ENTERTAINMENT CENTER BUILT INTO THE SIDEWALL 2 EASILY ACCESSIBLE ELECTRICAL FUSES WITH LEGACY'S NO FUSS SCHEMATIC 3 STANDARD SIDE HINGE COMPARTMENT DOORS WITH PASS-THRU STORAGE 4 WHOLE COACH WATER FILTER, DOCKING STATION AND EXTERIOR SHOWER 5 CONVENIENT GENERATOR ACCESS

Exterior Paint Options




Standards and Options

	LEGACY FLOORPLAN	340BH	340KP	360RB	LEGACY FLOORPLAN	340BH	340KP	360RB	LEGACY FLOORPLAN	340BH	340KP	360RB
	AUTOMOTIVE & COCKPIT • FREIGHTLINER XCS CHASSIS	S	S	S	 AUTOMOTIVE FOAM AND SEAL, ZIEBART UNDERCOATING 	S	S	S	 TECHMA MACERATOR TOILET-REAR BATH (REQUIRES ONLY ONE DUMP STATION) 	N/A	N/A	S
•	CUMMINS ISB 340 HP DIESEL ENGINE	S	S	S	 ELECTRIC PATIO AWNING W/ INTEGRATED 	S	S	S	 WHOLE HOUSE WATER FILTER 	S	S	S
•	ALLISON MH-2500 TRANSMISSION	S	S	S	LED LIGHTING				 EXTERIOR HOT AND COLD SHOWER 	S	S	S
•	■ "22.5" POLISHED ALUMINUM WHEELS	S	S	S	 FULL PASS THRU STORAGE WITH 	S	S	S	 HOLDING TANK HEAT PADS 	S	S	S
•	TRAILER HITCH, 10,000 LBS	S	S	S	SIDE HINGE COMPARTMENT DOORS							
•	TRAILER HITCH CAPACITY, 5,000 LBS	S	S	S	 BUNK BED INCLUDES TWO (2) FLIP DOWN 	S	N/A	N/A	DRIVER/PASSENGER AREA STANDARDS			
	• ELECTRIC PUSH BUTTON SHIFTER	S	S	S	MONITORS W/ DVD AND A/V INPUT				 ONE PIECE WINDSHIELD 	S	S	S
	90 GALLON, DUAL FILL FUEL TANK	S	S	S	 FIBERGLASS ROOF 	S	S	S	 POWER FRONT NIGHT SHADE 	S	S	S
	• 13 GALLON DEF TANK	S	S	S	 SLIDING STORAGE TRAY 	S	S	S	 MANUAL PASSENGER & DRIVER WINDOW 	S	S	S
	LCD ENGINE MESSAGE CENTER	S	S	S	 LAYERED VACUUM BONDED ROOF 	S	S	S	NIGHT SHADES			
	DAY TIME RUNNING LIGHTS	S	S	S	 VACUUM BONDED FLOOR W/ TUBULAR 	S	S	S	FOG LIGHTS	S	S	S
	7-PIN TOW POWER CONNECTOR	S	S	S	STEEL FRAME				 DASH RADIO W/ INTEGRATED COLOR 			
	• 18.7 CFM AIR COMPRESSOR	S	S	S	 VACUUM BONDED SIDEWALLS 	S	S	S	BACK-UP AND SIDE CAMERA PACKAGE	S	S	S
	FARR ECO-AIR CLEANER	S	S	S	GEL-COATED FIBERGLASS SKIN	S	S	S	W/ NAVIGATION GPS			
	• AIR FILTER RESTRICTION INDICATOR	S	S	S	• 1/2" STRUCTURE WOOD FLOORING	S	S	S	WRAP AROUND COCKPIT W/	S	S	S
	FUEL/WATER SEPARATOR	S	S	S	BLOCK FOAM POLYSTYRENE INSULATION	S	S	S	INSTRUMENT CLUSTER			
	• HEATED AIR DRYER	S	S	S	CHANNELED DRAINS FOR A/C'S	S	S	S	6-WAY POWER DRIVER SEAT	S	S	S
	• AUTOMATIC, HEATED MOISTURE EJECTORS	S	S	S	STEEL BASEMENT CONSTRUCTION THEFT PROPERTY OF THE PROPER	S	S	S	LEATHERITE DRIVER/PASSENGER SEATS MUTUL SAMUEL AND RESULTS TO SERVE SEATURE TO SEATURE SEATURE TO	S	S	S
	POWER STEERING	S	S	S	TUBULAR STEEL FRONT BULKHEAD SHOWER SHOWER SHOWER	S	S	S	WITH SWIVEL AND RECLINE FEATURE			
	• WASHER/WIPER W/ INTERMITTENT	S	S	S	SHOWER SKYLIGHT	S	S	S	(2)-COCKPIT TABLE/I-PAD/CONSOLE (2)-COCKPIT TABLE/I-PAD/COCKPIT TABLE/I-P		0	0
	FUNCTION ALTERNATOR	0	0	0	• REAR LADDER	S	S	S	STATIONS	S	S	S
	• 160 AMP ALTERNATOR • TWO (2) 1900 CCA AT 0 DEGREE	S S	S S	S S	82" INTERIOR CEILING HEIGHT DUAL LOCKING FUEL FILL	S S	S	S S	LIGHTED STEP WELLTWO (2) DEFROSTER FANS W/ HIGH	S S	S S	S S
	FAHRENHEIT, MAINT. FREE BATTERIES					o .	Ü	J	AND LOW SETTINGS			
•	FRONT AIR ABS BRAKES W/ AUTO	S	S	S	ELECTRICAL STANDARDS	0	0		DRIVER/PASSENGER CUP HOLDERS ALITOMOTIVE BASIL AS (ILLE ATER) MY.	S	S	S
	SLACK ADJUSTER	C	0	0	• 50A SERVICE W/AUTO TRANSFER SWITCH	S	S	S	AUTOMOTIVE DASH AC/HEATER W/ DELLINE CONTROL C.		0	0
	VARIABLE EXHAUST BRAKE TELEGOODIO (TILE OTERDINO MILIEFI)	S	S	S	& POWER CORD	0	0	0	DELUXE CONTROLS	S	S	S
	• TELESCOPIC/TILT STEERING WHEEL	S	S	S	6.0KW ONAN DIESEL GENERATOR FLEGGRANGE BATTERY PLACE AND FOR	S	S S	S	ENTERTAINMENT			
	NEWAY AIR SUSPENSION FRONT AND REAR	S S	S S	S	ELECTRONIC BATTERY DISCONNECT SWITCH	S	5	S	ENTERTAINMENT	C	S	S
	 HEAVY DUTY SACHS SHOCK ABSORBERS 55 DEGREE WHEEL CUT 	s S	S	S S	SWITCH REMOTE GENERATOR START SWITCH	S	S	S	 32" LED TV, LIVING ROOM 28" LED TV, BEDROOM 	S S	s S	s S
	• 1-BEAM SUSPENSION W/ BELL CRANK	s S	s S	S	(ON DASH)	3	5	5	SOUND BAR W/RADIO & INTEGRATED	S	s S	s S
	• AIR SUSPENSION DEFLATION SYSTEM	S	S	S	• LED LIGHTING PACKAGE	S	s	s	SUBWOOFER & BLUETOOTH	3	3	3
	CROSS FLOW, REAR MOUNTED RADIATOR	S	S	S	DRIVER/PASSENGER MAP LIGHTS	S	S	S	• SATELLITE TV PREP	S	S	S
	• TRANSMISSION OIL COOLER	S	S	S	• (1) WALL SCONCE	N/A	N/A	S	CABLE TV PREP	S	S	S
	• 5 YEAR / 100,000 MILE COOLANT	J	0	0	DASH, AUXILIARY START SWITCH	S	S	S	HD ANTENNA WITH SIGNAL STRENGTH	S	S	S
	(SOME MAINTENANCE REQUIRED)	S	S	S	BEDROOM READING LIGHTS	S	S	S	INDICATOR	O	O	0
	• 4-SPOKE VIP BLACK STEERING WHEEL	S	S	S	• FOUR (4) SIX VOLT HOUSE BATTERIES	S	S	S	A/V DISTRIBUTION FOR ENTERTAINMENT	S	S	S
	• ELECTRONIC CRUISE CONTROL	S	S	S	• TWO (2) MASTER ELECTRIC SHUT OFF	S	S	S	TWO (2) DASH STEREO SPEAKERS	S	S	S
	W/ HIGH IDLE	S	S	S	SWITCHES				SIRIUS SATELLITE RADIO CAPABILITY	S	S	S
	120V BLOCK HEATER (750W)	S	S	S	POWER ENTRANCE STEP	S	S	S	DVD PLAYER	S	S	S
					PATIO LIGHT	S	S	S				
	CONSTRUCTION & EXTERIOR		_		• 2000 WATT INVERTER	S	S	S	INTERIOR			
	FIBERGLASS FRONT AND REAR CAPS	S	S	S	AUTO GENERATOR START	S	S	S	VINYL TILE THROUGHOUT	S	S	S
•	FULL BODY PAINTED EXTERIOR	S	S	S					CARPETED LIVING ROOM AND DINING	S	S	S
	(CLEAR COAT) 4-COLOR				PLUMBING STANDARDS				SLIDE-OUTS			
•	FRONT MASK PROTECTIVE FILM	S	S	S	VARIABLE SPEED CONSTANT PRESSURE	S		S	• MATTRESS QUEEN 60" X 80" (PILLOW TOP)	S	S	S
•	EXTERIOR SIDEWALL: 32" TV	S	S	S	WATER PUMP				HIDE-A-BED SOFA	N/A	N/A	S
_	ENTRY ASSIST GRAB HANDLES	S	S	S	KIT/STAINLESS STEEL SINK-UNDERMOUNT		S		• JACK KNIFE SOFA	S	S	N/A
•	FOUR (4) POINT FULLY AUTOMATIC	S	S	S	BLACK WATER TANK FLUSH SYSTEM			S	SOLID SURFACE KIT. & DIN. CTOPS W/	S	S	S
	HYDRAULIC LEVELING SYSTEM				SINGLE LEVER FAUCET W/ PULL-OUT	S		S	FLUSH MOUNT SINK AND STOVE COVER			
•	• HEATED EXT. MIRRORS WITH INTEGRATED	S	S	S	SPRAYER				 FULL EXTENSION METAL DRAWER GUIDES 	S		S
	CAMERAS				DOUBLE LEVER LAVATORY FAUCETS		S		W/ BALL BEARINGS THROUGHOUT, SOFT			
-	FRAMELESS DUAL PANE, DARK	S	S		ABS SHOWER W/ GLASS DOOR	S		S	CLOSE IN KITCHEN			
	TINTED WINDOWS				PORCELAIN CHINA TOILET	S			DEDICATED LOCATION FOR STORAGE OF OTOMER TOP AND SINK COVERS			
									STOVE TOP AND SINK COVERS			

LEGACY FLOORPLAN	340BH	340KP	360R
KITCHEN PANTRY DREAM BOOTH DINETTE W/ STORAGE	N/A S	S S	S S
UNDERNEATH • DUCTED A/C SYSTEM	S	S	S
• "SOFT TOUCH" PADDED CEILING	S	S	S
ROLLER STYLE SUN AND BLACKOUT SHADES	S	S	S
BEDSIDE WARDROBE DRESSER DRAWERS AND WARDROBE	S S	S S	N/A S
DRESSER DRAWERS AND WARDROBE CABINETS	5	5	5
OVERHEAD CABINETS IN BEDROOM	S	S	S
• QUEEN BED W/ BEDSPREAD AND	S	S	S
DECORATIVE PILLOWS			
BEDROOM NIGHT STANDS MEDICINE CARINETS	S	S S	S
MIRRORED MEDICINE CABINETS	S	5	S
APPLIANCES			
• 42,000 BTU FURNACE	N/A	N/A	S
 CONTINUOUS GAS WATER HEATER 	S	S	S
• 35,000 BTU FURNACE	S S	S	N/A
30" OTR CONVECTION MICROWAVE OVEN RESIDENTIAL REFRIGERATOR	S	S S	S S
SEALED 3-BURNER COOK TOP	S	S	S
• FAN IN BATHROOM	S	S	S
FAN IN GALLEY W/THERMOSTAT CONTROL	S	S	S
WASHER/DRYER PREP LOW PROFILE 15 000 A (C.W./ LIFAT)	N/A	S	S
LOW PROFILE 15,000 A/C W/ HEAT PUMP FRONT	S	S	S
LOW PROFILE 15,000 A/C REAR	S	S	S
DRIVER/PASSENGER AREA OPTIONS			
• ELECTRIC EASY-BED O/H COCKPIT	О	О	0
AREA			
APPLIANCE OPTIONS			
• 9 CU. FT. GAS/ELECTRIC REFER	0	0	0
STACKABLE WASHER/DRYER	N/A	0	0
DECOR OPTIONS			
BROOKSIDE COGNAC	0	0	0
STYLE OPTIONAL COLORS			
EXOTIC CHERRY STYLE OPTIONAL COLORS	0	0	0
STYLE OPTIONAL COLORS			
SAFETY STANDARDS			
• 110 GFI PROTECTED CIRCUITS	S	S	S
CARBON MONOXIDE DETECTOR DETECTOR	S	S	S
LP GAS DETECTOR SMOKE ALARM	S S	S S	S S
SMOKE ALARM EGRESS WINDOW'S	S	S	S
SURFACE MOUNTED FIRE	S	S	S
EXTINGUISHER			

Legacy SR 340

Decor Options



Hoorplans and Specifications

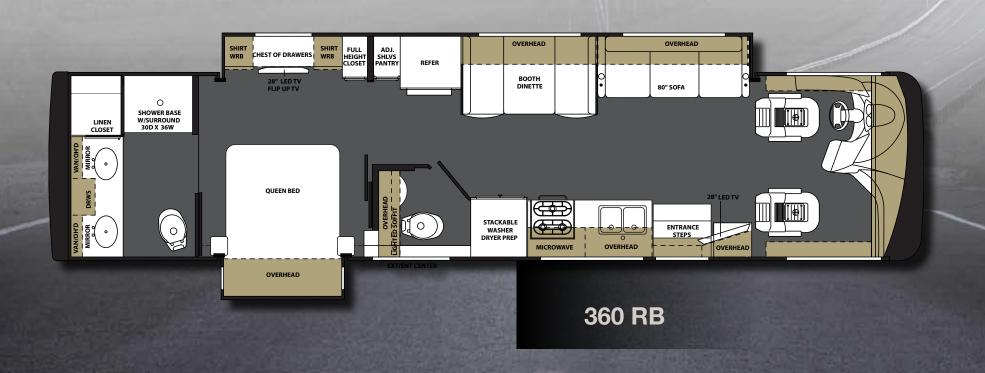
LEGACY SPECIFICATIONS	340BH	340KP	360RB
BLACK TANK (GAL)	44	44	44
FRESH WATER TANK (GAL)	84	84	84
GREY TANK (GAL)	44	44	44
LP TANK (GAL)	24.5	24.5	24.5
WHEEL BASE	208"	208"	242"
OVERALL WIDTH	100"	100"	100"
FURNACE OUTPUT (BTU)	35,000	35,000	42,000
*APPROX OVERALL LENGTH W/OUT LADDER (LADDER ADD 6")	36' 0"	36' 0"	"38' 10"
*APPROX OVERALL HEIGHT	12' 2 1/2"	12' 2 1/2"	12' 2 1/2"
*APPROX OVERALL COMPARTMENT STORAGE (CU. FT.)	101.5	101.5	122
GIRARD CONTINOUS HOT WATER	S	S	S

340HP WITH ALLISON 2500 6-SPEED TRANSMISSION	340BH	340KP	360RB
GVWR	28,000	28,000	28,000
GCWR	33,000	33,000	33,000
GAWR (FRONT AXLE)	10,500	10,500	10,500
GAWR (REAR AXLE)	17,500	17,500	17,500

Legacy SR 340







Legacy SR 340





PRE-DELIVERY INSPECTION FACILITY

20,000 square feet of quality assurance. The bare essentials for a premium product. This state-of-the-art facility gives immediate daily feedback to production for quality assurance in every unit built.



Forest River, Inc. encourages our customers to purchase their Forest River products from a local dealership whenever possible for the following reasons:

- 1) Forest River, Inc. dealers are independently owned and operated businesses so priority service and scheduling is at their discretion and is often provided to customers that purchased their unit at that dealership.
- 2) Purchasing locally allows customers to establish meaningful relationships with a dealer, enhancing the RV experience through assistance with product questions, user tips or RV regulations for your state or country, and much more!
- 3) Canadian customers must meet requirements to bring an RV purchased out of the country to their home. These requirements may involve additional inspections and certifications, taxes and fees. Your local Canadian Dealer is a professional at meeting these requirements.
- 4) Scheduling timely warranty repairs and adjustments through a local dealership provides far greater flexibility and convenience to you, the customer!

It is the goal of Forest River, Inc. that all of our RV owners fully enjoy the RV experience and that customer satisfaction meets or exceeds their expectations!

YOUR LEGACY DEALER



Learn More

Scan this barcode using a QR Reader on your smart phone to learn more about Forest River.



Forest River, Inc. - Diesel Motorized Division 1800 West Hively Avenue, Elkhart, IN 46515 (574) 522-3693 www.forestriverinc.com/berkshire

All specifications contained herein are based on the latest product information at time of printing. Forest River reserves the right to make changes in colors, materials, equipment and specifications at any time without notice and assumes no responsibility for any errors in this brochure. The pictures in this brochure may show props and optional equipment. PLDD918

© 2015 - Legacy- a division of Forest River Inc. A Berkshire Hathaway company