A THE SALE OF

2025 VIEW 24D, 24V, 24J 2025 VIEW 24T, 24R



QUALITY

Winnebago RVs are designed and built around you, with superior craftsmanship, advanced manufacturing technologies and steel-focused construction to enhance safety and reliability.

INNOVATION

From groundbreaking RVs to game-changing features to the spacious floorplans made possible by our SmartSpace[™] design, our heritage is unrivaled for continuous industry firsts in vehicle technology and design.

SERVICE

Our carefully chosen dealers are supported by factory training and our advanced parts supply system, while owners benefit from excellent real-world customer support as well as 24/7 access to online technical information.

BELONGING

Winnebago owners are a connected community – some of the friendliest, most knowledgeable and welcoming RVers you'll find anywhere.





Luxuriously efficient. Efficiently luxurious.


With the relaxed elegance of its contemporary design, the View & Navion's premium furnishings, carefully engineered systems and functional storage combine to create a motorhome that's as easy to live in as it is to drive.



W



From its rock-solid foundation to the latest innovations, the View & Navion have never looked better.



Mercedes-Benz Sprinter Chassis

The proven Sprinter chassis incorporates the latest Mercedes-Benz[®] safety features and, with its fuel-efficient turbo-diesel V6, provides plenty of towing power.



Upscale interior

With premium components and contemporary design cues, you'll be proud to call your View® and Navion[®] home everywhere you go.



Extended escapes

in its class.





Stay out longer, thanks to the standard 200-watt solar panels, available dual lithium-ion batteries and 2kW inverter, and some of the largest holding tanks



SuperShell[™] Sleeper Deck

The stylish lightweight fiberglass outer shell provides enhanced thermal and acoustic insulation, keeping things quieter and more comfortable, in camp and on the road.



Exterior storage

No toy left behind: the View & Navion offer up to 43 cubic feet of exterior storage, including cross-coach storage (24D, 24J) for larger items.







Thoughtfully designed spaces, highlighted with deluxe amenities.

Dining options to suit your taste Dine and relax in comfort: the three flooplans let you choose the seating and table options that work best for your style.

Attractive, functional storage solutions Lightweight and durable, the curved Tecnoform® cabinets blend perfectly with the stylish interior, while thoughtful touches like the lighted soft-close drawers abound.

Deluxe bath

Dotted lines denote overhead storage area. Blue dashed lines denote sleeping areas. Floorplans are representations only and are subject to change. Please contact a certified Winnebago dealer for more information.

Gourmet-worthy galley

The enhanced galley features larger cabinets and drawers, more usable counter space, large 10 cu. ft. DC refrigerator/freezer, and hybrid LP/induction cooktop.

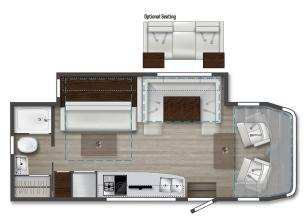
Deluxe seating options

Available theater seating with hideaway swivel tables (24D, 24J) or dual recliners with table (24V), make an ideal spot to catch a movie or the big game.

Flexible sleep solutions

In addition to a cabover bunk, each floorplan offers a different bed configuration: Murphy+ bed (24D), rear corner bed (24J) or Flex bed twin/queen system (24V).

The well-equipped bath includes a separate shower with Oxygenics® showerhead, stainless steel sink, lavatory and medicine cabinets, and gentle toe-kick lighting.





24J



Family getaways, weekends with friends or the trip of a lifetime: the View & Navion rise to every occasion.







FROLI sleep system (24J, 24V)

Developed in Europe, the FROLI[®] Sleep System relieves pressure and improves air circulation under the mattress for a better night's sleep.



Entertainment Package

The available entertainment system upgrade includes a Blu-Ray Disc[®] player and Bluetooth[®] soundbar for a more immersive experience.



Enhanced entryway door

It all starts here: the sleek entrance includes a streamlined screen door with a large window and built-in storage. And the double latching system reduces road and camp noise.

WINNEBAGO **VIEW & NAVION /** Specifications

WEIGHTS & MEASURES	240	24J	24V
Length	25'6"	25'6"	25'6"
Exterior Height ¹	11'	11'	11'
Exterior Width	7'6.25"	7'6.25"	7'6.25"
Exterior Storage ² (cu. ft.)	30	43	33.6
Awning Length	16'	16'	16'
Interior Height	6'8"	6'8"	6'8"
Interior Width	7'3"	7'3"	7'3"
Freshwater Tank Capacity ³ (gal.)	30	37	31
Water Heater Capacity (gal.)	Continuous	Continuous	Continuous
Holding Tank Capacity ³ - Black (gal.)	41	41	41
Holding Tank Capacity ³ - Gray (gal.)	41	41	41
LP Capacity ⁴ (lbs.)	50.76	50.76	50.76
Fuel Capacity (gal.)	24.5	24.5	24.5
GCWR⁵ (Ibs.)	15,250	15,250	15,250
GVWR (lbs.)	11,030	11,030	11,030
GAWR - Front (Ibs.)	4,410	4,410	4,410
GAWR - Rear (lbs.)	7,720	7,720	7,720
Wheelbase	170"	170"	170"

Chassis

Mercedes-Benz® RWD Sprinter Chassis 2.0L highoutput, turbo-diesel 4-cylinder engine, 9-speed automatic transmission w/overdrive, 250-amp. alternator Adaptive ESP technology Hydraulic brakes w/ABS LED high performance headlamps Trailer hitch⁵ 5.000-lb, drawbar/500-lb, maximum vertical

tongue weight w/7-pin connector Stylized aluminum wheels

OPTIONAL EOUIPMENT Hydraulic leveling jacks w/automatic controls (front and

Cab Conveniences

MBUX® touchscreen multimedia infotainment system w/navigation, satellite radio, Wi-Fi hotspot, intelligent voice control, and rear camera

Mercedes me connect vehicle app Heated power control cab seats w/armrest, adjustable lumbar support, headrest, recline, slide and manual swivel 3-point seat belts Airbags driver, passenger, side and curtain Power assist steering w/tilt wheel Digital rearview mirror Active brake assist Active lane keeping assist

Attention assist Hill start assist Crosswind assist

Rain sensor w/integrated wet wiper system DISTRONIC PLUS® (adaptive cruise control) **Power mirrors** w/defrost and turn signals Auto headlamps w/high beam assist Automatic climate control Power door locks w/remote Power windows Dash charging station w/wireless charging 12V/USB powerpoints Dash appliqué package Folding windshield and cab blinds Leather-wrapped steering wheel 2 cab seat lounge cushions

OPTIONAL EQUIPMENT Cab seats w/Ultrafabrics® UF Select covering

Interior

32" HDTV LED lights Satellite system ready Amplified digital HDTV antenna Powered roof vent w/rain cover, electric lift, remote control, thermostat operation (front bunk)

MCD solar/blackout roller shades Systems monitor panel Tinted coach windows Assist bar Vinyl flooring throughout Soft vinyl ceiling 110V/12V/USB charging stations Roof wiring access port U-Shaped dinette (240, 241) TrueComfort+ sofa w/table (24V)

OPTIONAL EOUIPMENT

Dual recliners w/table (24V) Dual-pane acrylic windows Theater seating w/swivel tables (24D, 24J) Entertainment system w/Blu-ray[™] disc player and Bluetooth® soundbar

Gallev

Laminate countertops Microwave/convection oven w/touch control 2-burner induction and LP range cooktop Mini blinds 10.0 cu. ft. (12V) 2-door compressor driven refrigerator/ freezer Cold water filtration system (galley) Water-pump switch w/light Pantry (24D, 24J) Cabinets w/accent lighting Lighted soft-close drawers Integrated paper towel holder Double stainless steel sink w/2 sink covers Toe kick lighting

Bath

24" x 32" shower (24D, 24J) 19" x 28" x 34" shower (24V) Retractable, self-cleaning shower screen Oxygenics[®] flexible showerhead Shower skylight Porcelain toilet w/foot pedal and spraver (24J. 24V) Composite toilet (24D) Powered roof vent w/rain cover Lavatory cabinet Medicine cabinet Mini blinds (24D) Towel rack (24V) Towel bar(s) (24J, 24V) Tissue holder Removable clothes rod Robe hook(s) Integrated facial tissue holder Toe kick lighting

Bedroom

Murphy+ bed w/deluxe queen mattress. Euro-suspension system, gel foam topper (24D) Corner bed w/headboard, foam mattress, mattress cover and access to storage below (24J) Flex Bed System twin beds/king bed w/foam mattresses FROLI® deluxe sleeping system (24J, 24V) MCD blackout roller shades Wardrobe cabinet Metal clothes rod Room divider curtain Anything Keeper drop down storage above bed (24J, 110V/12V/USB charging stations (24J, 24V) 110V/USB charging station (24D) 24" LED HDTV (24J, 24V)

Exterior

Automatic entrance door step LED porch light w/interior switch Stepwell light w/interior switch Front and rear mud flaps Aluminum cab steps w/logoed tread and loop attachment Powered patio awning w/LED lights and Bluetooth® control Large pass-through storage compartment (24D, 24J) Ladder

Heating & Cooling System

15,000 BTU air conditioner w/heat pump 20.000 BTU low-profile ducted furnace

Electrical System

Service Center w/light, cable TV input, 30-amp. power cord, portable satellite dish hookup. QuickPort® service connection hatch

Automatic dual battery charge control

Exterior AC duplex Exterior antenna iack

Generator auto transfer switch

Battery disconnect system (coach)

AC/DC load center/converter unit

2 deep-cycle, Group 31 RV batteries

3,800-watt LP generator

2,000-watt pure sine wave DC/AC inverter

(2) 100-watt solar panel/battery charger controller. junction box, and plug for additional portable solar panel

OPTIONAL EQUIPMENT

Lithium-ion smart batteries w/Bluetooth® control

Plumbing System

Service Center w/color-coded labels, pressurized city water hookup/tank diverter valve, drainage valves, exterior wash station w/lighted pump switch

Truma AquaGo® Comfort Plus Tankless water heater TrueLevel[™] holding tank monitoring system Heated drainage system

10' sewer hose siphon tube On-demand water pump Lockable water tank fill Sewage pump macerator [24V] Permanent-mount LP tank w/gauge LPG accessory connection (patio area) Black holding tank flushing system

Safety

LPG leak, smoke and carbon monoxide detectors Fire extinguisher Ground fault interrupter Child seat tether anchor only available on the U-shaped dinette (24D, 24J)

Warrantv⁵

12-month/15.000-mile limited warrantv⁶

FOOTNOTES

- loading your motorhome.
- applications.
- prevention device on tank.

6. See separate chassis warranty. 7. See your dealer for complete warranty information.

NA Not Available

Because features, specifications, equipment, and options may vary from those highlighted here, the buyer is responsible for confirming with the dealer the features, specifications, equipment, and options included on their specific vehicle. In addition, Winnebago's program of continuous product improvement may result in changes to vehicle specifications, equipment, model availability, and price without notice.

Unless noted, trademarks are the property of Winnebago Industries, Inc. Mercedes-Benz[®] is the registered trademark of Daimler AG. Froli® is the registered trademark of Froli Kunststoffwerk Fromm GmbH. Blu-Ray Disc® is the registered trademark of Sony Kabushiki Kaisha. Bluetooth® is the registered trademark of Bluetooth SIG, Inc. Tecnoform® is a registered trademark of Tecnoform S.p.A. Oxygenics® is a registered trademark of ETL, LLC, Onan[®] is a registered trademark of Cummins Power Generators Inc. MCD is a trademark of MCD Innovations. Truma AquaGo® is a registered trademark of Truma Gerätetechnik GmbH & Co. KG.

Winterization Package water heater bypass valve and

36-month/36.000-mile limited warranty on structure⁶ 10-year limited parts-and-labor warranty on roof skin⁶

1. The height of each model is measured to the top of the tallest standard feature and is based on the curb weight of a typically equipped unit. The actual height of your vehicle may vary by several inches depending on chassis or equipment variations. Please contact your dealer for further information.

2. The load capacity of your motorhome is designated by weight, not by volume, so you cannot necessarily use all available space when

3. Capacities are based on measurements prior to tank installation. Slight capacity variations can result due to installation

4. Capacities shown are tank manufacturer's listed water capacity (W.C.). Actual filled LP capacity is 80% of listing due to overfilling

5. Actual towing capacity is dependent on your particular loading and towing circumstances which includes the GVWR. GAWR. and GCWR, as well as adequate trailer brakes. Please refer to the Operator's Manual of your vehicle for further towing information.

Not all items available in combination. See dealer for details.

EXTERIORS



Standard Graphics





Full-body Paint



DECOR

Harmony





Vinyl Flooring





Countertop

Wood - Columbian Walnut with White High Gloss

Harmonious






Countertop


Ultrafabrics UF Select Bed Cover Vinyl Flooring



Wall Board



Wood - Columbian Walnut





QUALITY

Winnebago RVs are designed and built around you, with superior craftsmanship, advanced manufacturing technologies and steel-focused construction to enhance safety and reliability.

INNOVATION

From groundbreaking RVs to game-changing features to the spacious floorplans made possible by our SmartSpace[™] design, our heritage is unrivaled for continuous industry firsts in vehicle technology and design.

SERVICE

Our carefully chosen dealers are supported by factory training and our advanced parts supply system, while owners benefit from excellent real-world customer support as well as 24/7 access to online technical information.

BELONGING

Winnebago owners are a connected community – some of the friendliest, most knowledgeable and welcoming RVers you'll find anywhere.





THE ART OF TRAVEL DOWN TO A SCIENCE.

The Winnebago[®] View[®] & Navion[®] are the definition of freedom, ease and versatility. From its luxurious interior to state-of-the-art technology, it redefines what it means to travel in style.

w



Lithium Power – The New Standard The View and Navion include a standard lithium power system with a 2nd alternator dedicated to fast charging of the coach battery and the option to upgrade to a larger, generator free, power system.



Enhanced Tech & Safety Features To enhance safety, the Sprinter chassis incorporates advanced Mercedes-Benz® technologies, such as a digital rearview mirror for a continuous view of the rear, Blind Spot Monitoring, Active Lane Keeping Assist, DISTRONIC PLUS® adaptive cruise control, and more.



Impressive Gear Garage

Bring all you want with upgraded storage and gear-hauling capacity. Equipped with an L-track cargo tie-down system, it spans the width of the vehicle and is big enough to store 2 full-size bikes with room to spare. This heated and easy-to-clean space also features power outlets and LED lighting.



Chassis Upgrade Anyone?

Opt for the Mercedes-Benz[®] all-wheel-drive Sprinter chassis and enjoy higher ground clearance to better handle adverse weather conditions and more rugged terrain.









Upgraded Adventures.

The Luxury of Space

Discover a modern, open space with innovative amenities like the power-reclining theater seating/Murphy+ bed combo (usable with the slide in or out) and redesigned passenger side dining area (24T), or cross-aisle bath and convertible private bedroom (24R).

W

Storage Galore

In addition to the well-appointed storage cabinets in the lounge, galley and sleeping areas, the new View and Navion feature innovative storage solutions like a cross-coach residential-sized wardrobe and pullout pantry on the 24T, and convenient under bed storage in the 24R. Both floorplans also feature a full-width, heated and lighted gear garage that can hold up to 2 bikes with room to spare.

Upscale Details

Experience upscale living with a premium WinnSleep[®] mattress system, power-reclining seats (24T), entertainment system, and a modern galley with eye-catching cabinet details, lighted soft-close drawers and an innovative LP/induction cooktop.

Bathroom Amenities

The 24T's rear bathroom features a sliding door, generouslysized shower with built-in seat, and an overhead skylight, as well as a full-sized wardrobe, while the 24R features a spacious cross-aisle bath.

WINNEBAGO**CONNECT**^M

72

64 74

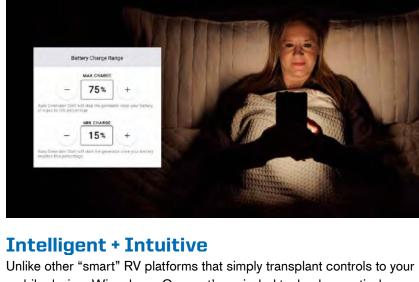
8 **11** 0 4 =

NEW TECH THAT WORKS FOR YOU.

Part co-pilot, part concierge. Winnebago Connect is a first-of-its-kind, intelligent RV platform empowered with intuitive control that proactively manages on-board systems according to your preferences.

From smart energy optimization and one-touch settings to real-time pet monitoring and over-the-air software updates, Winnebago Connect simplifies vehicle operations at every turn and notifies you as needed to deliver a more elevated experience.

Because what's the point of next-level connectivity if it doesn't help you truly unplug?





On-the-Go Upgrades

Remote diagnostics can help speed service, while over-the-air software upgrades automatically enhance your RV systems as updates become available - without heading to the dealer. And that's just the beginning.

mobile device, Winnebago Connect's unrivaled technology actively monitors and intuitively controls your RV systems and features according to your preferences - silently, efficiently and automatically.



Pet Minder

Winnebago Connect keeps a close eye on all vehicle systems, so you can stay focused on the adventure. It even helps you stay aware of your four-legged friend's climate when they're alone in the RV and notify you as needed.



At Your Service Anywhere

Forget something? No worries- now you can control your lights, cabin locks and other systems from anywhere.

WELCOME TO THE WINNEBAGO LIFE





LEARN MORE



LEARN MORE

Newstate Nomads / Winnebago Ambassadors





One of the best parts of owning a Winnebago product is the community of owners. Explore upcoming ownerorganized events and join GoLife Community groups to connect with Winnebago owners. Then you never have to go alone.

LEARN MORE

The GoLife Perks program helps you maximize your RVing experience through access to special offers and discounts that make the RV lifestyle more affordable. With offers on tires, campsites, gear and more, members can save hundreds of dollars per year, allowing you to go more for less.









Get the inside scoop from fellow adventurers. Hear from Winnebago owners on topics like winter camping and how to RV with kids, recommendations on destinations, routes and gear, and how-to guides like choosing tires, you're sure to find stories that will help you imagine how you'll go.

LEARN MORE

The Winnebago App

Adding to the perks of ownership, our app gives you easy access to how-to guides and videos, owner manuals and finding service, even if you're offline. We're here for you wherever you go.



What do you need to know before you go?

And how do I level the jacks again?

You'll find the answers to these and many more questions in the View and Navion Video Library, a collection of informative and how-to videos that explains pretty much everything you need to know about the View & Navion.

From adjusting seats and flooring care and cleaning, to operating major systems, to plumbing and electrical basics - it's all here in the View & Navion Video Library.





SCAN OR CLICK TO ACCESS THE VIEW **& NAVION** VIDEO LIBRARY

WINNEBAGO

VIEW & NAVION / Specifications

WEIGHTS & MEASUREMENTS	24R	24T
Length	25'8"	25'8"
Exterior Height ¹	10'7" ^A /10'10" ^B	10'7" ^A /10'10" ^B
Exterior Width	7'6.25"	7'6.25"
Exterior Storage ² (cu. ft.)	80.9*	80.9*
Awning Length	16'	16'
Interior Height	6'8"	6'8"
Interior Width	7'3"	7'3"
Freshwater Tank Capacity ³ (gal.)	30	30
Water Heater Capacity (gal.)	Continuous	Continuous
Holding Tank Capacity - Black ³ (gal.)	47	47
Holding Tank Capacity - Gray ³ (gal.)	46	46
LP Capacity ⁴ (lbs.)	50.76	50.76
Fuel Capacity (gal.)	24.5	24.5
GCWR ⁵ (lbs.)	15,250	15,250
GVWR (lbs.)	11,030	11,030
GAWR - Front (lbs.)	4,410	4,410
GAWR - Rear (Ibs.)	7,720	7,720
Wheelbase	170"	170"
Sleeps ⁸	4	3

^AMercedes-Benz[®] RWD Sprinter Chassis [®]Mercedes-Benz[®] AWD Sprinter Chassis *Estimated storage without optional generator. Rear garage equates to 68 cu. ft. of storage.

Chassis

Mercedes-Benz[®] RWD Sprinter Chassis 2.0L high-output, turbo-diesel 4-cylinder engine. 9-speed automatic transmission w/overdrive. 250-amp. alternator

4-wheel ABS brakes

LED high performance headlamps

Adaptive ESP technology

Trailer hitch⁵ 5.000-lb. drawbar/500-lb. maximum vertical tongue weight w/7-pin connector

Stylized aluminum wheels

Hydraulic leveling jacks w/automatic controls (front and rear)

Optional Equipment

Mercedes-Benz[®] AWD Sprinter Chassis 2.0L high-output, turbo-diesel 4-cylinder engine, 9-speed automatic transmission w/overdrive. 250-amp. alternator (requires Low-profile Front Cap)

Cab Conveniences

MBUX® touchscreen multimedia infotainment system w/navigation, satellite radio, Wi-Fi hotspot, intelligent voice control. SiriusXM® Apple CarPlav® Android Auto™ Bluetooth® and rear camera

Mercedes me connect vehicle app

Heated power control cab seats w/memory control, armrest, adjustable lumbar support, headrest, recline, slide and manual swivel

3-point seat belts

Airbags driver, passenger, side and curtain **Power assist steering** w/tilt wheel Digital rearview mirror Blind spot monitoring system (late availability) Active brake assist Lane keeping assist Attention assist Hill start assist Crosswind assist Rain sensor w/integrated wet wiper system

DISTRONIC PLUS® (adaptive cruise control) **Power mirrors** w/defrost and turn signals Auto headlamps w/high beam assist Automatic climate control Power door locks w/remote Power windows Dash charging station w/wireless charging, 12-volt and USB powerpoints Dash appliqué package Sunvisors Thermal cab windows and windshield blinds Leather-wrapped steering wheel 2 cab seat lounge cushions

Optional Equipment Cab seats w/Ultrafabrics® Ultra Select covering

Interior

Dimmable LED ceiling lights Blackout roller shades (lounge & dining) Tinted coach windows Winnebago Connect[™] 10" touchscreen w/available companion mobile app Powered roof vent w/rain cover, electric lift, remote control, thermostat operation (front bunk/lounge) Fold down dining table and chairs (24T) Power reclining theater seating w/fold down center armrest with 2 cupholders. USB charging outlets and removable swivel lap tables (24T) TrueComfort+ sofa w/removable pedestal table [24R] Cabover bunk 49" x 75" (n/a w/Low-profile Front Cap 32" LED HDTV JBL Bluetooth® soundbar Satellite system ready Amplified digital TV antenna Roof wiring access port 120V, 12V, USB-A, USB-C charging ports throughout Assist bar Woven vinyl flooring throughout Soft vinyl ceiling Dimmable overhead accent LED lighting Dimmable toe kick accent LED lighting **Optional Equipment** Dual recliners w/removable pedestal table (24R) Dual-pane euro acrylic windows w/screen and cassette shade Low-profile Front Cap w/lighted storage

Gallev

Laminate countertops 2-burner induction & LP range cooktop 1.6 cu. ft. OTR microwave/convection oven w/touch control (24T)

1.1 cu. ft. microwave/convection oven w/touch control (24R) 10.0 cu. ft. (12V) 2-door compressor-driven refrigerator/freezer Single stainless sink w/cover Single control faucet w/sprayer Pantry (24T) Flip-up countertop extension Pop-up outlet w/(2) 120V & (2) USB-A ports Cold water filtration system Water-pump switch Mini blinds **Overhead cabinets** w/dimmable LED accent lighting Lighted soft-close drawers Dimmable toe kick accent LED lighting

Bath

30" x 34" shower w/built-in seat (24T) 25" x 30" shower (24R) Retractable, self-cleaning shower screen Hand-held flexible showerhead Shower skylight Lockable bath door (24R) Porcelain toilet w/foot pedal Full-width wardrobe cabinet w/sliding doors, 2 drawers and 3 shelves (24T) Metal clothes rod in wardrobe (24T) Removable clothes rod in shower Powered roof vent w/rain cover Lavatory cabinet Medicine cabinet (24R) Towel rack (24R) Tissue holder Lightweight solid surface countertop w/integrated round sink Linen cabinet w/adjustable shelves (24T) Robe hook(s) Dimmable medicine cabinet accent LED lighting Dimmable toe kick accent LED lighting Bedroom

60" x 75" Murphy+ queen bed w/WinnSleep® System 32" x 76" Twin beds w/WinnSleep® System (24R) Flex bed system twin beds/king bed (24R) FROLI® deluxe sleeping system (24R) Wardrobe/drawer storage below beds (24R) Metal clothes rod (24R) 110V/12V/USB-A/USB-C charging ports Reading lights 24" LED HDTV (24R)

Exterior

Automatic double entrance doorstep LED porch light w/interior switch Stepwell light w/interior switch Heated gear garage w/L-track cargo tie down system, 110V/12V charging ports, LED lighting Front and rear mud flaps Aluminum cab steps w/logoed tread and loop attachment

Powered patio awning w/LED lights and Bluetooth[®] control

Heating & Cooling System 15.000 BTU air conditioner w/heat pump

25,000 BTU low-profile ducted furnace

Optional Equipment High efficiency 15,000 BTU Truma® Aventa Comfort[™] air conditioner

Electrical System

(1) 320-amp-hour 12V Lithionics[®] lithium battery w/Bluetooth[®] control package and battery pack heating system Coach battery disconnect system AC/DC load center/converter unit Automatic dual battery charge control Dedicated 280-amp, second alternator to charge coach batteries Exterior AC duplex receptacle Exterior TV jack 30-amp, power cord Service Center w/light, cable TV input, 30-amp. power cord, portable satellite dish hookup. OuickPort[®] service connection hatch (2) 120-watt flexible surface solar panel/ battery charger controller, junction box includes plug for additional portable solar panel 2,000-watt pure sine wave DC/AC inverter Wi-Fi router

Optional Equipment RVMP[®] 3800W LP generator w/auto transfer switch and auto start system (n/a w/Generator Replacement Package)

Generator Replacement Package includes 960-amphour 12V Lithionics® lithium battery pack w/Bluetooth® control package, battery pack heating system and (4) 120-watt solar panels (n/a w/LP generator)

Plumbing System

pump switch

Truma[®] AquaGo[®] Comfort Plus[®] tankless water heater w/recirculation pump

Insulated water service center houses color-coded labels, pressurized city water hookup/tank diverter valve, drainage valves, exterior wash station w/lighted

12V heated drainage system

10' sewer hose

Winterization package water heater bypass valve and siphon tube On-demand water pump Lockable water tank fill Permanent-mount LP tank w/gauge LPG accessory connection (patio area) Black holding tank flushing system

Safetv

LP leak, smoke, and carbon monoxide detectors Fire extinguisher Ground fault interrupter High-mount brake lamps

Warrantv⁶

12-month/15.000-mile limited warranty⁷ 36-month/36.000-mile limited warranty on structure⁷ 10-year limited parts-and-labor warranty on roof

FOOTNOTES

- 1. The height of each model is measured to the top of the tallest standard feature and is based on the curb weight of a typically equipped unit. The actual height of your vehicle may vary by several inches depending on chassis or equipment variations. Please contact your dealer for further information.
- The load capacity of your motorhome is designated by weight, not by volume, so you cannot necessarily use all available space when loading your motorhome.
- 3. Capacities are based on measurements prior to tank installation. Slight capacity variations can result due to installation applications.
- 4. Capacities shown are tank manufacturer's listed water capacity (W.C.). Actual filled LP capacity is 80% of listing due to overfilling prevention device on tank.
- 5. Actual towing capacity is dependent on your particular loading and towing circumstances which includes the GVWR. GAWR, and GCWR, as well as adequate trailer brakes. Please refer to the Operator's Manual of your vehicle for further towing information.
- 6. See separate chassis warranty.
- 7. See your dealer for complete warranty information.
- 8. Sleeping capacity is the maximum based on a specific floorplan.
- n/a Not Available

Not all items available in combination. See dealer for details

Because features, specifications, equipment, and options may vary from those highlighted here, the buyer is responsible for confirming with the dealer the features, specifications, equipment, and options included on their specific vehicle. In addition, Winnebago's program of continuous product improvement may result in changes to vehicle specifications, equipment, model availability, and price without notice

DFCOR





FLOORPLANS





Note: Dotted lines denote overhead storage areas. Blue dashed lines denote sleeping areas. Floorplans are representations only and are subject to change. Please contact a certified Winnebago dealer for more information.

Hygge Haus II







Countertop

EXTERIORS





Misty Lake



Precious Metals



Smokehouse
















Vinyl Flooring Cabinets