

2025 SALEM FSX MIDWEST 2024 SALEM FSX NORTHWEST







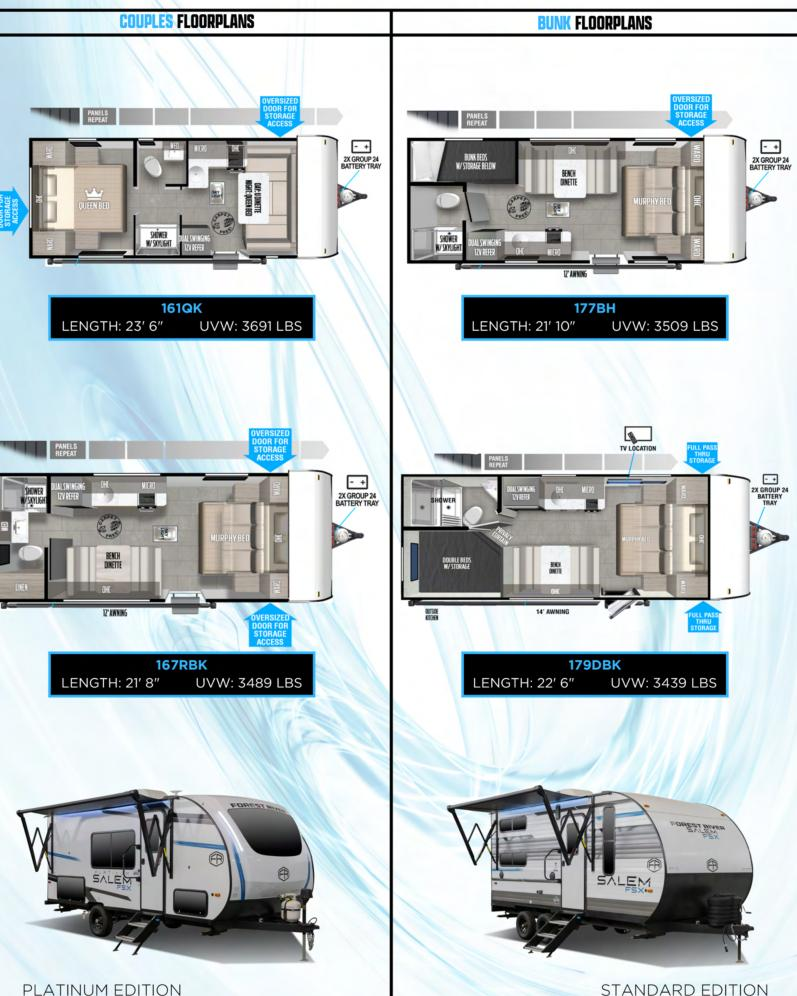
FORESTRIVERINC.COM

2025 LE TRAVEL TRAILERS

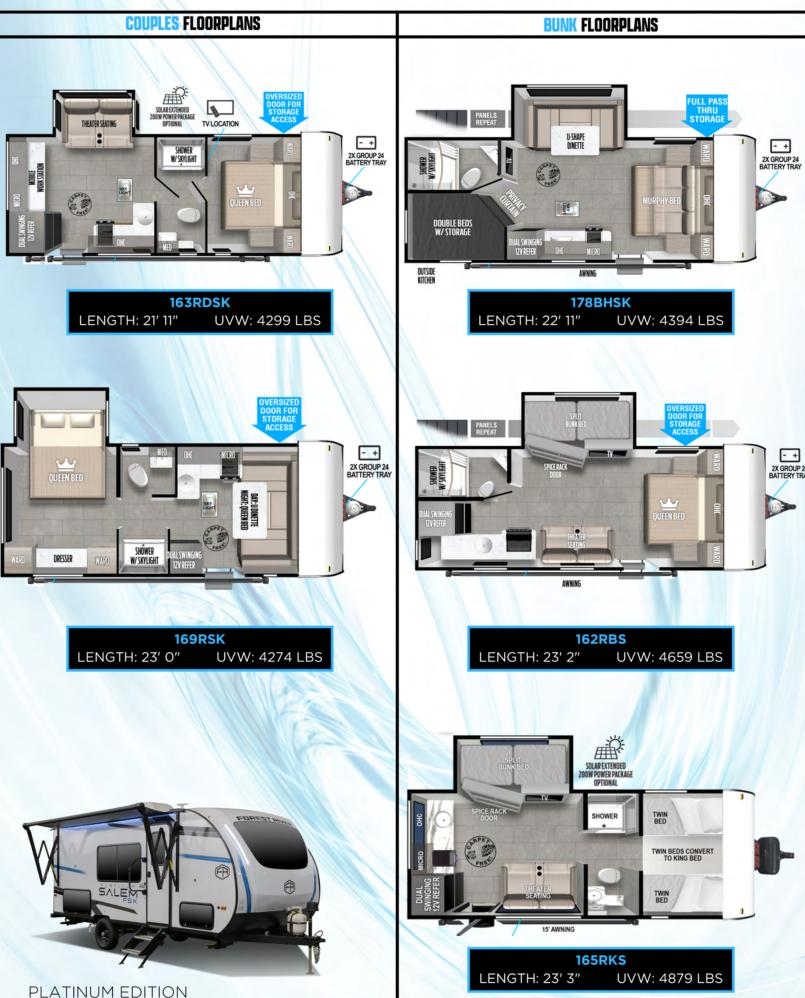





2025 SINGLE AXLE TRAVEL TRAILERS




2025 SINGLE AXLE TRAVEL TRAILERS





2025 VC VERSATILE TRAVEL TRAILERS





STANDARD EDITION















FOR THE MOST RECENT SPECS, PICTURES, AND VIRTUAL TOURS VISIT FORESTRIVERINC.COM/SALEM OR



SCAN QR CODE

EACH NEW FOREST RIVER PURCHASE PROVIDES:

- Pre-delivery Inspection.
 Digital Owner's Manual.
- Free Membership to Forest River Owners Group (FROG).
- Learn more at <u>www.forestriverfrog.com</u>.
 A Contribution to Care Camps Foundation <u>www.carecamps.org.</u>
- 1 Year Free Roadside Assistance from Date of Purchase.








SPECIFICATION DEFINITIONS:

Scan this barcode using a QR reader on your smartphone to learn RV terminology and more!

FOREST RIVER BUY LOCAL YOUR SALEM DEALER

All information contained in this brochure is believed to be accurate at the time of publication. However, during any model year, it may be necessary to make changes to the manufacturing process of the units and information in this brochure. Your unit may differ from the information in this brochure due to any changes in the manufacturing process and equipment. Forest River, Inc., reserves the right to make all such changes without notice, including prices, colors, combinations, materials, equipment and specifications of any model as well as the addition of new models and the discontinuance of models shown in this brochure. Therefore, please consult with your Forest River dealer and confirm the availability of any materials, combinations, designs, or specifications that are meaningful to your purchase decision. © 2024 Salem, a Division of Forest River, Inc., a Berkshire Hathaway Company. All Rights Reserved. Forest River, Inc. 11/24





2,37 29'11" 10'8" 61 64 32 6,205 781

CCC LENGTH HEIGHT CAPACITY (GAL) 2,090 610 28' 11" 74 32 10' 8"

5,520

CCC LENGTH HEIGHT CAPACITY (GAL) 10' 8" 61 74 32 1,328 32' 1"

768

6,440





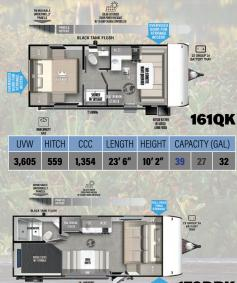


9 🗖

			28VBXL				
UVW	HITCH	CCC	LENGTH	HEIGHT	CAPACITY (GAL)		àAL)
6,438	710	2,072	33' 10"	10' 8"	61	32	42



SINGLE AXLE FLOORPLANS



3,530	490	1,360	22' 5"	10' 2"	39	27	27
UVW	HITCH	CCC	LENGTH	HEIGHT	CAPA	ACITY (GAL)
N VALUE ANN 1222				STORAGE	17	an	BN

DOUBLE AXLE FLOORPLANS





2,961	340	879	20' 2"	9' 4"	39	27	27
UVW	HITCH	CCC	LENGTH	HEIGHT	CAPACITY (GAL)		





3,481	387	1,306	22' 10"	10' 2"	39	27	27	
UVW	HITCH	CCC	LENGTH	HEIGHT	CAP	ACITY (GAL)	
ALLE ALLE								





2,988

27'10'

678

5,490





11' 8"


32

USB CH 251**SSXL**









PRE-DELIVERY INSPECTION FACILITY 20,000 square feet of quality assurance. The bare essentials for a premium product. This state-of-the-art facility gives immediate daily feedback to production for quality assurance in every unit built.

GVWR (Gross Vehicle Weight Rating) - is the maximum permissible weight of the unit when fully loaded. It includes all weights, inclusive of all fluids, cargo, optional equipment and accessories. For safety and product performance do NOT exceed the GVWR

GAWR (Gross Axle Weight Rating) - is the maximum permissible weight, including cargo, fluids, optional equipment and accessories that can be safely supported by a combination of all axles.

UVW (Unloaded Vehicle Weight)* - is the typical weight of the unit as manufactured at the factory. It includes all weight at the unit's axle(s) and tongue or pin and LP Gas. The UVW does not include cargo, fresh potable water, additional optional equipment or dealer installed accessories.

CCC (Cargo Carrying Capacity)** - is the amount of weight available for fresh potable water, cargo, additional option-al equipment and accessories. CCC is equal to GVWR minus UVW. Available CCC should accommodate fresh potable water (8.3 lbs per gallon). Before filling the fresh water tank, empty black and gray tanks for more cargo capacity.

*Estimated Average based on standard build optional equipment. ** Estimated average based on standard build optional equipment. Values estimated at time of printing.

Each Forest River RV is weighed at the manufacturing facility prior to shipping. A label identifying the unloaded vehicle weight of the actual unit and the cargo carrying capacity is applied to every Forest River RV prior to leaving our facilities. The load capacity of your unit is designated by weight, not by volume, so you cannot necessarily use all available space when loading your unit.

All information contained in this brochure is believed to be accurate at the time of publication. However, during the model year, it may be necessary to make revisions and Forest River, Inc., reserves the right to make all such changes without notice, including prices, colors, materials, equipment and specifications as well as the addition of new models and the discontinuance of models shown in this brochure. Therefore, please consult with your Forest River, Inc., dealer and confirm the existence of any materials, design or specifications that are material to your purchase decision.

©2024 Salem, a division of Forest River Inc., a Berkshire Hathaway company.



www.ForestRiverBuyLocal.com

Download our Forest River mobile app or visit our dynamic online pointing our provide incredible ease and insight into use, maintenance and enjoyment of your Forest River product.

251SSXL

Ranging from "How-To" videos, pictures and illustrations of various components, systems and features to fully searchable content and downloadable PDFs for individual component owner's manuals, answers are always just a click away. View the online manual at www.forestriverinc.com/OnlineManual or download our FREE app from the App Store or Google Play!



REE MEMBERSHI







HĻ,

Qi

WINCH-OUT MOBILE MECHANIC **TECHNICAL** SUPPORT DEALER LOCATOR SERVICES

A Berkshire Hathaway company.



VALID FOR 1 YEAR FROM DATE OF PURCHASE