# IMAGINE



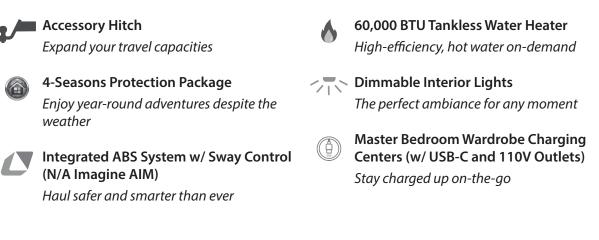
IMAGINE





When you choose an Imagine travel trailer, you're opting for a brand that prioritizes superior craftsmanship, cutting-edge features, and outstanding comfort. Our lineup features three meticulously crafted series to suit every type of traveler. The Imagine AIM (Adventure in Motion) is our single-axle, entry-level base model, perfect for those new to RVing who seek simplicity, reliability, and ease of towing. For those desiring a lightweight option, the Imagine XLS is similar to Imagine but lighter in weight, making it an ideal match for medium-duty trucks and SUV's. At the pinnacle, the Imagine series stands as our premium segment, renowned as a leading mid-profile travel trailer in the industry. By choosing Imagine, you're investing in a travel trailer that promises dependability, cutting-edge design, and unparalleled value.

#### TOP FEATURES



**PROUD PARTNERS** 



TIRE AND WHEEL BALANCING Improve fuel efficiency and reduce tire wear Lippert

ABS/TPMS PREPPED ON IMAGINE/XLS TPMS PREP ON IMAGINE AIM Haul safer and smarter



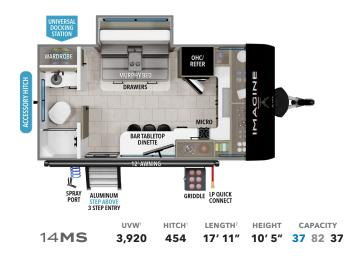
SMART FEATURES Control and monitor your RVs key functions



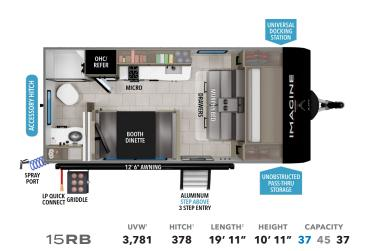
#### IRVINE PRIVACY ROLLER SHADES


Effortless light control and privacy.















 $^{\rm 1}$  Based on average weight of the standard build.  $^{\rm 2}$  Hitch to rear

Because of our commitment to continuous product improvement, Grand Design Recreational Vehicles reserves the right to change components, standards, options, specifications, and materials without notice and at any time. Photos may show optional equipment which may not be included in the standard purchase price of the featured unit. Be sure to review current product details with your local dealer before purchasing.

Because of our commitment to continuous product improvement, Grand Design Recreational Vehicles reserves the right to change components, standards, options, specifications, and materials without notice and at any time. Photos may show optional equipment which may not be included in the standard purchase price of the featured unit. Be sure to review current product details with your local dealer before purchasing.

 $^{\rm 1}$  Based on average weight of the standard build.  $^{\rm 2}$  Hitch to rear

29' 9" 10' 10" 37 82 37

FOR MORE INFORMATION SCAN THE OR CODE USING YOUR **MOBILE PHONE CAMERA APP** 

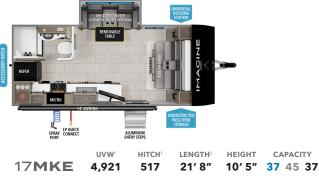


UVW HITCH<sup>1</sup> LENGTH<sup>2</sup> HEIGHT CAPACITY 22**BHE** 5,698 616 25' 4" 10' 10" 37 45 37











HITCH<sup>1</sup>

639

HITCH<sup>1</sup>

656

ALUMINUM ENTRY STEPS

HEIGHT

60" x 80"

LENGTH<sup>2</sup> HEIGHT

CAPACITY

CAPACITY

10' 10" 37 82 37

LENGTH<sup>2</sup>

28' 8"

SPRAY PORT

UVW<sup>1</sup>

6,124

LP QUICK

UVW<sup>1</sup>

ALUMINUN

24**BSE** 

1.6 CU FT REFER

25DBE 6,313

SPRA











# IMAGINE





UVW<sup>1</sup> HITCH<sup>1</sup> LENGTH<sup>2</sup> HEIGHT CAPACITY 2800**BH** 6,996 729 31' 9" 11'2" 45 82 45



UVW LENGTH<sup>2</sup> HEIGHT HITCH<sup>1</sup> CAPACITY 2920**BS** 7,830 828 34' 6" 11' 3" 45 90 45





HITCH<sup>1</sup> LENGTH<sup>2</sup> HEIGHT





7,880

CAPACITY 33' 11" 11' 3" 45 90 45 809







35' 8"

HEIGHT

<sup>1</sup> Based on average weight of the standard build. <sup>2</sup> Hitch to rear

11' 3" 45 90 45

CAPACITY

11' 3" 45 90 45



UVW

8,725







HITCH<sup>1</sup>

947

LENGTH<sup>2</sup>

36' 8"

Because of our commitment to continuous product improvement, Grand Design Recreational Vehicles reserves the right to change components, standards, options, specifications, and materials without notice and at any time. Photos may show optional equipment which may not be included in the standard purchase price of the featured unit. Be sure to review current product details with your local dealer before purchasing.



**RECREATIONAL VEHICLES** 

You'll find that your experience with GDRV is different.

With quality at the foundation of everything we do, we do more. We pay attention to detail, we focus more on our customers, we perform more rigorous inspections, we have better coverage with our warranties and we hire more experienced craftsmen.

When it comes down to it, we do more of what matters so that you can have the experience of a lifetime, every time.

Go beyond just camping. Have an adventure. Take that trip of a lifetime. We'll be there with you every step of the way.

**MORE OF WHAT MATTERS** 



# QUALITY

Quality checkpoints during manufacturing

**Final finish inspection** 

Pre-Delivery Inspection (PDI) area where all coaches are put through a rigorous 300+ point inspection checklist before shipping to a dealer

## SERVICE

State of the art service center

A Service Response Team (SRT) in the field



**Expansive dealer network** 

The best warranty coverage in the industry

## COMMUNITY

38 Rallies a year across the US and Canada. Each rally has opportunities to volunteer in the community, learn at seminars, have work done on your coach and have fun with the GDRV family!

TO SCHEDULE A FACTORY TOUR VISIT OUR WEBSITE!

### www.GrandDesignRV.com