FOREST RIVER VIIDOOD

2024 Midwest 2024 Northwest 2023 Southwest







HITCH: 685 UVW: 6,196 LBS LENGTH: 28'2"



22RBS HITCH: 765 UVW: 5,928 LBS LENGTH: 26'11"



26DBUD HITCH: 795 UVW: 6,923 LBS LENGTH: 33'3"



26RBS HITCH: 923 UVW: 6,721 LBS LENGTH: 31'1"



27RE HITCH: 955 UVW: 7,583 LBS LENGTH: 33'8"



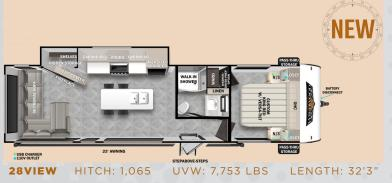
UVW: 6,863 LBS LENGTH: 33'6"



HITCH: 805 UVW: 5,885 LBS LENGTH: 29'11"



HITCH: 1,080 UVW: 7,789 LBS 28FKG LENGTH: 32'2"



28VIEW HITCH: 1,065









PANTRY

WALKIN
SHOWER

WALKIN
SHOWER

WASHIN
SHOWER

WASHIN
SHOWER

WASHIN
STEPABOVE-STEPS

STEPABOVE-STEPS

STEPABOVE-STEPS

32RET HITCH: 935 UVW: 8,853 LBS LENGTH: 37'0"





33TS HITCH: 1,088 UVW: 9,276 LBS LENGTH: 38'9"

MEET YOUR WILDWOOD DEALER

FIND ALL OF THE DETAILS SPECIFICATIONS, VIDEOS AND MORE BY SCANNING THE QR CODE WITH YOUR DEVICE OR VISITING WWW.FORESTRIVERINC.COM/WILDWOOD



All information contained in this brochure is believed to be accurate at the time of publication. However, during the model year, it may be necessary to mavke revisions and Forest River, Inc., reserves the right to make all such changes without notice, including prices, colors, materials, equipment and specifications as well as the addition of new models and the discontinuance of models shown in this brochure. Therefore, please consult with your Forest River dealer and confirm the existence of any materials, design or specifications that are material to your purchase decision. © 2023 Wildwood, a Division of Forest River, Inc., a Berkshire Hathaway company. All Rights Reserved.





FOREST RIVER VISUALIST RIVER OF THE STATE OF THE STATE







22ERAS

6.196	685	1.489	28' 2"	TBD	40	60	<u> </u>	
UVVV	HIICH	CCC	LENGTH	HEIGHT	CAP	ACHY ((GAL)	



UVW HITCH CCC LENGTH HEIGHT CAPACITY (GAL)	5 079	790	1 202	20' 7"	10' 0"	61	6/1	22
	UVW	HITCH	CCC	LENGTH	HEIGHT	CAPA	ACITY (GAL)



UVW	HITCH	CCC	LENGTH	HEIGHT	CAPACITY (GAL)		
5,647	771	2,124	27′ 0″	11′ 2″	61	64	32



UVW	HITCH	CCC	LENGTH	HEIGHT	CAPA	CITY (GAL)
6,988	824	2,636	33' 9"	11′ 2″	61	75	32



UVW	HITCH	CCC	LENGTH	HEIGHT	CAP	CAPACITY (GAL)			
6,704	912	3,295	31′ 2″	11' 0"	50	65	40		



			34' 10"		40	60	30
11\/\\/	HITCH	CCC	LENGTH	HEIGHT	CAF	ACITY (341)







UVW	HITCH	CCC	LENGTH	HEIGHT	CAPA	ACITY ((GAL)
4,830	500	2,670	25' 2"	10' 8"	61	42	32



UVW	HITCH	CCC	LENGTH	HEIGHT	CAP	PACITY (GAL) 64 28			
4,691	563	2,872	27′ 6″	10' 6"	40	64	28		



UVW	HITCH	CCC	LENGTH	HEIGHT	CAF	PACITY (0	GAL)
5,063	550	2,487	28' 11"	10′ 5″	40	30	40




			1111	1911			
UVW	HITCH	CCC	LENGTH	HEIGHT	CAPA	ACITY ((GAL)
6,205	781	2,37	29' 11"	10' 8"	61	64	32



5,520	2,090	610	28' 11"	10' 8"	39	74	32
UVW	HITCH	CCC	LENGTH	HEIGHT	CAP	ACITY (0	GAL)
	1/2/					12.19	







					28 V	BAL	
UVW	HITCH	CCC	LENGTH	HEIGHT	CAF	PACITY (0	GAL)
6,438	710	2,072	33′ 10″	10' 8"	61	32	42





SINGLE AXLE FLOORPLANS











DOUBLE AXLE FLOORPLANS

179DBK

LENGTH HEIGHT CAPACITY (GAL)

1,360 22'5" 10'2" <mark>39</mark> 27 27

BO







TOY HAULERS





211SSXL

			LENGTH 27' 10"				
3,430	0/0	2,300	21 10	11 0	01	32	32



5,714	726	2,812	30′ 1″	11' 8"	61	32	32			
UVW	HITCH	CCC	LENGTH	HEIGHT	CAPACITY (GAL)					







PRE-DELIVERY INSPECTION FACILITY

20,000 square feet of quality assurance. The bare essentials for a premium product. This state-of-the-art facility gives immediate daily feedback to production for quality assurance in every unit built.

CUSTOMER SATISFACTION

No of the state of **FOREST RIVER** encourages you to BUY

www.ForestRiverBuyLocal.com

Download our Forest River mobile app or visit our dynamic online manual to enhance your ownership experience. These interactive options provide incredible ease and insight into use, maintenance and enjoyment of your Forest River product.

Ranging from "How-To" videos, pictures and illustrations of various components, systems and features to fully searchable content and downloadable PDFs for individual component owner's manuals, answers are always just a click away. View the online manual at www.forestriverinc.com/OnlineManual or download our FREE app from the App Store or Google Play!











A Berkshire Hathaway company.

GVWR (Gross Vehicle Weight Rating) - is the maximum permissible weight of the unit when fully loaded. It includes all weights, inclusive of all fluids, cargo, optional equipment and accessories. For safety and product performance do NOT exceed the GVWR.

GAWR (Gross Axle Weight Rating) - is the maximum permissible weight, including cargo, fluids, optional equipment and accessories that can be safely supported by a combination of all axles.

UVW (Unloaded Vehicle Weight)* - is the typical weight of the unit as manufactured at the factory. It includes all weight at the unit's axle(s) and tongue or pin and LP Gas. The UVW does not include cargo, fresh potable water, additional optional equipment or dealer installed accessories.

CCC (Cargo Carrying Capacity)** - is the amount of weight available for fresh potable water, cargo, additional optional equipment and accessories. CCC is equal to GVWR minus UVW. Available CCC should accommodate fresh potable water (8.3 lbs per gallon). Before filling the fresh water tank, empty black and gray tanks for more cargo capacity.

*Estimated Average based on standard build optional equipment. ** Estimated average based on standard build optional equipment. Values estimated at time of printing.

Each Forest River RV is weighed at the manufacturing facility prior to shipping. A label identifying the unloaded vehicle weight of the actual unit and the cargo carrying capacity is applied to every Forest River RV prior to leaving our facilities. The load capacity of your unit is designated by weight, not by volume, so you cannot necessarily use all available space when loading your unit.

All information contained in this brochure is believed to be accurate at the time of publication. However, during the model year, it may be necessary to make revisions and Forest River, Inc., reserves the right to make all such changes without notice, including prices, colors, materials, equipment and specifications as well as the addition of new models and the discontinuance of models shown in this brochure. Therefore, please consult with your Forest River, Inc., dealer and confirm the existence of any materials, design or specifications that are material to your purchase decision.

©2024 Wildwood, a division of Forest River Inc., a Berkshire Hathaway company.

24/7 EMERGENCY **ROADSIDE ASSISTANCE** WITH VEHICLE PURCHASE

TOWING JUMP-STARTS TIRE CHANGES FLUID DELIVERY LOCKOUT SERVICE


WINCH-OUT MOBILE MECHANIC TECHNICAL SUPPORT DEALER LOCATOR SERVICES



VALID FOR 1 YEAR FROM DATE OF PURCHASE







	I\\RÅ	1//FŲ	1\ARH2K	1/808	19/55	ZUBKD	228KK	26/88	208BH	ZIIQQXL	20199YF	24IKLXL	242BHXL	254KLXL	SPIRHYL	203BHXL	SLIBHYL	2/3UBXL	SASÁRYT	ZJRK	SPARAN	Z/RE	Z/RK	2/088	SAAROD	300822	32BHD2
HITCH WEIGHT	445	430	495	485	495	565	550	655	545	890	835	680	690	685	495	635	775	735	705	664	866	877	836	826	932	859	931
GVWR	4,845	4,830	5,620	5,585	5,595	7,565	7,550	8,455	7,545	8,890	8,835	7,680	7,690	7,685	7,495	7,635	7,775	7,760	7,705	7,664	9,999	9,999	9,999	9,999	9,999	9,999	9,999
UVW	3,374	3,334	3,869	4,033	4,113	4,273	4,708	5,280	4,559	5,284	5,721	5,478	6,014	6,063	4,715	5,893	6,353	6,349	6,457	5,910	7,258	8,003	7,154	7,108	7,380	7,221	8,403
CCC	1,471	1,496	1,026	1,552	1,482	3,292	2,842	3,175	2,986	3,406	2,914	2,202	1,676	1,622	2,780	1,742	1,422	1,386	1,248	1,754	2,741	1,996	2,845	2,891	2,619	2,778	1,596
EXT LENGTH	22' 8"	22′ 8″	22' 11"	24′ 0″	24′ 2″	25′ 10″	26' 3"	31' 0"	28′ 10″	27′ 5″	29′ 5″	28' 8"	28′ 10″	30′ II″	28′ 4″	31' 8"	32′ 10″	33′ I″	32′ 10″	28' 8"	33′ I″	34′ I″	33′ 6″	32′ 4″	36′ 6″	34′ 2″	36′ 4″
EXT HEIGHT	10′ 3″	10′ 3″	10′ 3″	10′ 3″	10′ 5″	10′ 5″	10′ 5″	10′ 9″	10′ 5″	11'10"	11'10"	10′10″	10′ 10″	10'10"	10′ 4″	10' 10"	10'10"	10' 10"	10′ 10″	10′10″	II' 3"	II' 3"	11' 2"	11' 2"	II' 2"	II' 3"	11′ 3″
EXT WIDTH	84"	84"	96"	96"	84"	96"	96"	84"	96"	96"	96"	96"	96"	96"	96"	96"	96"	96"	96"	96"	96"	96"	96"	96"	96"	96"	96"
FRESH (GAL.)	42	42	40	42	42	42	42	42	42	50	50	50	50	50	50	50	50	50	50	50	50	50	50	50	50	50	50
GREY (GAL.)	22	22	30	28	22	30	52	28	28	35	30	35	30	30	30	65	65	35	30	75	75	75	65	75	75	65	58
BLACK (GAL.)	22	22	30	30	22	22	22	22	30	30	30	30	30	28	23	30	30	30	28	40	40	35	28	40	40	30	30

FOREST RIVER





Learn More

Scan this barcode using a QR Reader on your smart phone to learn more about Forest River.

FOREST RIVER INC., 255 S PEPPER AVE RIALTO, CA 92376 | (909) 873-3777 WWW.FORESTRIVERINC.COM/WILDWOOD I WWW.FORESTRIVERACCESSORIES.COM EFFECTIVE UNITS BUILT AFTER 6/20/2022

YOUR WILDWOOD DEALER

CUSTOMER SATISFACTION

FOREST RIVER PREFERENTIAL SERVICE encourages you to BUY LOCAL

www.Forest River Buy Local.com

SPECIFICATION DEFINITIONS

GVWR (GROSS VEHICLE WEIGHT RATING) - IS THE MAXIMUM PERMISSIBLE WEIGHT OF THE UNIT WHEN FULLY LOADED. IT INCLUDES ALL WEIGHTS, INCLUSIVE OF ALL FLUIDS, CARGO, OPTIONAL EQUIPMENT AND ACCESSORIES. FOR SAFETY AND PRODUCT PERFORMANCE DO NOT EXCEED THE GVWR.

GAWR (GROSS AXLE WEIGHT RATING) - IS THE MAXIMUM PERMISSIBLE WEIGHT, INCLUDING CARGO, FLUIDS, OPTIONAL EQUIPMENT AND ACCESSORIES THAT CAN BE SAFELY SUPPORTED BY A COMBINATION OF ALL AXLES.

UVW (UNLOADED VEHICLE WEIGHT)* - IS THE TYPICAL WEIGHT OF THE UNIT AS MANUFACTURED AT THE FACTORY. IT INCLUDES ALL WEIGHT AT THE UNIT'S AXLE(\$) AND TONGUE OR PIN AND LP GAS. THE UVW DOES NOT INCLUDE CARGO, FRESH POTABLE WATER, ADDITIONAL OPTIONAL EQUIPMENT OR DEALER INSTALLED ACCESSORIES.

*ESTIMATED AVERAGE BASED ON STANDARD BUILD OPTIONAL EQUIPMENT.

CCC (CARGO CARRYING CAPACITY)** - IS THE AMOUNT OF WEIGHT AVAILABLE FOR FRESH POTABLE WATER, CARGO, ADDITIONAL OPTIONAL EQUIPMENT AND ACCESSORIES.

CCC IS EQUAL TO GVWR MINUS UVW. AVAILABLE CCC SHOULD ACCOMMODATE FRESH POTABLE WATER (8.3 LBS PER GALLON).

BEFORE FILLING THE FRESH WATER TANK, EMPTY THE BLACK AND GRAY TANKS TO PROVIDE FOR MORE CARGO CAPACITY. ** ESTIMATED AVERAGE BASED ON STANDARD BUILDOPTIONAL EQUIPMENT

EACH FOREST RIVER RV IS WEIGHED AT THE MANUFACTURING FACILITY PRIOR TO SHIPPING. A LABEL IDENTIFYING THE UNLOADED VEHICLE WEIGHT OF THE ACTUAL UNIT AND THE CARGO CARRYING CAPACITY IS APPLIED TO EVERY FOREST

RV PRIOR TO LEAVING OUR FACILITIES. THE LOAD CAPACITY OF YOUR UNIT IS DESIGNATED BY WEIGHT, NOT BY VOLUME, SO YOU CANNOT NECESSARILY USE ALL AVAILABLE SPACE WHEN LOADING YOUR UNIT.

ALL INFORMATION CONTAINED IN THIS BROCHURE IS BELIEVED TO BE ACCURATE AT THE TIME OF PUBLICATION YEAR. IT MAY BE NECESSARY TO MAKE REVISIONS AND FOREST RIVER, INC., RESERVES THE RIGHT TO MAKE INCLUDING PRICES, COLORS, MATERIALS, EQUIPMENT AND SPECIFICATIONS AS WELL AS THE ADDITION OF NEW MODELS AND THE DISCONTINUANCE OF MODELS SHOWN IN THIS BROCHURE. THEREFORE, PLEASE CONSULT WITH YOUR FOREST RIVER DEALER AND CONFIRM THE EXISTENCE OF ANY MATERIALS, DESIGN OR SPECIFICATIONS THAT ARE MATERIAL TO YOUR PURCHASE DECISION. LITHO. U.S.A. FOR 1420 P/W: 2022.6.20

PHOTO BY: CHRIS LIU