



























# TRAVEL TRAILERS



















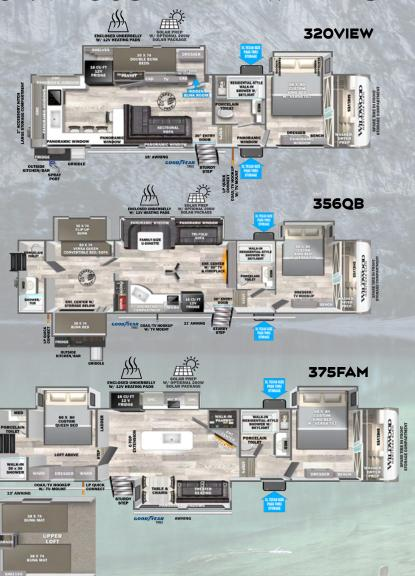
FOR MORE INFORMATION SCAN QR CODE







# **BUNK HOUSE FIFTH WHEELS**

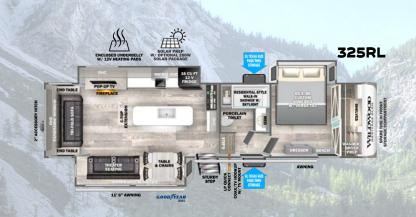




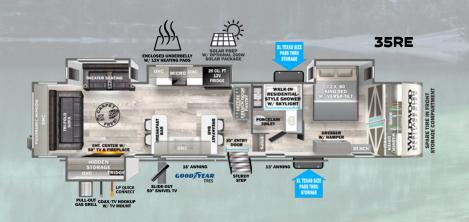


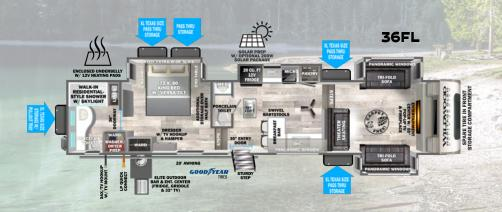
# **COUPLES COACH FIFTH WHEELS**





# **ELITE SERIES FIFTH WHEELS**









## **PACKAGES & OPTIONS:**

### **HYPER-LYTE:**

#### ELEVATED VALUE PACKAGE (INCLUDED)

- WeatherShield One Piece Fiberglass Roof Leading The Charge!
- Square Windows With Built In Shades With Reflecting Thermal-Foil Backing & Painted Hardwood Trim
- Versa-Tilt Power Bed Mechanism Providing Approximately 14.5"
   Of Additional Walk-Around Space
- 60K BTU On-Demand Tankless Water Heaters
- · 2" Accessory Hitch Receiver
- Good Year Radial Tires With Black Accented Rims

#### **EXPEDITION PACKAGE (INCLUDED)**

- Wide Stance Axle (Approx. 42" Hub to Hub)
- 15K BTU Quiet Cool A/C on a Race Track Duct System
- Enclosed Underbelly With 12V Tank Heaters on all Holding Tanks
- 30" Wide Black Glass Main Entry Door With Window Shade Prep
- Automotive Grade Paint & Gel Coat On Front Cap
- 60" x 80" Beds In All Master Bedrooms
- Outside Kitchen With Griddle, Fridge, & Spray port (22RKHL, 23BHHL, 24RDHL, 25RBHL, 26BHHL, 27RKHL, & 29XBHL)
- 40" LED TV & Furrion Soundbar With FM, Bluetooth, HDMI, & USB (32" TV in 19RBHL & 22RKHL)
- BAL by Norco Industries Chassis: E-Coated Frames & All Fastened Components Are Joined With Huck Fasteners Providing Consistent Clamp Load

#### STANDARD FEATURES

- Vaccum Bonded "Aluma Frame" Sidewalls & Floor
- Power Tongue Jack With LED Docking Light
- Outside Shower With Hot & Cold Water
- (4) Storage Bins Included Under Bed
- Extra Large Pass Thru Storage With Slam Latch Baggage Doors & Magnetic Catches
- Electric Awning
- Step Above Aluminium Steps (Main Entry Door)
- Back Up/Observation Camera Prep
- Block Foam Insulation
- 10 CU. FT. (12V) Refrigerator
- Porcelain Toilet
- · Prepped For Roof-Mounted Solar Panel & Charge Controller
- Side Mounted Heat Ducts = No Floor Vents
- Black Tank Flush
- Wood Door Casings IPO Plastic Door Casings
- · Hidden Hinges On Cabinet Doors
- · Built In Laundry Hamper
- · Pantry Doors With Glass Inserts & Motion Sensor Lights
- Residential Sized Single Bowl Undermount Sink
- 7-Way "Rain Defence" Plug Holder (Front Frame)
- Nordic Marble Countertops Throughout The Coach &
- Corresponding Frozen Nordic Backsplash
- · Shaded Pet Tether / Security Hook
- Saddle Colored Wood Cabinetry
- Friction Door Hinges On Entry Door
- LED Awning, Marker & Tailights
- · Color-Matched T-Rail On Slide Outs For A Cleaner Aesthetic
- Undermount Spare Tire & Carrier
- Outside Shower With Hot & Cold Water
- · Matte Gold Cabinet Hardware
- · Lippert On The Go Ladder Prep
- · LP Quick Connect

## TRAVEL TRAILERS:

#### ELEVATED VALUE PACKAGE (INCLUDED)

- · WeatherShield One Piece Fiberglass Roof Leading The Charge!
- Square Windows With Built In Shades With Reflecting Thermal-Foil Backing & Painted Hardwood Trim
- Versa-Tilt Power Bed Mechanism Providing Approximately 14.5"
   Of Additional Walk-Around Space
- 60K BTU On-Demand Tankless Water Heaters
- · 2" Accessory Hitch Receiver
- Good Year Radial Tires With Black Accented Rims

#### **EXPEDITION PACKAGE (INCLUDED)**

- · Wide Stance Axles (Approx. 42" Hub to Hub)
- 15K BTU Quiet Cool A/C on a Racetrack Duct System
- Enclosed Underbelly With 12V Tank Heaters on all Holding Tanks
- 30" Wide Black Glass Main Entry Door With Window Shade Prep
- 2-Tone Automotive Painted Fiberglass Front Cap With Automotive Windshield (Windshield N/A on 308RL)
- 60" x 80" Beds In All Master Bedrooms (66" x 80" on 270FKS, 308RL. & 322VIEW)
- Outside Kitchen (270FKS, 273RL, 310BHI, & 314BUD)
- 50" LED TV & Furrion Soundbar With FM, Bluetooth, HDMI, & USB
- 50 AMP Service With Wiring & Brace For Second A/C
- Power Stabilizer & Tonque Jack
- (4) Storage Bins Included Under Bed
- BAL by Norco Industries Chassis: E-Coated Frames & All Fastened Components Are Joined With Huck Fasteners Providing Consistent Clamp Load

#### STANDARD FEATURES

- · Vaccum Bonded "Aluma Frame" Sidewalls & Floor
- · Power Tongue Jack With LED Docking Light
- · Outside Shower With Hot & Cold Water
- Full Length Barreled Ceilings For Additional Head Room
- Stackable Washer/Dryer Prep Standard On 270FKS, 308RL, 310BHI, & 322VIEW
- · Versa Queen In Bunk Slides
- Extra Large Pass Thru Storage With Slam Latch Baggage Doors & Magnetic Catches
- · Step Above Aluminum Steps (Main Entry Door)
- · Back Up/Observation Camera Prep
- Block Foam Insulation
- 10 CU. FT. (12V) Refrigerator
- Porcelain Toilet
- Prepped For Roof-Mounted Solar Panel & Charge Controller
- Side Mounted Heat Ducts = No Floor Vents (Floor Vent in Bedroom of 322VIEW)
- · Black Tank Flush
- · Wood Door Casings IPO Plastic Door Casings
- · Hidden Hinges On Cabinet Doors
- Built In Laundry Hamper
- · Pantry Doors With Glass Inserts & Motion Sensor Lights
- · 7-Way "Rain Defense" Plug Holder (Front Frame)
- Yacht Trim Ceiling Finishes
- Nordic Marble Countertops Throughout The Coach & Corresponding Frozen Nordic Backsplash
- · Shaded Pet Tether / Security Hook
- · Friction Door Hinges On Entry Door
- · Undermount Spare Tire & Carrier
- · Outside Shower With Hot & Cold Water
- Matte Gold Cabinet Hardware
- · Lippert On The Go Ladder Prep
- · LP Quick Connect

# FIFTH WHEELS & ELITE FIFTH WHEELS:

#### ELEVATED VALUE PACKAGE (INCLUDED)

- High-End Solid Surface Countertops
- Square Windows With Built In Shades with Reflecting Thermal-Foil Backing & Painted Hardwood Trim
- Versa-Tilt Power Bed Mechanism Providing Approximately 14.5" Of Additional Walk-Around Space
- 60K BTU On-Demand Tankless Water Heaters
- · RV Airflow System Test Results Of At Least 25% Better Airflow
- Good Year Radial Tires with Black Accented Rims

#### EXPEDITION PACKAGE (INCLUDED)

- 50 AMP Service With Washer/Drver Prep
- 15K BTU Quiet Cool A/C on a Racetrack Duct System
- · Accessibelly Underbelly With 12V Tank Heaters On All Holding Tanks
- 30" Wide Black Glass Main Entry Door With Window Shad Prep
- Automotive Grade Painted Front Cap With Gel Coat
- · 16 CU. FT. Refrigerator (12V) & 20 CU. FT. (12V) For ELITE SERIES
- 50" LED TV & Furrion Soundbar With FM, Bluetooth, HDMI, & USB
- · Mini-Max Electric Fan In All Bathrooms
- Outdoor Kitchen (353BED, 356QB, 369BL) (35RE & 36FL ELITE SERIES)
- 2" Accessory Receiver Hitch (N/A: 356QB, 375FAM, 378FL, & 36FL)
- 1.7 CU. FT. Over-Range 30" Residential Style Microwave (ELITE SERIES
- 72" x 80" King Bed In All Master Bedrooms (ELITE SERIES ONLY)
- Residential Style Gas Cooktop With Built In Oven (ELITE SERIES
  ONLY)
- ONLY)
  In-Line Water Filtration System (ELITE SERIES ONLY)

#### STANDARD FEATURES

- Vacuum Bonded "Aluma Frame" Sidewalls & Floor
- Docking Station With Hot & Cold Water
- Prepped For Roof-Mounted Solar Panel & Charge Controller
- Extra Large Pass Thru Storage With Slam Latch Baggage Doors &
- Magnetic Catches
- Electric Awning
   Step Above Aluminum Steps (Main Entry Door) (Strut Assist Included With ELITE SERIES ONLY)
- Back Up/Observation Camera Prep
- Block Foam Insulation
- Prepped For 2nd Ducted A/C (15K BTU)
- Frepped For 2nd Ducted A/C (15K 510)
   Full Length Barreled Ceilings Creating Additional Head Height & 6'5"
   Upper Deck Head Room
- Full-Profile Front Cap With Huge Functional Wardrobe (Wardrobe N/A: 36FL & 378FL)
- 31" Electric Fireplace
- (4) Storage Bins Included Under Bed
- Tri-Fold Sleeper Sofa In Most Models (N/A 378FL & Sectional Tri-Fold In 320VIEW)
- Soft Close Hidden Hinges On Cabinet Doors
- Porcelain Toilet
- Rear Mounted Ladder For Roof Access
- Side-Mounted Ducts (Not Including Upper Deck)
- Power Stabilizer Jacks & Landing Gear
- LP Quick Connecter
- · Stainless Steel, Single Bowl Undermount Sink With Roll Up Sink Cover
- 7-Way "Rain Defense" Plug Holder
- · LED Awning, Front Cap, Marker, & Taillights
- Wood Door Casings IPO Plastic Door Casings
- Gold-Accented Faucets With Stainless Steel Sinks In All Bathrooms
- European Oak Colored Horizontal Plan Linoleum Flooring

# **SPECIFICATIONS**

MODEL	EXTERIOR LENGTH	EXTERIOR WIDTH	EXTERIOR HEIGHT	HITCH WEIGHT	UVW	ccc	TIRES	AMP SERVICE
HYPER LYTES								
19RBHL	23′ 10″	96"	10′ 10″	520 lb.	4,788 lb.	2,732 lb.	15"	30
22RBHL	27′ 11″	96"	10′10″	570 lb.	5,413 lb.	2,157 lb.	15"	30
22RKHL	26′ 7″	96"	10′ 10″	530 lb.	5,198lb.	2,332lb.	15"	30
23BHHL	30′ 0″	96"	10′ 10″	725 lb.	6,063 lb.	1,537 lb.	15"	30
24RDHL	29′ 11″	96"	10′ 10″	925 lb.	6,228 lb.	1,697 lb.	15"	30, Optional 50
25RBHL	31′ 0″	96"	10′ 10″	640 lb.	6,038 lb.	1,602 lb.	15"	30, Optional 50
26BHHL	33′ 9″	96"	10′ 10″	890 lb.	6,688 lb.	3,002 lb.	15"	30, Optional 50
27RKHL	34′ 0″	96"	10'10"	725 lb.	6,758 lb.	2,767 lb.	15"	30, Optional 50
29XBHL	36′ 10″	96"	10′ 10″	965 lb.	7,173 lb.	2,592 lb.	15"	30, Optional 50
TRAVEL TRAILE	ERS							
270FKS	33′ 9″	96"	11′ 2″	1,125 lb.	7,818 lb.	2,107 lb.	15"	50
271RL	34′ 7″	96"	11′ 2″	1,070 lb.	7,738 lb.	2,132 lb.	15"	50
273RL	34' 7"	96"	11′ 2″	1,055 lb.	7,893 lb.	1,962 lb.	15"	50
308RL	38′ 7″	96"	11' 2"	1,225 lb.	9,063 lb.	2,362 lb.	15"	50
310BHI	38' 8"	96"	11′ 2″	1,200 lb.	9,088 lb.	2,312 lb.	15"	50
314BUD	39′ 3″	96"	11′ 2″	1,150 lb.	8,583 lb.	1,527 lb.	15"	50
322VIEW	37′ 10″	96"	11'3"	1,615 lb.	8,978 lb.	1,615 lb.	15"	50
FIFTH WHEELS								
286RL	33′ 11″	96"	13′ 5″	1,870 lb.	9,380 lb.	2,691 lb.	16"	50
320VIEW	37′ 11″	96"	12'8"	2,040 lb.	10,269 lb.	3,771 lb.	16"	50
325RL	37′ 8″	96"	13′ 4″	2,085 lb.	10,594 lb.	3,491 lb.	16"	50
353BED	43′ 4″	96"	13′ 4″	2,115 lb.	12,634 lb.	2,866 lb.	16"	50
356QB	43′ 0″	96"	13′ 2″	1,790 lb.	11,249 lb.	2,541 lb.	16"	50
369BL	43′ 0″	96"	13′ 1″	2,150 lb.	11,669 lb.	2,481 lb.	16"	50
375FAM	42' 9"	96"	13′ 3″	2,258 lb.	12,829 lb.	2,671 lb.	16"	50
378FL	43′ 6″	96"	13′ 6″	2,140 lb.	11,589 lb.	2,551 lb.	16"	50
ELITE FIFTH WHEELS								
35RE	42' 9"	96"	13′ 2″	2,205 lb.	12,194 lb.	2,011 lb.	16"	50
36FL	43′ 9″	96"	13′ 6″	2,120 lb.	12,624 lb.	2,876 lb.	16"	50



Scan to visit our website for detailed specs, photos, videos, 360° Virtual Tours, and more!

# OPTIONAL SOLAR PACKAGE: AVAILABLE ON ALL MODELS

- 200W Solar Panel
- 30Amp Charge Controller
- One (1) Deep Cycle Battery
- Y Connector to Easily Expand Panels up to 500W

## THE WILDWOOD FAMILY OF PRODUCTS











#### PRE-DELIVERY INSPECTION FACILITY 20,000 square feet of quality assurance. The bare essentials for a premium product. This state-of-the-art facility gives immediate daily feedback to production for quality assurance in every unit built.



www.ForestRiverBuyLocal.com

UVW (Unloaded Vehicle Weight)\* is the typical weight of the unit as manufactured at the factory. It includes all weight at the unit's axle(s) and tongue or pin and LP Gas. The UVW does not include cargo, fresh potable water, additional optional equipment or dealer installed accessories. \*Estimated Average based on standard build optional equipment.

CCC (Cargo Carrying Capacity) is the amount of weight available for fresh potable water, cargo, additional optional equipment and accessories. CCC is equal to GVWR minus UVW. Available CCC should accommodate fresh potable water (8.3 lbs per gallon). Before filling the fresh water tank, empty the black and gray tanks to provide for more cargo capacity. Estimated average based on standard build optional equipment. See back page for additional specification definitions.

GVWR (Gross Vehicle Weight Rating) - is the maximum permissible weight of the unit when fully loaded. It includes all weights, inclusive of all fluids, cargo, optional equipment and accessories. For safety and product performance do NOT exceed the

GAWR (Gross Axle Weight Rating) is the maximum permissible weight, including cargo, fluids, optional equipment and accessories that can be safely supported by a combination of all axles.

Each Forest River RV is weighed at the manufacturing facility prior to shipping. A label identifying the unloaded vehicle weight of the actual unit and the cargo carrying capacity is applied to every Forest River RV prior to leaving our facilities. The load capacity of your unit is designated by weight, not by volume, so you cannot necessarily use all available space when loading your unit.

All information contained in this brochure is believed to be accurate at the time of publication. However, during the model year, it may be necessary to make revisions and Forest River, Inc., reserves the right to make all such changes without notice, including prices, colors, materials, equipment and specifications as well as the addition of new models and the discontinuance of models shown in this brochure. Therefore, please consult with your Forest River, Inc., dealer and confirm the existence of any materials, design or specifications that are material to your purchase decision. ©2023 Heritage Glen, a Division Of Forest River, Inc., a Berkshire Hathaway Company. All Rights Reserved



Download the Forest River mobile app or visit our dynamic online manual to enhance your ownership experience. These interactive options provide incredible ease and insight into use, maintenance and enjoyment of your Forest River product. From "How-To" videos, pictures and illustrations of various components, systems and features, to fully searchable content and downloadable PDFs for individual c omponent owner's manuals, answers are always just a click away.





## Learn More

Scan this barcode using 📕 a QR Reader on your smart phone to learn more about Forest River.

