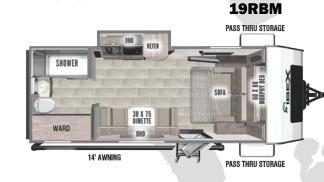
IBEX 7' WIDE TRAVEL TRAILERS







IBEX 8' WIDE TRAVEL TRAILERS





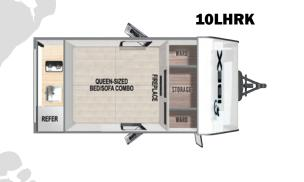



20



IBEX 10 SERIES LITTLE HORN TRAVEL TRAILERS (10)









ESSENTIALS+ONLY

IBEX "ESSENTIALS ONLY" TRAVEL TRAILERS






ESSENTIALS + ONLY

UNFORGETTABLE FEATURES







- **1.** Enclosed and Heated Underbelly, Heated Tank Pads, Enclosed Termination System, and Black Tank Flush
- 2. Central Vacuum System
- **3.** 15K BTU High Efficiency A/C
- **4.** 15" Aluminum Rims with All-Terrain Tires
- **5.** JBL Flip 5 Speaker
- **6.** Convection Microwave
- **7.** Standard 200W Panel, 2K Inverter, and 30 AMP Controller
- **8.** Premium Accent Lighting
- **9.** Updated Interior Color and Upholstery
- **10.** All LED Lighting
- **11.** Exterior Bush Kitchen
- **12.** Power Awning
- **13.** Large Folding Assist Grab Handle
- **14.** Automotive Style Wrap
- **15.** Panoramic Front Window
- **16.** Power Tongue Jack

Some features not available for Essentials Only. See back for Essentials Only features.

Scan to view all floorplans, standards/options, photos, videos, specifications, and more on our website.



CURT INDEPENDENT SUSPENSION



BEAST MODE PACKAGE

- Premium Accent Lighting
- Butcher Block Countertops Updated Interior Color & Upholstery (where applicable)

Exterior:

- Automotive Style Wrap TST Tire Pressure System
- 2000w Inverter
- 30 Amp Charge Controller
- 200w Solar Panel
- Exterior Bush Kitchen (where applicable)



ESSENTIALS ONLY PACKAGE

- Azdel Exterior
- Aluminum Construction
- PVC Roofing Membrane
- Fully Enclosed Underbelly
- Gel Coat Fiberglass Dual 20LB Propane Tanks
- Power Awning

- Spare Tire 15k BTU A/C
- Friction Hinge Entry Door
- Convection Microwave
- Dry Fit Shower
- 30 Gal Black Water
- 30 Gal Fresh/Gray Water

DIAMOND DEALER PACKAGE

- Additional 200W Solar Panel (400W Total)



FOR QUALIFIED DEALERS

- Pizza Oven
- IBEX Pizza Paddle



PLUGGED **PACKAGE**

12V DC Loads

TV/Radio Entertainment

Refrigerator

USB Chargers

Inverter

Loads



Microwave

110V Receptacles

Slide Out/Awning









ration including the Truma Aventa A/C, Microwave, and your entire 110V system. By pairing the Unplugged dard 600 WATTS of roof mounted solar plus "Solar on the Side", extended-stay camping with zero hookups has never been more accessible. Go Out. Enjoy Nature. Unwind & UNPLUG.

IBEX MODEL SPECIFICATIONS

SPECS	10LHG	10LHRK	19 MBH	19MSB	19QBH	19QBS	19QTH	19RBM	19BHE0	20BHS	20MDS	23RLDS	23BHE0	24MTH
LENGTH	13′ 10″	15′ 0″	24′ 8″	24′ 8″	23 1"	23'	24′ 11″	21' 11"	23′ 3″	25′ 0″	23′ 9″	27' 6"	26′ 2″	30' 0"
HEIGHT	8′ 6″	8′ 6″	9′ 11″	9′ 11″	9′ 11″	9′ 11″	9′ 11″	9′ 11″	9′ 11″	11′ 3″	11′ 3″	11′ 3″	11′ 3″	11′ 3″
HITCH WEIGHT	288 LB.	290 LB.	465 LB.	650 LB.	456 LB.	395 LB.	790 LB.	600 LB.	445 LB.	510 LB.	634 LB.	660 LB.	630 LB.	935 LB.
UVW	2,255 LB.	2,429 LB.	4,134 LB.	4,919 LB.	4,117 LB.	3,774 LB.	4,489 LB.	4,314 LB.	3,488 LB.	4,613 LB.	5,218 LB.	5,098 LB.	4,808LB.	5,758 LB.
ССС	1,533 LB.	1,361 LB.	3,331 LB.	2,731 LB.	1,209 LB.	1,021 LB.	3,301 LB.	3,286 LB.	1,357 LB.	2,897 LB.	2,416 LB.	2,562 LB.	2,822 LB.	3,977 LB.
FRESH WATER	30 GAL.	40 GAL.												
GREY WATER	N/A	N/A	30 GAL.	40 GAL.										
BLACK WATER	N/A	N/A	30 GAL.											
AWNING	BATWING	BATWING	16′	16′	14′	14'	16′	14'	16′	16′	14'	18′	18'	20'



PRE-DELIVERY INSPECTION FACILITY 20,000 square feet of quality assurance. The bare essentials for a premium product. This state-of-the-art facility gives immediate daily feedback to production for quality assurance in every unit built.



www.ForestRiverBuyLocal.com

GVWR (Gross Vehicle Weight Rating) - is the maximum permissible weight of the unit when fully loaded. It includes all weights, inclusive of all fluids, cargo, optional equipment and accessories. For safety and product performance do NOT exceed the GVWR.

GAWR (Gross Axle Weight Rating) - is the maximum permissible weight, including cargo, fluids, optional equipment and accessories that can be safely supported by a combination of all axles.

UVW (Unloaded Vehicle Weight)* - is the typical weight of the unit as manufactured at the factory. It includes all weight at the unit's axle(s) and tongue or pin and LP Gas. The UVW does not include cargo, fresh potable water, additional optional equipment or dealer installed accessories. CCC (Cargo Carrying Capacity)** - is the amount of weight available for fresh potable water, cargo, additional option-

al equipment and accessories. CCC is equal to GVWR minus UVW. Available CCC should accommodate fresh potable water (8.3 lbs per gallon). Before filling the fresh water tank, empty black and gray tanks for more cargo capacity. *Estimated Average based on standard build optional equipment. ** Estimated average based on standard build

optional equipment. Values estimated at time of printing. Each Forest River RV is weighed at the manufacturing facility prior to shipping. A label identifying the unloaded vehicle

weight of the actual unit and the cargo carrying capacity is applied to every Forest River RV prior to leaving our facilities. The load capacity of your unit is designated by weight, not by volume, so you cannot necessarily use all available space when loading your unit.

All information contained in this brochure is believed to be accurate at the time of publication. However, during the model year, it may be necessary to make revisions and Forest River, Inc., reserves the right to make all such changes without notice, including prices, colors, materials, equipment and specifications as well as the addition of new models and the discontinuance of models shown in this brochure. Therefore, please consult with your Forest River, Inc., dealer and confirm the existence of any materials, design or specifications that are material to your purchase decision. ©2023 Ibex, a division of Forest River Inc., a Berkshire Hathaway company.



a QR Reader on your smart phone to learn



Download our Forest River mobile app or visit our dynamic online manual to enhance your ownership experience. These interactive options provide incredible ease and insight into use, maintenance and enjoyment of your Forest River product.

Ranging from "How-To" videos, pictures and illustrations of various components, systems and features, to fully searchable content and downloadable PDFs for individual component owner's manuals, answers are always just a click away. View the online manual at www.forestriverinc.com/OnlineManual or download our FREE app from the App Store or Google Play!











24/7 EMERGENCY

ROADSIDE ASSISTANCE WITH VEHICLE PURCHASE













