



SANIBEL LIVING. ROOM.





Prime Time Manufacturing is proud to offer Sanibel — a wide body fifth wheel built to stand unequivocally on its own with a level of intelligence that far exceeds the status quo.

From its well-designed, spacious interior to its modern amenities and extra creature comforts, the Sanibel is your home away from home. The interior is crafted around comfort, beauty, and convenience.

Modern cabinetry, residential appointments, and rich textures create a sophisticated space of warmth and elegance. Fabrics are specially treated to provide the softest touch and breathability for comfort in heat or cold.


In short, every element of Sanibel creates a personal connection focused on enjoyment and satisfaction!



# CONSTRUCTION. Intelligent Construction


## **Roof Construction**

- 1. Dual Attic Vents
- 2. Heavy Duty TPO Roof with 12 Year Warranty
- 3. Walk-on Roof with 3/8" Decking
- 4. Radiant Shield Technology
- **5.** Two Layers of Fiberglass Insulation
- 6. 5" Snow Load Approved Rafters on 16" Centers
- **7.** 1/8" Plywood
- 8. Stain Resistant Vinyl Ceiling





Intelligently designed and placed attic vents are installed on your roof to help eliminate condensation and moisture.



## **Sidewall Construction**

- » 1. "Dura Gloss" Gel Coated Fiberglass
- » 2. First Layer of 1/8" Plywood
- » 3. Second Layer of 1/8" Plywood
- » 4. Hi Density EPS Foam
- » 5. Heavy Gauge Aluminum Framing
- » 6. Interior Layer of 1/8" Plywood Decor Board
- » 7. Strategically Placed Sheet Metal Backing Strips
- » 8. Aluminum Framed Window, Door, and Baggage Cut-Outs
- » 9. Radius Corner Blocks

## **Floor Construction**

- 1. 12" | Beam Powder Coated Frame
- 2. Enclosed Underbelly
- 3. Floor Vapor and Moisture Barrier Wrap
- 4. Radiant Shield Technology
- **5.** 1/8" Plywood
- 6. 3" Heavy Gauge Aluminum Floor Joists
- 7. 3" Hi-Density EPS Foam
- 8. 1/8" Plywood
- 9. 5/8" One-Piece Floor Decking
- 10. Residential Grade Carpet Pad
- **11.** Deep Pile Residential Grade Carpeting
- **12.** In-Floor Straight Line Heat Ducting

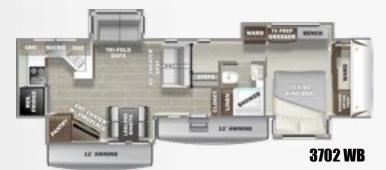
## **ETERNABOND®** Construction

Sanibel is built with Prime Time's ETERNABOND® Construction Technology. Every wall, floor and slide-out roof is made up of welded aluminum framework that is then laminated together in order to build a stronger, longer lasting Recreational Vehicle!



#### **SANIBEL - FLOORPLANS**

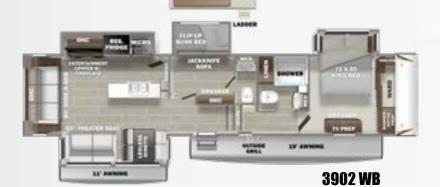






85 X 86 80/98 MAT







004	•		-
380	JZ	W	К

SPECIFICATIONS	3102 RSWB	3602 WB	3702 WB	3802 WB	3803 WB	3902 WB
LENGTH	36'6"	44' 6"	41'3"	41' 1"	TBD	43' 8"
HEIGHT	13' 1"	13' 3"	13' 1"	13' 1"	TBD	13' 1"
HITCH WEIGHT	1,817 lb.	2,194 lb.	2,298 lb.	2,487 lb.	TBD	2,430 lb.
UNLOADED VEHICLE WEIGHT (UVW)	11,058 lb.	13,097 lb.	11,859 lb.	12,841 lb.	TBD	14,114 lb.
CARGO CARRYING CAPACITY (CCC)	2,760 lb.	2,344 lb.	2,439 lb.	2,659 lb.	TBD	2,316 lb.
FRESH WATER	54 gal.	54 gal.	54 gal.	54 gal.	TBD	54 gal.
GRAY WATER	73 gal.	73 gal.	73 gal.	78 gal.	TBD	73 gal.
BLACK WATER	39 gal.	78 gal.	39 gal.	78 gal.	TBD	34 gal.

## **VALUE ADDED FEATURES**



4G BOOSTER TECHNOLOGY



6-POINT ELECTRIC AUTO LEVELING



**SINK COVERS** 



1 1/4" ACCESSORY HITCH



LIPPERT ONE TOUCH CONTROL



**SLIDE TOPPER PREP** 



TIRE PRESSURE MONITOR



2.0 AMP USB CHARGERS



DUAL QUIET COOL AIR CONDITIONERS



4 BURNER 24" RANGE



BLACK OUT ROLLER SHADES



RAISED PANEL
HARDWOOD CABINETRY



DEXTER AXLES WITH 5-YEAR WARRANTY



**HIGH GLOSS GEL COAT** 



LUXURY LIGHTING PACKAGE

#### **SANIBEL - STANDARDS AND OPTIONS**

#### **ETERNABOND CONSTRUCTION**

2" Laminated Aluminum Framed Sidewalls and Rear Wall

2" Laminated Aluminum Framed Main Floor Laminated Aluminum Framed Slide Room Walls and Roofs

Welded Construction

100% Glue Coverage on all Laminated Parts

EGS Backers In Walls and Floors

#### CONSTRUCTION

5" Truss Rafters, 16" On Center 3/8" Walk-On Roof Decking One-Piece TPO Roof with 12- Year Warranty Powder Coated I-Beam Frames Oversized Pass-Thru Storage "SUPER TURN" Aerodynamic Fiberglass Front Cap Upgraded Oetiker Clamp Ring Water Line Fittings

#### **EXTERIOR STANDARDS**

High Gloss Fiberglass Sidewalls

50 AMP (110) Power

Electric Awning with LED Lights

Slam Latch Baggage Doors with "Dura Gloss" Finish

**Detachable Power Cord** 

Magnetic Baggage Door Catches

Swing-Out Grab Handle

"Doggy D-Ring"

**DOT Approved Deep Tint Safety Glass** 

Easy Access Fresh Water Drain Valve

**Extended Drip Spouts** 

Solar Prep

**Bottle Opener** 

"E-Z FLEX" Rubberized Suspension

16" Aluminum Wheels

8 Lug Wheels

E-Range Tires (Select Models)

G-Range Tires (Select Models)

7.000 Pound Axles

"E-Z LUBE" Greasable Axle Hubs

"Flip & Seal" Wiper Seals

#### **EXTERIOR ENTERTAINMENT CENTER**

Exterior Speakers
Coax TV Connection
110 V Electrical Outlet
USB Charging Ports in Basement Storage

#### **INTERIOR STANDARDS**

Roller Shades Throughout Legless Dinette Table (4) Dinette Chairs with Hidden Storage "Atrium" Dinette Windows High Arch Kitchen Faucet with Sprayer

Stainless Steel Kitchen Sink with Extra Deep Bowl

Pots and Pans Drawer

Full Extension Drawer Guides

Large Easy-To-Pull Cabinet Pull Handles

**Hardwood Cabinet Doors** 

Residential Refrigerator with 1000 Watt Inverter

Solid Surface Countertops

Solid Surface Flush Mount Sink Cover

5,100 BTU Electric Fireplace

50" LED TV

Residential Hide-A-Bed Sofa

Sounds Bar

#### **BEDROOM**

Deep Bedroom Slide Room

Massive Under-Bed Storage

Walk In Closet with Easy Access Light Switch

Shoe Storage In Closet (Select Models)

Stackable Washer/Dryer Prep

Solid Wood Sliding Wardrobe Doors

USB Ports in Bedroom

Bedside Nightstand

Bedside USB Ports

72X80 King Mattress

#### **BATHROOM**

King Size Showers with Seat

Deluxe "Skyview" Skylight with Extra Headroom

**Dual Lever Bath Faucet** 

Linen Cabinet

12V Power Vent Fan In Bath

Porcelain Toilet

Heat and A/C in Bathroom

#### **UNIVERSAL DOCKING CENTER**

Outside Shower Flex Hose with Garden Hose End

Black Tank Flush

EZ Winterization Valve and Connection

Easy Access Low Point Drains

Low Point Drain Shut-Offs

City Water Connection

**Battery Disconnect** 

Separate Cable and Satellite Connection

#### UTILITIES

35,000 BTU Furnace

**Digital Thermostats** 

**Quick Recovery Water Heater** 

Direct Spark Ignition on Water Heater

Water Heater By-Pass

Hi-Capacity Water Pump

Large 12 Volt Converter

Dual 30 lb. LP Bottles

CO Detector

LP Detector

Smoke Detector

Fire Extinguisher

Digital Ready TV Antenna With Booster

"Stay Cool" LED Ceiling Light Above Sofa

"Stay Cool" LED Vanity Light In Bath

Flush Mount LED Ceiling Lights

Safety Step Lights

Motion Sensor Lighting

Flex LP Gasline

Color Coated Electric Wiring

#### **ADVANTAGE PACKAGE (MANDATORY)\***

**Exclusive Eternabond Construction** 

6 Point Electric Auto-Leveling

Extreme Thermal Package

Back Up Camera Prep

Universal Docking Center

Dual "Quiet Cool" Air Conditioners—15K Living Room,

13.5K Bedroom

24"4 Burner Range

Residential Kitchen Sprayer Faucet

Solid Surface Countertops

Roller Shades Throughout

Shaker Style Interior Doors

"Solid Step" Entry Steps

Super Turn Front Cap

Solar Prep

30" Microwave

5,100 BTU Electric Fireplace

15 CU. FT. Residential Refrigerator

#### **EXTREME THERMAL PACKAGE**

Heated, Enclosed Water Lines

Enclosed Underbelly

Heated Holding Tanks

Heated, Enclosed Gate Valves

Double Layer Of Fiberglass Insulation in Roof

Radiant Shield Technology in Roof

2" Hi-Density EPS Foam in MainFloor

Radiant Shield Technology Under Main Floor

Radiant Shield Technology in Slide Floors

Insulated Bath and Bed Deck Floors

Radiant Shield Technology Behind Front Cap

Heated Pass Thru Storage

Heated Universal Docking Center

Radiant Shield Technology on Bed/Bath Deck

#### **OPTIONS**

**Dual Pane Windows** 

## A RENEWED COMMITMENT TO QUALITY.

When it comes to choosing an RV, customers demand quality. At Prime Time Manufacturing, we have renewed our commitment to product quality and customer satisfaction with our new Customer Assurance Inspection (CAI) process.

Before any RV can be cleared to leave our site, it must first pass a newly-developed, rigorous 125-point checklist. Our skilled technicians review every model from top to bottom, both inside and out. We check and double-check the entire unit, from water tanks to the electrical system, roof to underbelly, kitchen appliances and countertopsand everything in-between.

When you choose a Prime Time Manufacturing product, you can be assured that our enhanced commitment to quality has been developed with you in mind. Choose quality. Choose Prime Time Manufacturing.



Download the Prime Time Manufacturing mobile app or visit our dynamic online manual to enhance your ownership experience. These interactive options provide incredible ease and insight into use, maintenance and enjoyment of your Prime Time Manufacturing product, From "How-To" videos, pictures and illustrations of various components, systems and features, to fully searchable content and downloadable PDFs for individual component owner's manuals, answers are always just a click away.





View the online manual at http://www.primetimerv.com/OnlineManual.aspx or download our FREE app from the App Store or Google Play!

All information contained in this brochure is believed to be accurate at the time of publication. However, during the model year, it may be necessary to make revisions and Forest River, Inc., reserves the right to make all such changes without notice, including prices, colors, materials, equipment and specifications as well as the addition of new models and the discontinuance of models shown in this brochure. Therefore, please consult with your Forest River, Inc., dealer and confirm the existence of any materials, design or specifications that are material to your purchase decision.





#### Learn More

Scan this barcode using a QR Reader on your smart phone to learn more about Forest River.



PRIME TIME Manufacturing

#### www.primetimerv.com PO Box 330 - 55470 CR 1 - Elkhart. IN 46515



### FROG™ the Forest **River Owners' Group!**



#### **CUSTOMER SATISFACTION**







#### 24/7 EMERGENCY ROADSIDE ASSISTANCE WITH VEHICLE PURCHASE

*RECHANGES* RUID DELIVERY WINCH-OUT MOBILE MECHANIC SUPPORT DEALER LOCATOR



#### ADDITIONAL SPECIFICATIONS:

GVWR (Gross Vehicle Weight Rating) - is the maximum permissible weight of the unit when fully loaded. It includes all weights, inclusive of all fluids, cargo, optional equipment and accessories. For safety and product performance do NOT exceed the GVWR.

GAWR (Gross Axle Weight Rating) is the maximum permissible weight, including cargo, fluids, optional equipment and accessories that can be safely supported by a combination of all axles.

Each Forest River RV is weighed at the manufacturing facility prior to shipping. A label identifying the unloaded vehicle weight of the actual unit and the cargo carrying capacity is applied to every Forest River RV prior to leaving our facilities. The load capacity of your unit is designated by weight, not by volume, so you cannot necessarily use all available space when loading vour unit.



#### PRE-DELIVERY INSPECTION FACILITY

20,000 square feet of quality assurance. The bare essentials for a premium product. This state-of-the-art facility gives immediate daily feedback to production for quality assurance in every unit built.