# BERKSHIRE CLASS A FAMILY LINE UP



## BERKSHIRE

A new adventure is awaiting you around every corner. Sophisticated passed attention-to-detail are all traits of a Berkshire Motorhome.



# **BERKSHIRE XL**

Offering modern, yet easy living interiors with fresh, tasteful decors, the Berkshire XL will exceed yourexpectations for luxury and comfort in a Class A motorhome.



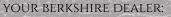
## **BERKSHIRE XLT**

The Berkshire XLT Class A Motorhome provides a level of luxury and performance expected of a tag axle with an unmatched value driven price point.



## CHARLESTON

unparalleled design and performance together with a contemporary interior. It features a quality Freightliner XCR raised rail chassis.





**CONTACT INFORMATION:** Forest River Diesel Division

1800 W. Hively Ave., Elkhart, IN 46517 (574) 522-3693

> www.forestriverinc.com www.shopforestriver.com

All information contained in this brochure is believed to be accurate at the time of publication. However, during the model year, it may be necessary to make revisions and Forest River, inc., reserves the right to make all such changes without notice, including prices, colors, materials, equipment and specifications as well as the addition of new models and the discontinuance of models shown in this brochure. Therefore, please consult with your Forest River dealer and confirm the existence of any materials, design or specifications that are material to your purchase decision.



#### PRE-DELIVERY INSPECTION FACILITY

20,000 square feet of quality assurance. The bare essentials for a premium product. This state-of-the-art facility gives immediate daily feedback to production for quality



#### 24/7 EMERGENCY ROADSIDE ASSISTANCE WITH VEHICLE PURCHASE

JUMP-STARTS TIRE CHANGES LOCKOUT

MOBILE MECHANIC TECHNICAL SUPPORT DEALER LOCATOR SERVICES



SAFERIDER

VALID FOR 1 YEAR FROM DATE OF PURCHASE

#### CUSTOMER SATISFACTION



www.Forest River Buy Local.com















CUMMINS ISL TURBO DIESEL 8.9 LITER 380 HP, 1150 FT/LBS



ALLISON 3000MH 6-SPEED TRANSMISSION



TRAILER HITCH WITH 15,000 LBS. CAPACITY



100 GALLON, LOCKING, DUAL FILL FUEL TANK



DRIVERS SIDE MOUNTED 13 GALLON DEF



TPMS-TIRE PRESSURE MONITORING SYSTEM



Driven By You

# IT'S ALL ABOUT THE DRIVING FORCE

ANTI-CAMBER SUPPORT BRACING found on our TRU-BRACE FOUNDATION features an industry best 15,000 lb towing capacity. Freightliner's ZF Independent Front Suspension provides an automotive-like feel and maneuverability.



Freightliner's V-Ride™ Rear RV Suspension System, rated up to 24,000 pounds, gives you the freedom to choose more amenities and carry more cargo. It also provides superior roll stability, a smoother ride and more stable handling—in any driving condition.

Large volumetric air springs and premium Sachs Shocks deliver the smoothest ride available for your Berkshire motorhome.

The V-connection dissipates suspension forces, reducing stress on the coach for greater durability and longevity.



BrakeSync is the only factory-installed, factory-warranted supplemental braking system providing more automotive style mounting along with air connection with quick disconnect. It also provides more preventative maintenance and safety features than other chassis-supplied systems.

# LIKE A PENTHOUSE SUITE ON WHEELS

The 40D floorplan is shown below with semi-gloss hardwood cabinetry and stackable washer and dryer in the bathroom.

This bedroom on the 40D floorplan features a 72x80 inch motorized tilt Serta King bed, bedspread, decorative pillows and roller day/night shades.

The 40E floorplan shown below is an example of just how much livable space you'll find in our spacious room designs.





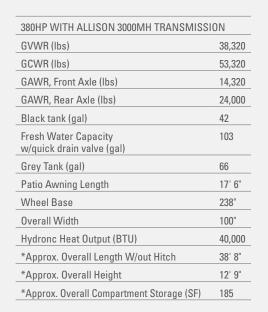


Bedroom of a 37A floorplan shown above is just like home. Large wardrobe and lots of usable storage, and comfort items.

The 40D floorplan shown above features a front bunk lift (or can delete as an option).
Wise use of all living/sleeping space.

37A floorplan bathroom shown above with one-piece fiberglass shower with glass door and a large skylight.

Berkshire XL is a Class A motorhome brand of Forest River. It is driven by an unending pursuit for pre-



V:V:V

THEATER SEATING

IVVV



40C

Our 40C floorplan is a popular, functional layout with bath and 1/2, bunk/wardrobe feature, and plenty of seating. Its kitchen is also spacious. A large rear shower is featured as well.

380HP WITH ALLISON 3000MH TRANSMISS	ION
GVWR (lbs)	38,320
GCWR (lbs)	53,320
GAWR, Front Axle (lbs)	14,320
GAWR, Rear Axle (lbs)	24,000
Black tank (gal)	42
Fresh Water Capacity w/quick drain valve (gal)	103
Grey Tank (gal)	66
Patio Awning Length	18'
Wheel Base	266"
Overall Width	100"
Hydronc Heat Output (BTU)	40,000
*Approx. Overall Length W/out Hitch	41'
*Approx. Overall Height	12' 9"
*Approx. Overall Compartment Storage (SF)	220
· ·	

# THE RIGHT PLAN FOR YOU



**40D** 

Here you'll find the 40D floorplan with a traditional bath and 1/2, plenty of seating, large counter space and it also features a large rear bathroom.





40E

The Berkshire XL 40E is more spacious, includes two full bathrooms, has bunk/ wardrobe feature and a large shower.

380HP WITH ALLISON 3000MH TRANSMISSION		
GVWR (lbs)	38,320	
GCWR (lbs)	53,320	
GAWR, Front Axle (lbs)	14,320	
GAWR, Rear Axle (lbs)	24,000	
Black tank (gal)	42	
Fresh Water Capacity w/quick drain valve(gal)	103	
Grey Tank (gal)	66	
Patio Awning Length	18'	
Wheel Base	266"	
Overall Width	100"	
Hydronc Heat Output (BTU)	40,000	
*Approx. Overall Length W/out Hitch	41'	
*Approx. Overall Height	12' 9"	
*Approx. Overall Compartment Storage (SF)	220	

6


# **CUSTOMIZE YOUR INTERIOR**

# **ROBUST CHERRY WOOD GRAIN**



# LEATHERETTE OPTIONS

A. Dawn B. Dusk





# DESIGNER FABRIC OPTIONS

A. Lumis B. Twilight




A. Standard Polished Porcelain Flooring

B. Matte Flooring Option

C. Standard Countertop



# FIXED INTERIOR | WHITE DIAMOND



Executive Dark Cherry Wood Grain



Mist Leatherette

# DESIGNER FABRICS



Standard Polished Porcelain Flooring

White Diamond Countertop

Matte Porcelain Flooring Option


# PREMIUM PAINT PACKAGES

You will be the talk of the town with any of our exterior full body paint schemes. Enhanced with BASF 4x Clearcoat, it's not just made to look good, it's also made to last.

Choose from 6 different beautiful options.



Aquarium



pastal



Harbor



Waterfall



Merio



Moon Scape

8

# *9*%

# STANDARDS

#### CHASSIS

- + Freightliner XCR Raised Rail Chassis
- + Exclusive chassis maintenance Center w/advanced wire/hose routing
- + Cummins ISL turbo diesel, 380 HP, 2000RPM, 2200GOV RPM, 1150 LB/FT @1400 RPM
- + Allison 3000MH 6-speed transmission
- + 120V Engine Heater 1000W
- + 22.5" Polished Aluminum Wheels
- + Michelin 275/80R22.5 tires
- + Trailer Hitch, 15,000 # Capacity w/Air Tow Sytem
- + 100 gallon, locking dual fill fuel tank
- + Driver side Fill, 13 Gallon DEF Tank
- + Day time running lights
- + 7-Pin tow power connector
- + 18.7 CFM air compressor
- + Farr Eco-air cleaner
- + Air filter restriction indicator
- + Fuel/water separator
- + Brake line Air Dryer w/Heater
- + Automatic, heated moisture ejectors
- + Heavy duty-windshield wipers w/intermittent function
- + 160 amp alternator
- + Full air ABS brakes w/ auto slack adjuster
- + Two (2) 1900 CCA at 0°F, maint, free
- + Jacobs compression brake
- + Suspension Neway front and V- Ride
- + Sachs custom tuned shock absorbers
- + 55 degree wheel cut
- + Auto air suspension deflation system
- + Rear mounted radiator
- + Transmission oil cooler
- + 5 year / 100,000 mile coolant (some maintenance required)

- + Tire pressure Monitoring system (TPMS)
- + 4 wheel disc braking
- + Electronic cruise control w/high idle

### CONSTRUCTION AND EXTERIOR

- + Fiberglass front and rear caps
- + Full body painted exterior
- + Four (4) point fully auto hydraulic leveling system w/auto air dump
- + Steel basement structure
- + Tru-Brace Anti Camber chassis support
- + Rust resistant aluminized steel chassis skirts
- + Diamond shield front mask protective
- + 1 Piece Molded Fiberglass Roof
- + Top-mount remote mirrors w/heat, turn signal & sideview cameras
- + Frameless dual pane, dark tint windows
- + Automotive foam and Ziebart seal undercoating
- + Carefree power door awning
- + Carefree Latitude dual pitch patio awning w/led light & Wind Sensor
- + Carefree s/o topper w/covers
- + Full height strut assisted compt doors w/full pass through storage
- + "One Key" system, ext-compartment, entry door & fuel fill doors
- + Quiet integrated A/C intake/ducting roof system
- + Crowned and layered molded fiberglass roof
- + Vacuum bonded 3-1/8" main floor w/ tubular aluminum frame
- + Vacuum bonded gel coated fiberglass with composite backing Sidewalls
- + Vacuum bonded s/o floor w/fiberglass bottom
- + Block foam polystyrene insulation in walls, roof and floors
- + 30" Entryway
- + Channeled drains for A/Cs

- + Tube steel firewall w/polystyrene insu-
- + Lighted exterior assist handle
- + 84" interior ceiling height
- + PTL steel entrance door with deadbolt
- + Auxiliary air chuck (front driverside compartment)
- + LED Headlights & Marker Lights
- + Full length mud flap with chrome Berkshire name
- + Slide tray in basement compartment

## **ELECTRICAL**

- + All Electric
- + 50A service w/auto transfer switch & 30' power cord
- + EZ power cord entry
- + 10kW Onan diesel generator w/manual slide tray (N/A 37A)
- + 8kW Onan diesel generator w/manual slide tray (N/A 40C, 40D, 40E)
- + Energy management system
- + Electronic house power disconnect
- + Generator start/stop switch (On dash/ bedroom)
- + Multi-plex w/Precision plex app control
- + Dimmer control lighting throughout
- + LED lighting package
- + Decorative bath, dinette & wall lights w/ applicable
- + Individual bed led reading lights in overhead
- + 2800W pure sine inverter/converter
- + Auto generator start control
- + (6) Six volt deep cycle house batteries
- + House Battery Distribution Center (HBC)
- + Chassis & house battery bank master shut off switches
- + Led porch & patio lights
- + Easy read 12v house/Chassis load centers

- + Automotive chassis fuse panel (front driverside compt)
- + Ceiling fan in bedroom
- + Kitchen accent lighting
- + 175W solar panel w/mppt controller

## PLUMBING

- + Variable speed 4GPM water pump
- + Individual zoned hot/cold manifold water supply system
- + 4-way water management valve in water bay compartment
- + Bath solid surface under mount sink
- + Kitchen Stainless steel under mount sink
- + One piece fiberglass shower w/ glass door & skyliaht
- + Whole house water filter
- + Black water tank flush system
- + Kitchen single lever faucet w/ pull-out sprayer
- + Porcelain china bowl toilet w/foot flush (N/A 37A)
- + Clean-easy exterior shower hose
- + Convenience monitor panel in water bay door
- + Gallons Tank Monitoring
- + 360 Roof vent caps
- + Tecma-macerator toilet

## DRIVER/PASSENGER COCKPIT

- + Power front day/night shades
- + Passenger & driver window day/night
- + 3D Carbon fiber dash panels
- + Optiview glass instrument panel
- + Transmission mode control

+ Auxiliary Fog lights

+ 10" Dash radio w/ color back-up and side view camera pkg w/Navigation

- + Villa soft touch wide driver seat, swivel. recline seat w/6-Way pwr adj.
- + Villa soft touch wide passenger seat, swivel, recline & power foot rest
- + Driver/Passenger side consoles w/cupholders
- + Passenger seat workstation
- + Driver console wireless cellphone charger
- + Lighted step well
- + Two (2) Defroster fans w/ high and low settings
- + Automotive dash AC/heater w/ deluxe controls
- + Multiple auxiliary/USB & 12V charging ports at dash
- + Power flushfloor stepwell cover
- + Multiple entry assist handles
- + Driver & Passenger LED ceiling map + Emergency/aux engine start switch at
- + Fitted Cockpit floormat w/"Berkshire"
- + Fitted entryway step carpet mats
- + Keyless entry

## **ENTERTAINMENT**

- + 49" LED TV, living room (N/A 40C & 40E)
- + 43" LED TV, living room (N/A 37A & 40D)
- + 43" LED TV. exterior TV w/bluetooth radio & Speakers
- + 32" LED TV, bedroom
- + 32" LED TV in cockpit overhead
- + 22" LED TV, (2)each bunk w/ easy access HDMI iack (N/A 37A & 40D)
- + JBL Soundbar w/integrated sub & blue-
- + Roof mount Winegard Trav'ler satellite
- + Park/cable prep
- + High Definition Cat6 matrix signal distri-

- + JBL Dash speakers tuned amplifier system
- + Sirius/XM satellite Ready Radio
- + Auto WiFi extended range antennae & router
- + Hi-Definition digital TV antennae
- + Blu-ray DVD Player

## INTERIOR

- + Polished porcelain tile throughout
- + Semi gloss hardwood cabinetry w/ glazing, interior doors & slideout fascia (Glazing N/A with Executive Dark Cherry option)
- + Hardwood raised panel cabinet doors w/glazing (Glazing N/A with Executive Dark Cherry option)
- + Front bed lift in cockpit
- + Hidden hinges and bar pull style cabinet hardware
- + Living room ceiling crown Trim
- + Carpeted slide-outs w/applicable + Window valances
- + Hardwood valance legs w/applicable + Dream booth dinette (Expandable/
- dinette 37A)
- + Villa soft touch Sofa (N/A 37A, 40C & 40D) + Villa soft touch hide a bed sofa
- (w/recliner 37A) (N/A 40E) + Villa soft touch love seat (N/A 37A, 40C & 40E)
- + Polished solid surface kit/bath c-tops & backsplash w/tile inserts + Full extension ball bearing metal drawer
- guides + Galley storage compartment for sink
- + Kitchen Pantry

covers

- + Bi-fold doors, bunk beds (N/A 37A & 40D)
- + "Soft Touch" padded ceiling + Roller style day/night shades
- + Dresser drawers and wardrobe bedroom cabinetry

- + 72"x 80" Motorized Tilt Serta king bed w/bedspread & decorative pillows
- + Contoured overhead cabinets in slide rooms
- + Bed night stands, w/dual USB jack & overhead cabinetry
- + Mirrored vanity overhead cabinet doors + Towel bar, toilet Paper holder & towel
- + Electronic safe
- + LP gas, carbon monoxide & smoke detectors
- + Fire extinguisher

#### **APPLIANCES**

- + (3) 15.000 btu A/C's (Front & Rear-w/ heat pump) (N/A 37A)
- + (2) 15,000 btu A/C's (Both w/heat pump) (N/A 40C, 40D & 40E)
- + Holding tank heat pads

+ Electric heated tile floors

- + Aqua Hot hydronc heat w/continuous flow hot water
- + 30" OTR convection microwave oven + 23 cf french door residential refrigerator
- w/ice maker
- + Power fan in bathroom w/rain cover + Maxxair in galley w/wireless remote control w/rain cover
- + Stackable washer & dryer
- + Electric fireplace
- + Stainless steel dishwasher
- + Electric induction glass cook top

+ Central vacuum system w/toe kick

# **OPTIONS**

+ Free standing dinette w/hutch and 4 chairs 40D (N/A 37A, 40C, 40E)

+ Powered theater seating ilo of hide-a-

- bed sofa + Matte finish Porcelain tile
- + Electric Power Cord Reel
- + Trav'ler (Winegard) satellite antennae-Dish Network (US)
- + Trav'ler (Winegard) satellite antennae-Shaw (Canada)
- + 800w solar panels
- + 600AHR Lithium House Battery W/800w Solar Pkg



with your device for full specs, features, options video tours and more

 $\mathcal{Z}$ 

- + One piece windshield
- shades