

# BUILT TOUGH FOR THE U.S.A.



#### Welcome to MDC Pop Up Campers and Offroad Travel Trailers

Established in 2005, MDC has grown to be one of Australia's largest manufacturers of off-road trailers. With more than 30,000 units traveling throughout Australia's toughest outback, beaches and highlands. MDC has the experience to build trailers to last.

A proud family owned business, we take pride in having 4 showrooms across the United States with our US based production facilities delivering quality products at affordable prices.

At MDC we live and breathe the outdoor lifestyle and continue that passion with our research and development. Our senior management, staff and their families regularly undertake R&D trips across some of Australia's and America's toughest terrain, punishing and testing the products to ensure you get the most reliable trailer possible.

Only quality materials go into building MDC products. These are supported by strategic partnerships with quality appliance manufacturers. Dometic, Smev and Truma are just some of the quality brands you will find in an MDC trailer.



# LET US FINANCE YOUR NEXT ADVENTURE!

Wanting to purchase a pop-up camper or travel trailer but want to keep your savings on hand?

Our Consultants can tailor a loan to suit your budget so you can get out in the great outdoors and escape with confidence sooner!









**TOUGH TRAX** shock absorbers were chosen after a year of vigorous MDC stress testing shock absorbers from numerous industry suppliers.

FACTOR 5 CHASSIS is tested and proven using "Finite Element Analysis" (FEA) to the relevant engineering standards. There are essentially 5 factors involved in the testing/validation of our chassis to give you peace of mind that every travel trailer or pop up camper is up to tackling even the harshest off-road conditions.

**POWERED BY** 

#### **^>** DOMETIC THETF©RD





#### **VIDEO HINTS, TIPS AND TRICKS**

Knowledge is power and MDC gives you the power with the MDC Masterclass series. An extensive video library presented by our very own Steve Zammit full of useful information to make owning an MDC trailer a rewarding and hassle free experience.

Maintenance tips, preparing for your overland adventure and doing it all safely is covered by Steve's presentations, built from knowledge gained through decades of camping, 4x4 and overland adventures.









## CONTENTS

uick	Overvie	W		06

#### POP UP CAMPERS

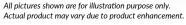
xplorer Forward Fold	80
ackson Forward Fold	10
Robson XTT Dual Fold	12
op Up Camper Specifications	14

#### TRAVEL TRAILER

KT12HR Hard Roof	1
KT13	1
KT16HR Range	2
KT17HRT Hard Roof	2
Travel Trailer Specifications	2



Scan to find out more!



# INDUSTRY MEMBERSHIPS



#### **RV INDUSTRY ASSOCIATION (RVIA)**

MDC Campers and Caravans Inc are proud members of the RVIA. This membership demonstrates our compliance to the RV standards adopted by the Association.

Further more, it represents our pledge to meet the Association's membership conditions, which include being subject to regular, periodic compliance audits by RVIA standards inspectors, who monitor and provide education on thousands of requirements impacting electrical, plumbing, heating, fire and life safety systems and construction meeting U.S. Federal Safety Standards and exceeding them.

The presence of the RV Industry Association seal on our units demonstrates our commitment to the industry, moreover, most public and private campgrounds in the United States require that RVs have an affixed standards seal to obtain entry.



#### **NATIONAL ASSOCIATION OF TRAILER MANUFACTURERS (NATM)**

MDC Campers and Caravans Inc are proud to be committed to building trailers that comply with Federal Motor Vehicle Safety Standards. By completing NATM's Compliance Verification Program, our customers can be assured that they're buying a trailer built with safety in mind.

The NATM Compliance Decal affixed to the frame of all MDC USA's Trailers demonstrates that they have successfully passed the biennial safety compliance consultation as a part of NATM's Compliance Verification Program.





## controls, monitors and multiple systems for RVs.

#### HISTORY AND EXPERIENCE

BMPRO has its genesis from a business with a rich 50-year history in developing custom designed power management platforms. With design and manufacturing facilities in Melbourne, Australia, BMPRO has over 150,000 systems installed across various combinations of power management, control and monitoring systems in the RV industry worldwide. BMPRO currently supplies the majority of all substantial RV manufacturers in Australia and U.S.

#### INNOVATION

Many of the systems available now are very new to the RV market. Our R&D department houses leading edge technology with highly trained and experienced automotive and electronic engineers who use the latest design tools to create unique solutions.

BMPRO is one of the pioneers using digital platforms in RVs with one of the world's largest install bases of smart power management systems. We continue to research the latest trends and combined with extensive research within the RV consumer market we provide ideas and products which are at the forefront of making the RV users experience during their vacation free of any unnecessary drama.



## REAL STORIES TOLD BY REAL MDC OWNERS

We've all heard those stories that someone's "best friend's, uncle's first cousin's ex flatmate" had some problem with a product. Knowing what's real can be difficult these days with social media being the way it is. Find out first hand what people who genuinely own MDC campers and caravans have to say about the products they own and the places they've been.

We love to get out on the road and meet our customers at major events such as Big Red Bash, enjoy a few drinks and find out what our real owners love about the products and what we can do to improve everything we do. What better way to do it than with a video testimonial.

Check out the modifications owners have made, hear about their travels and join owners pages to engage with The Real Owners of MDC. Be sure to sign up for our newsletter to hear about their experience in their own words and hopefully one day we'll be posting your experience as a "Real Owner".





Scan to find out more!

# POP UP CAMPER & TRAVEL TRAILER QUICK OVERVIEW

								١				F	F	ΓΤΊ		<b>//</b>	<b>//</b> 0						<b>*</b> ≋	<b>⋈</b> ≋
		Berth	King Bed	Queen Bed	Full Bed	Single Bed	Bunk Beds	Convertible Dinette Bed	Internal Kitchen	External Kitchen	Wet Bath	Internal Ensuite	External Shower Tent	Internal Dinette	Bluetooth Stereo	Included TV	Included Microwave	Included Fridge/Freezer	Manual Awning	Electric Awning	Full Annex	Included Solar Panels	Standard Air Con	Propane Furnace
SS	EXPLORER FF	**	•					•		•				•							•	•		
MPE	JACKSON FF	**	•					•		•			•	•							•	•		
CAI	ROBSON XTT	***		•	•			•		•			•	•	•						•	•		•
	XT12HR	ŤŤ		•						•	•		•	•	•	•				•		•	•	•
ERS	XT13	<b>ተ</b> ተ		•		•				•	•		•	•	•	•				•	•	•	•	•
RAIL	XT16HR EAST WEST	<b>ተ</b> ተ		•				•	•	•		•	•	•	•	•		•		•	•	•	•	•
/EL T	XT16HR FAMILY	<b>^</b>		•			•	•		•	•		•	•	•	•		•		•	•	•	•	•
TRAV	XT16HR ISLAND	<b>ተ</b> ተ		•				•	•	•		•	•	•	•	•		•		•	•	•	•	•
	XT17HRT	ŤŤŤŤ		•				•	•	•	•		•	•	•	•	•	•	•			•	•	•



www.mdcusa.com | 833-632-8721



LIFETIME WARRANTY

Lifetime structural chassis
and drawbar warranty



TIMKEN BEARINGS

Genuine TIMKEN or SKF
3000lbs rated parallel bearings



FACTOR 5 CHASSIS

Engineered and tested for the harshest conditions



MEGA HUB
12" electric drum brakes



STAINLESS STEEL KITCHEN
Hard-wearing stainless
steel kitchen



MDC MASTERCLASS

Product tutorial and handover videos



AUSTRALIAN OWNED AND OPERATED

Assembly facilities and showrooms nationwide

# **EXPLORER**FORWARD FOLD

As part of the new Expedition Series of pop up campers, the Explorer includes all of the best features you've come to expect from our camper trailers. Featuring a full sized kitchen, large living space, plenty of storage, as well as our outback proven independent trailing arm and suspension. Easy set up and comforts that will amaze you. The Explorer forward fold camper trailer is perfect for a young couple or small family, with plenty of storage, a large fridge slide, and dedicated pole storage. Strength and comfort in a great looking trailer will give you the confidence to escape with confidence as only MDC campers can.







King Bed Conve

Convertible External Kitchen







Full Annex

nnex Internal Dinette

Included Solar Panels











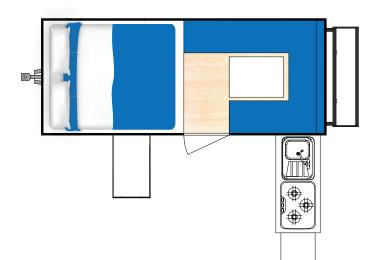






## EXPLORER MEASUREMENTS

TONGUE WEIGHT	APPROX. 335 LBS
GVWR	4409 LBS
CURB WEIGHT	APPROX. 2991 LBS
LENGTH (CLOSED)	17.02 FT (5.2 M)
HEIGHT (CLOSED)	4.9 FT (1.5 M)
WIDTH (CLOSED)	7.0 FT (2.1 M)







## JACKSON FORWARD FOLD

The Jackson Forward Fold is part of our Touring series of pop-up campers with style, elegance and features you won't believe for the price. With plenty of battery power, storage rack, water storage, and a full size kitchen with European appliances, the Jackson forward folding campers have all the quality you would expect from MDC USA. With years of real life research and development, engineering and design coupled with the experience of the MDC USA team have brought together all the ingredients for a camper that has all the features you want at a price you can afford. Don't let all the luxury fool you, this pop-up camper has a hot dipped galvanized steel chassis, fully and independent trailing arm suspension and protection in all the right places.









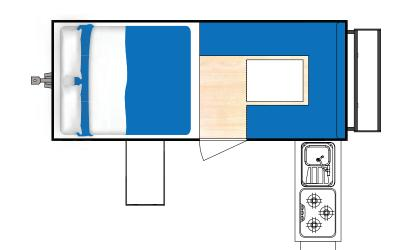






#### JACKSON MEASUREMENTS

TONGUE WEIGHT	APPROX. 460 LBS
GVWR	4409 LBS
CURB WEIGHT	APPROX. 3381 LBS
LENGTH (CLOSED)	17.3 FT (5.2 M)
HEIGHT (CLOSED)	5.2 FT (1.6 M)
WIDTH (CLOSED)	7.0 FT (2.1 M)









# **ROBSON XTT**

### **DUAL FOLD**

With living area space difficult to match with even the largest of travel trailers, the Robson XTT is space and luxury for a family of six without the high price. The spacious tent has plenty of head room for your taller family members and the center lounge area easily accommodate six people for meal time and converts to a king size sleeping area when the day is over. Plenty of integrated storage makes packing easy. The two beds are a double and queen with privacy screen at each end, with an excellent stainless steel kitchen, you're covered for taking all the necessities for life on the road.





Queen Bed and Double Bed

External Kitchen





External Ensuite

Included Solar

Propane Furnace





## "Before getting our camper we hardly went away. Now we go at least every few weeks and the kids love it!"







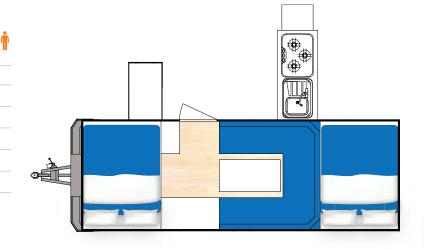






#### **ROBSON XTT MEASUREMENTS**

TONGUE WEIGHT	APPROX. 330 LBS
GVWR	5511 LBS
CURB WEIGHT	APPROX. 3866 LBS
LENGTH (CLOSED)	19.3 FT (5.8 M)
HEIGHT (CLOSED)	5.7 FT (1.7 M)
WIDTH (CLOSED)	8.0 FT (2.4 M)







13

# POP UP CAMPER SPECIFICATIONS

GENERAL	EXPLORER FF	JACKSON FF	ROBSON XTT
SLEEPS	5	5	6
MAIN BED	King	King	Queen
OTHER BED(S)	Convertible Lounge	Convertible Lounge	Double & Convertible Lounge
BODY CONSTRUCTION	Welded Zinc Galvanized Frame & Bonded Zinc Coated Panels	Welded Zinc Galvanized Frame & Bonded Zinc Coated Panels	Welded Zinc Galvanized Frame & Bonded Zinc Coated Panels

#### **WEIGHT & RATINGS**

DRY WEIGHT	3028 lbs	3455 lbs	3940 lbs
TONGUE WEIGHT	335 lbs	460 lbs	330 lbs
GVWR	4409 lbs	4409 lbs	5291 lbs

#### **DIMENSIONS**

SIZE CLOSED (TRAVEL SIZE)	17'1" L x 7' W x 4'9" H	17'5" L x 7' W x 5'2" H	19'3" L x 8'0" W x 5'7" H
TENT HEIGHT OPEN (HIGHEST POINT)	9'2"	10'3"	10'9"
ANNEX SIZE	15'1"x7'7"	15'5"x7'11"	16'x7'11"
ENSUITE TENT SIZE	None	3'11"x3'11"	3'11"x3'11"

#### **CHASSIS**

GALVANIZED STEEL HOT ROLL FRAME	•	•	•
HITCH / COUPLING	Poly Block Coupling	Poly Block Coupling	Cruisemaster™ DO35 hitch
10" SWING UP LOCKABLE JOCKEY WHEEL	•	•	•
ALUMINUM ALLOY WHEELS WITH GOODRIDE MUD TERRAIN TIRES & 2X SPARES	•	•	•
X-TRACK SUSPENSION WITH TOUGH TRAX SHOCK ABSORBERS	•	•	•
12" ELECTROMAGNETIC BRAKES WITH HANDBRAKE	•	•	•
4 X HEAVY DUTY LOCKABLE DROP DOWN STABILIZER LEGS	•	•	•

#### **MAJOR APPLIANCES**

HOT WATER SYSTEM	None	Portable External Water Heater	Country Comfort portable propane hot water unit		
FURNACE	None	None	Dometic DFSD 12111 Furnace (propane operated)		

#### **TENT & ANNEX**

SHERPA CLOSEWEAVE CANVAS TRAILER TENT WITH REMOVABLE TROPICAL ROOF	•	•	•
REMOVABLE CANVAS AWNING	•	•	•
FULL ANNEX (ENCLOSED ROOF, WALLS, FLOOR & DRAFT SKIRT)	•	•	•
GALVANISED STEEL TENT POLES	•	•	•







EXTERIOR	EXPLORER FF	JACKSON FF	ROBSON XTT
REMOVABLE STORAGE RACK	•	•	•
PROPANE TANK CAPACITY	1 x 20 lbs propane cylinder and holder	2 x 20 lbs propane cylinders and holders	2 x 20 lbs propane cylinders and holders
JERRY CAN HOLDER(S)	2 x 5 gal	2 x 5 gal	1 x 5 gal
FRESH WATER TANK CAPACITY	21 gal	31 gal	52 gal
12V ELECTRIC MARINE DIAPHRAGM PUMP	•	•	•
SLIDE OUT STAINLESS STEEL KITCHEN AND SINK WITH BURNER COOKTOP	•	•	•
MESH SCREEN STONE GUARD WITH FORWARD-FACING MUD FLAP PROTECTION	•	•	•
FRIDGE SLIDE	38" x 23" x 19"	44" x 23½" x 20"	31" x 20" x 22½" (right side) 36" x 20" x 22½" (left side)
EXTERNAL SHOWER WITH ENSUITE TENT		•	•
5 GAL PORTABLE TOILET	•	•	•

#### **ELECTRICAL & OUTLETS**

2 X 100AH LITHIUM IRON PHOSPHATE BATTERIES	•	•	•
SOLAR	1 x 50A Anderson Plug + 1 x 200W	1 x 50A Anderson Plug + 1 x 200W	1 x 135W
BATTERY MANAGEMENT	AIMS	BMPRO	BMPRO
INVERTER	None	None	AIMS Power 1500W Pure Sine Wave Inverter
LIGHTING (INTERNAL)	2 LED light strips	3 LED light strips	3 LED light strips
12V LED LIGHTING THROUGHOUT (EXTERNAL)	•	•	•
7 WAY TRAILER LIGHT CONNECTION PLUG	•	•	•
TOTAL POWER OUTLETS (INTERNAL) (240V, 12V & USB)	5x	4x	12x
TOTAL POWER OUTLETS (EXTERNAL) (240V, 12V & USB)	5x	11x	8x
STEREO HEAD UNIT AND SPEAKERS	•	•	•



# XT12HR

## **HARD ROOF**

The XT12HR is the perfect choice for travellers who prefer a premium compact off-road travel trailer with the same premium finish and feature packed design that MDC have become renown for. The XT12-HR offers luxury in places others can only dream of reaching. Featuring a compact design, full external kitchen and fridge slide & internal ensuite the XT12HR has it all in our most compact offroad travel trailer package to date.







External Kitchen

Internal and External Ensuite





Included Solar

Standard Air Con Propane Furnace







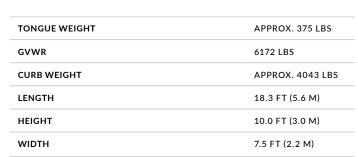


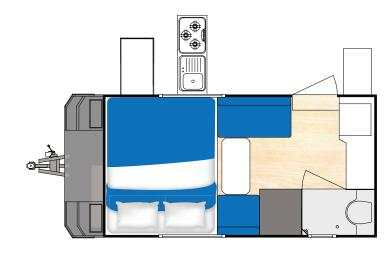






#### XT12HR **MEASUREMENTS**









## XT13 HYBRID

The all new XT13 is a great new model from MDC that achieves overlanding comfort for a small family of three. With a queen size bed and spacious east/ west front bunk, the XT13 is just the van you're looking for. This great looking travel trailer is light weight with a tare weight around 2 tonne. Built on the proven MDC chassis, the body is built with a welded aluminum frame and bonded composite panel making it extremely strong. There is no shortage of great features in the XT13 starting with an electric awning as standard, the awning can also be converted into an enclosed annex with the awning wall and floor kit that comes complimentary with the XT13.









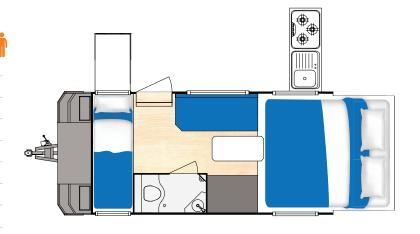






#### XT13 MEASUREMENTS









# XT16HR

### **RANGE**

Whether it's luxury camping for two or roomy comfort for a family of five, the XT16HR range has you covered.

Minimal setup requirements, combined with amazing standard features, and full off road capability, your travel options are endless from weekend getaways to touring the country.

With all the latest innovations such as electronic stability control, rear view cameras and lithium technology, the XT16HR range is your turnkey choice to off road adventure.









Internal and External Ensuit

l Included Solar ite Panels

Standard Air Con







## EAST WEST MEASUREMENTS



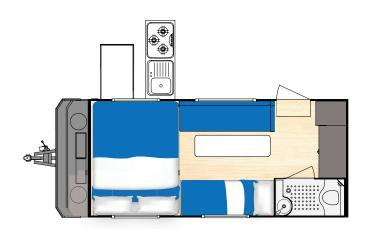
TONGUE WEIGHT	APPROX. 441 LBS
GVWR	6172 LBS
CURB WEIGHT	APPROX. 5115 LBS
LENGTH	21.7 FT (6.6 M)
HEIGHT	10.0 FT (3.0 M)
WIDTH	7.7 FT (2.3 M)



## FAMILY MEASUREMENTS



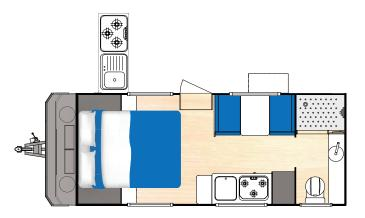
TONGUE WEIGHT	APPROX. 450 LBS
GVWR	6173 LBS
CURB WEIGHT	APPROX. 5147 LBS
LENGTH	21.7 FT (6.6 M)
HEIGHT	10.0 FT (3.0 M)
WIDTH	7.7 FT (2.3 M)



#### ISLAND MEASUREMENTS











21

## XT17HRT

### **HARD ROOF**

Tall and handsome, the XT17HRT is a flagship for overland touring in comfort.

Miles of space and features for off grid living have made this trailer an endlessly popular home away from home. Features like air conditioning, an internal shower and ensuite, and a kitchen both inside and out give you all the comforts of home. Be it at a holiday park or a thousand kilometres from city living.

The XT17HRT travel trailer is pushing the boundaries of comfort going one step further with a full height roof and overhead storage options.

















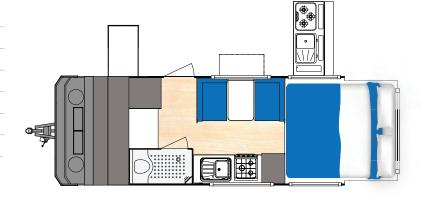




\*Overseas model shown

#### XT17HRT MEASUREMENTS

APPROX. 458 LBS
6613 LBS
APPROX. 5188 LBS
23.5 FT (7.1 M)
10.0 FT (3.0 M)
7.10 FT (2.2 M)







# OFFROAD TRAVEL TRAILER SPECIFICATIONS

GENERAL	XT12HR	XT13	XT16HR EAST WEST	XT16HR FAMILY	XT16HR ISLAND	XT17HRT
SLEEPS	2	3	3	5	3	3
BED	Queen	Queen	Queen	Queen	Queen	Queen
OTHER BED(S) CD = CONVERTIBLE DINETTE		Bunk	CD	2 x Bunks	CD	CD
ALUMINUM ALLOY BODY CONSTRUCTION	•	•	•	•	•	•

#### **WEIGHT & DIMENSIONS**

DRY WEIGHT	4108 lbs	4374 lbs	5354 lbs	5174 lbs	5254 lbs	6446 lbs
TONGUE WEIGHT	375 lbs	380 lbs	441 lbs	450 lbs	458 lbs	507 lbs
GVWR	6147 lbs	6147 lbs	6147 lbs	6147 lbs	6147 lbs	7716 lbs
SIZE (OPEN WITH A/C) UNITS IN FT (NOT INCLUDING ANNEX)	18'3" L 7',5" W 10'" H	21'2" L 7'5" W 10'4" H	21'6" L 7'7" W 10' H	21'6" L 7'7" W 10' H	22'1" L 7'7" W 10' H	25'2" L 7'10" W 10' H

#### **CHASSIS**

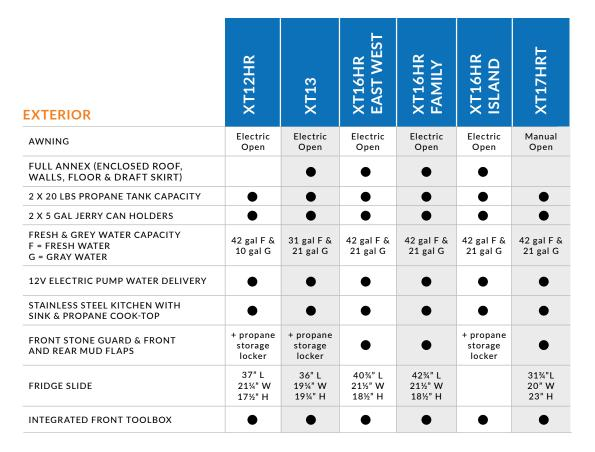
HOT ROLL GALVANIZED STEEL FRAME	•	•	•	•	•	•
CRUISEMASTER™ DO35 HITCH COUPLING	•	•	•	•	•	•
ALUMINUM ALLOY WHEELS WITH GOODRIDE MUD TERRAIN TIRES	•	•	•	•	•	•
X-TRACK SUSPENSION WITH TOUGH TRAX SHOCK ABSORBERS	•	•	•	•	•	•
12" ELECTROMAGNETIC BRAKES WITH BREAKAWAY SYSTEM	•	•	•	•	•	•
4X LOCKABLE STABILIZER LEGS	•	•	•	•	•	•

#### **MAJOR APPLIANCES**

DOMETIC PENGUIN AIR CONDITIONER	•	•	•	•	•	•
TRUMA AQUAGO COMFORT PLUS HOT WATER SYSTEM	•	•	•	•	•	•
DOMETIC DFSD 12111 FURNACE	•	•	•	•	•	•
MICROWAVE						•

#### **INTERIOR**

THETFORD CASSETTE TOILET	•	•	Dometic cassette toilet and plumbed sink	•	Dometic cassette toilet and plumbed sink	•
SHOWER (WET BATH)	+ wash sink	+ wash sink		+ wash sink		•
STAINLESS STEEL KITCHEN			•		•	•
FULL BATHROOM			•		•	



#### **ELECTRICAL & OUTLETS**

SOLAR	2 x 150W	3 x 100W	2 x 150W	2 x 150W	2 x 150W	2 x 150W
2 X 100AH LITHIUM IRON PHOSPHATE BATTERY	•	•	•	•	•	•
BMPRO BATTERY MANAGEMENT	•	•	•	•	•	•
AIMS 1500W PURE SINE WAVE INVERTER	•	•	•	•	•	•
12V LED INTERNAL LIGHTING THROUGHOUT	•	•	•	•	•	•
12V LED EXTERNAL LIGHTING THROUGHOUT	•	•	•	•	•	•
7-WAY TRAILER CONNECTOR (SAE J2863 TYPE) & 1 X 50A ANDERSON PLUG	•	•	•	•	•	•
POWER OUTLETS INTERNAL (12V, USB, DOUBLE 110V)	7x	5x	9x	10x	15x	10x & 1 x TV outlet
POWER OUTLETS EXTERNAL (12V & ANDERSON)	4x	3x	4x	4x	2x	4x & 1 x 110V
STEREO HEAD UNIT WITH INTERNAL & EXTERNAL SPEAKERS	•	•	•	•	•	•
LED TV	19"	19"	19"	19"	19"	24"





#### **BUENA PARK**

8420 Kass Dr. Buena Park, CA. 90621

#### **PHOENIX**

3908 East Broadway Rd. Suite 100, Phoenix, AZ. 85040

#### **SALT LAKE CITY**

1920 N 2200 W. Suite 4 Salt Lake City, UT. 84116

#### **COLORADO SPRINGS**

5706 S. Carefree Circle Colorado Springs, CO 80917

#### **OUR TRUSTED BRANDS**

CRUISE MASTER TIMKEN **THETF**RD **GOODRIDE** truma **^>** DOMETIC NAHVA **ℂAMEC**° **WFCO** FURRION Caframo. PENTAIR









www.mdcusa.com | 833-MDC-USA1 (833-632-8721)









Market Direct Group Pty Ltd makes every effort to maintain the accuracy and quality of the information provided in this catalogue. However, Market Direct Group Pty Ltd cannot guarantee and assumes no legal liability or responsibility for the accuracy or completeness of the information provided. The information contained in this catalogue is for general guidance only. You should neither act, nor refrain from action, on the basis of any such information. You should take appropriate professional advice on your particular circumstances because the application of our equipment may vary depending on particular circumstances.