SUMMER / AUTUMN 2022 EDITION



Escape with confidence **INTRODUCING THE XT17HRT TRAVEL TRAILER**

Copyright © 2022 MDC Camper and Caravans Inc. All rights reserved.

www.mdcusa.com





BUILT TOUGH For the U.S.A

Welcome to MDC Camper Trailers And Offroad Caravan

Established in 2005, MDC has grown to be one of Australia's largest manufacturers of off-road trailers. With more than 30,000 units traveling throughout Australia's toughest outback, beaches and highlands. MDC has the experience to build trailers to last.

A proud family owned business, we take pride in having 3 showrooms across the United States with our U.S based production facilities delivering quality products at affordable prices.

At MDC we live and breathe the outdoor lifestyle and continue that passion with our research and development. Our senior management, staff and their families regularly undertake R&D trips across some of Australia's and America's toughest terrain, punishing and testing the products to ensure you get the most reliable trailer possible.

Only quality materials go into building MDC products. These are supported by strategic partnerships with quality appliance manufacturers. Dometic, Smev and Truma are just some of the quality brands you will find in an MDC trailer.

Find out for yourself why owning an MDC trailer means you can"Escape With Confidence."





Designer and manufacturer of power supplies, controls, monitors and multiple systems for RVs.

HISTORY AND EXPERIENCE

BMPRO has its genesis from a business with a rich 50-year history in developing custom designed power management platforms. With design and manufacturing facilities in Melbourne, Australia, BMPRO has over 150,000 systems installed across various combinations of power management, control and monitoring systems in the RV industry worldwide. BMPRO currently supplies the majority of all substantial RV manufacturers in Australia and U.S.

INNOVATION

Many of the systems available now are very new to the RV market. Our R&D department houses leading edge technology with highly trained and experienced automotive and electronic engineers who use the latest design tools to create unique solutions.

BMPRO is one of the pioneers using digital platforms in RVs with one of the world's largest install bases of smart power management systems. We continue to research the latest trends and combined with extensive research within the RV consumer market we provide ideas and products which are at the forefront of making the RV users experience during their vacation free of any unnecessary drama.







VIDEO HINTS, TIPS AND TRICKS

Knowledge is power and MDC gives you the power with the MDC Masterclass series. An extensive video library presented by our very own Steve Zammit full of useful information to make owning an MDC trailer a rewarding and hassle free experience.

Maintenance tips, preparing for your overland adventure and doing it all safely is covered by Steve's presentations, built from knowledge gained through decades of camping, 4x4 and overland adventures.

Rewarding viewing for those new to overland and seasoned travelers alike, head across to our YouTube channel and check it out.



Scan the QR code to view our Masterclass tutorials

CONTENTS

Industry membership Info04

MDC POP-UP CAMPERS

Explorer Forward Fold	05
Jackson Forward Fold	06
Robson XTT Dual Fold	07

AUSRV TRAVEL TRAILER

AusRV	X15	

MDC TRAVEL TRAILERS

XT12HR	
XT13	11
XT16HR Family	12
XT16HR Island	13
XT16HR East West	14
XT17HRT	15



INDUSTRY MEMBERSHIPS



RV INDUSTRY ASSOCIATION (RVIA)

MDC Campers and Caravans Inc are proud members of the RVIA. This membership demonstrates our compliance to the RV standards adopted by the Association.

Further more, it represents our pledge to meet the Association's membership conditions, which include being subject to regular, periodic compliance audits by RVIA standards inspectors, who monitor and provide education on thousands of requirements impacting electrical, plumbing, heating, fire and life safety systems and construction meeting U.S. Federal Safety Standards and exceeding them.

The presence of the RV Industry Association seal on our units demonstrates our commitment to the industry, moreover, most public and private campgrounds in the United States require that RVs have an affixed standards seal to obtain entry.



NATIONAL ASSOCIATION OF TRAILER MANUFACTURERS (NATM)

MDC Campers and Caravans Inc are proud to be committed to building trailers that comply with Federal Motor Vehicle Safety Standards. By completing NATM's Compliance Verification Program, our customers can be assured that they're buying a trailer built with safety in mind.

The NATM Compliance Decal affixed to the frame of all MDC USA's Trailers demonstrates that they have successfully passed the biennial safety compliance consultation as a part of NATM's Compliance Verification Program.



PACIFIC WEST ASSOCIATES (PWA)

833-632-8721

.mdcusa.com

MDC Campers and Caravans Inc are certified to comply with the Recreational Vehicle Standard (NFPA1192) and the relevant National Electric Codes by PWA. As part of this certification, MDC is subject to strict on-going inspection and monitoring of quality assurance functions to ensure compliance.



TOUGH TRAX shock absorbers were chosen after a year of vigorous MDC stress testing shock absorbers from numerous industry suppliers.



THE FACTOR 5 CHASSIS is tested and proven using "Finite Element Analysis" (FEA) to the relevant engineering standards.

There are essentially 5 factors involved in the testing/ validation of our chassis to give you peace of mind that every pop-up trailer or travel trailer is up to tackling even the harshest off-grid conditions.

POWERED BY





THETF





ŤŤiii

GENERAL SPECIFICATIONS		
BERTH	5	
BED	King size high-density foam mattress and convertible lounge	
MATTRESS SIZE	78.75" x 64.5" x 3"	
BODY CONSTRUCTION	Steel	
DIMENSIONS		
SIZE (OPEN)	17' x 7' x 9'2"	
SIZE (CLOSED)	17' x 7' x 4'6"	
TENT HEIGHT OPEN (HIGHEST POINT)	10'2"	
ANNEX SIZE	15'1" x 7'7"	
WEIGHTS & RATINGS		
DRY WEIGHT	3028 lbs	
TONGUE WEIGHT	335 lbs	
GVRW	4409 lbs	
TENT & ANNEX		
TENT	MDC integrated trailer tent with genuine SBS zippers, double stitching and reinforced, gusseted windows and protective seam tape on roof and awning + removable tropical roof. Offers up to 237sqft of living space between the main tent and fully enclosed annex	
CANVAS	16oz Sherpa Closeweave canvas with double stitching	
CANVAS COLOR	Khaki/sand	
WINDOWS	Zippered with mosquito netting	
AWNING	Velcro and zip-on removable canvas awning across full length of main tent	
ANNEX	Full annex, enclosed roof, walls, floor and draft skirt	
POLES	Galvanized steel poles	
CHASSIS		
FRAME	Hot dipped galvanized steel	
HITCH / COUPLING	DOT rated poly block offroad hitch	
JOCKEY WHEEL	10" swing up and lockable	
WHEELS & TIRES	16" x 7.5" alloy wheels and 265/75R16 M/T tires + 2 spare tires	
SUSPENSION	Independent traileing arm with dual shock absorbers and coil spring	
BRAKES	12" electric drum with manual hand brake and brake away system	
STABILIZER LEGS	4 x heavy duty lockable and adjustable drop-down	

EXTERIOR	
ROOF RACK	Included
PROPANE TANK CAPACITY	20 lbs propane cylinder and holder
JERRY CAN HOLDERS	2 x 5 gallons jerry can holders
WATER TANK	21 gallons water tank
WATER DELIVERY	12v pump
KITCHEN CONSTRUCTION (EXTERNAL)	Slide out stainless steel kitchen top and sink with 3 burner propane cook-top
STONE PROTECTION	Front mesh stone guard including front/rear mud-flaps
FRIDGE SLIDE	38" x 23" x 19"
ELECTRICAL	
BATTERY	100ah AGMs
LIGHTING INTERNAL	2 LED light strips
LIGHTING EXTERNAL	12V LED lighting throughout
LIGHT CONNECTION PLUG	Seven way round tow vehicle connector
POWER OUTLETS INTERNAL	3 x 12V accessory sockets 5V dual USB charging ports
POWER OUTLETS EXTERNAL	3 x 12V accessory sockets 2 x Anderson plugs



JACKSON HIGHSIDE

ŤŤŕŕŕ

GENERAL SPECIFICATIONS			
BERTH	5		
BED	King size high-density foam mattress and convertible lounge		
MATTRESS SIZE	77" x 64.5" x 4"		
BODY CONSTRUCTION	Steel		
DIMENSIONS			
SIZE (OPEN)	17'6" x 7' x 10'2"		
SIZE (CLOSED)	17'6" x 7' x 5'2"		
TENT HEIGHT OPEN (HIGHEST POINT)	10'6"		
ANNEX SIZE	15'5" x 7'11"		
WET BATH TENT SIZE	3'11" x 3'11"		
WEIGHTS & RATINGS			
DRY WEIGHT	3455 lbs		
TONGUE WEIGHT	460 lbs		
GVRW	4409 lbs		
TENT & ANNEX	TENT & ANNEX		
TENT	MDC integrated trailer tent with genuine SBS zippers, double stitching and reinforced, gusseted windows and protective seam tape on roof and awning + removable tropical roof. Offers up to 237sqf of living space between the main tent and fully enclosed annex		
CANVAS	16oz Sherpa Closeweave canvas with double stitching		
CANVAS COLOR	Khaki/sand		
WINDOWS	Zippered with mosquito netting		
AWNING	Velcro and zip-on removable canvas awning across full length of main tent		
ANNEX	Full annex, enclosed roof, walls, floor and draft skirt		
POLES	Full annex, enclosed roof, walls, floor and draft skirt		
CHASSIS			
FRAME	Hot dipped galvanized steel		
HITCH / COUPLING	DOT rated ply block offroad hitch		
JOCKEY WHEEL	10" swing up and lockable		
WHEELS & TIRES	16" x 7.5" alloy wheels and 265/75R16 M/T tires + 2 spare tires		
SUSPENSION	Independent traileing arm with dual shock absorbers and coil spring		
BRAKES	12" electric drum with manual hand brake and brake away system		
STABILIZER LEGS	4 x heavy duty lockable and adjustable drop-down		





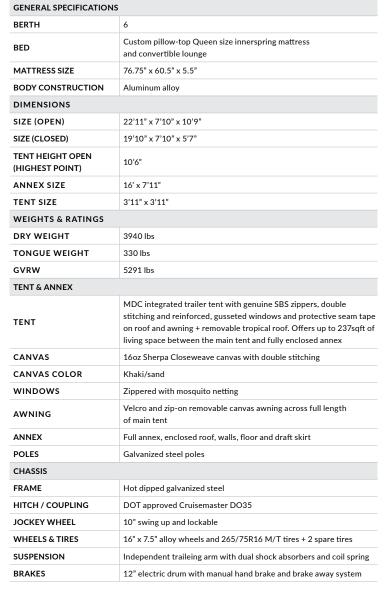
EXTERIOR		
ROOF RACK	Included	
PROPANE TANK CAPACITY	2 x 20 lbs propane cylinders and holders	
JERRY CAN HOLDERS	2 x 5 gallons jerry can holders	
WATER TANK	31 gallons water tank	
WATER DELIVERY	12v pump	
KITCHEN CONSTRUCTION (EXTERNAL)	Slide out stainless steel kitchen top and sink with 3 burner propane cook-top	
STONE PROTECTION	Front mesh stone guard including front/rear mud-flaps	
FRIDGE SLIDE	44" x 23.5" x 20"	
MAJOR APPLIANCES		
HOT WATER SYSTEM	Portable LPG gas instant (1.58 gallons per minute)	
ELECTRICAL		
SOLAR	200W portable solar panel	
BATTERY	2 x 100ah lithium	
BATTERY MANAGEMENT	BMPRO	
LIGHTING INTERNAL	3 LED light strips	
LIGHTING EXTERNAL	12V LED lighting throughout	
LIGHT CONNECTION PLUG	3 LED light strips	
POWER OUTLETS INTERNAL	2 x 12V accessory sockets 2 x 120V	
POWER OUTLETS EXTERNAL	2 x Anderson plugs 9 x 12V accessory sockets	
SOUND SYSTEM	Stereo head unit and speakers	





ROBSON XTT

ŤŤŕŕŕ



EXTERIOR	
ROOF RACK	Included
PROPANE TANK CAPACITY	2 x 20 lbs propane cylinders and holders
JERRY CAN HOLDERS	2 x 5 gallons jerry can holders
WATER TANKS	31 gallons and 21 gallons water tanks = 52 gallons total
WATER DELIVERY	12v pump
KITCHEN CONSTRUCTION (EXTERNAL)	Slide out stainless steel kitchen top and sink with 3 burner propane cook-top
STONE PROTECTION	Front mesh stone guard including front/rear mud-flaps
FRIDGE SLIDE	31" x 20" x 22.5" (right side) 36" x 20" x 22.5" (left side)
SHOWER TENT	Side mounted wet bath tent
MAJOR APPLIANCES	
HOT WATER SYSTEM	Portable LPG gas instant (1.58 gallons per minute)
FURNACE	Propane furnace
ELECTRICAL	
SOLAR	200W portable solar panel
BATTERY	2 x 100ah lithium
BATTERY MANAGEMENT	BMPRO
INVERTER	Aims Power 1500 watt Pure Sine Wave Inverter
LIGHTING INTERNAL	3 LED light strips
LIGHTING EXTERNAL	12V LED lighting throughout
LIGHT CONNECTION PLUG	Seven way round tow vehicle connector
POWER OUTLETS INTERNAL	12V accessory socket 5V dual USB charging port 2 x 120V
POWER OUTLETS EXTERNAL	3 x Anderson plugs 7 x 12V accessory sockets
SOUND SYSTEM	Stereo head unit and speakers
ти	19" TV



TOUGH



BMPRO



HELLO, WE'RE AUSRV

Originating in Brisbane Australia, AUSRV have been building quality overlanding hybrid travel trailers and pop-up campers for many years. Family owned and operated, owners and staff share the overland and outdoor passion you have and are proud to present the result of our hard work to the US.

Still based in Brisbane, our trailers are available through our dealer network and showrooms in the US. Our years of overlanding Australia through the outback deserts, remote ranges and coastal areas have refined the product to be ready for action in the US.



Built strong with aluminum body frame and alloy composite panel skin, your new AUSRV is designed and assembled using the latest in bonding technology removing the need for mechanical fasteners. The result is a more appealing finish, higher resistance to water ingress and corrosion, and above all a higher strength and rigidity that has come from experience, research and development by the AUSRV team.



Our partnerships with premium appliance manufacturers maintains our demand for quality throughout the product. Partnerships with Dometic, Truma, Thetford, BMPRO and many others ensures a high standard of finish and reliability that is required for staying off-grid for longer periods.



To keep you moving and provide support, a dedicated customer service team is ready to take your call to assist in any way they can. Technical advice, warranty claims and spare parts are just a phone call away so if you're ready to overland in style, comfort and have a team ready to make sure your experience is a great one, choose AUSRV as your next home away from home and see why tens of thousands of Aussie travelers choose AUSRV.









STAY UP TO DATE VISIT OUR SOCIAL MEDIA







facebook.com/ausrvusa

X15

585

ŤŤŧŧ

A IJ HYBRID OVERLAND TRAVEL TRAILER

RICHER

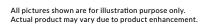
65

USRV

GENERAL SPECIFICATIONS		
BERTH	4	
BEDS	Custom pillow-top King size innerspring mattress 2 x custom pillow-top innerspring bunks (top long single and bottom queen)	
MATTRESS SIZE	Main - 78" x 70" Top Bunk - 79" x 28" Bottom Bunk - 79" x 42"	
BODY CONSTRUCTION	Aluminum composite panel fully welded frame and chassis	
DIMENSIONS		
SIZE (OPEN WITH A/C)	23'4" x 7'5.5" x 9'1"	
SIZE (CLOSED WITH A/C)	21'8" x 7'5.5" x 8'6.5"	
WEIGHTS & RATINGS		
DRY WEIGHT	5354 lbs	
TONGUE WEIGHT	450 lbs	
GVRW	6147 lbs	
CHASSIS		
FRAME	Hot dipped galvanized steel	
HITCH / COUPLING	DOT approved Cruisemaster DO35	
JOCKEY WHEEL	ARK XO500	
WHEELS & TIRES	16" x 7.5" alloy wheels with 265/75R16 M/T tires + 2 spare tires	
SUSPENSION	Independent trailing arm with dual shock absorbers and coil spring	
BRAKES	12" electric drum with manual hand brake and brake away system	
STABILIZER LEGS	4 x heavy duty lockable and adjustable drop down	
EXTERIOR		
AWNING	13' wide, 12V electric open/close	
ANNEX	Removable walls, floors, and draft skirt that are detachable with a zipper and/or Velcro	
PROPANE TANK CAPACITY	2 x 20 lbs propane cylinders and holders	
WATER TANKS	2 x 31 gallons fresh water tanks = 62 gallons total 21 gallons grey water tank	

WATER DELIVERY	12v electric pump
KITCHEN CONSTRUCTION (INTERNAL)	Stainless steel sink and 2 burner cook-top
KITCHEN CONSTRUCTION (EXTERNAL)	Stainless steel sink and 3 burner cook-top
STONE PROTECTION	Front/rear mud-flaps
FRIDGE SLIDE	41.25" x 20.75 x 19.5"
TOOLBOX	Front toolbox included
ELECTRIC STEP	Included
INTERIOR	
SHOWER (WET BATH)	Wet bath with cassette toilet
MAJOR APPLIANCES	
AIR CONDITIONER	Dometic High Efficiency Penguin II with heat strip
HOT WATER SYSTEM	Truma Aquago Comfort
ELECTRICAL	
SOLAR	3 x 100W solar panels
BATTERY	2 x 100ah lithium
BATTERY MANAGEMENT	BMPRO
INVERTER	Aims Power 1500 watt Pure Sine Wave Inverter
LIGHTING INTERNAL	12V LED lighting throughout
LIGHTING EXTERNAL	12V LED lighting throughout
LIGHT CONNECTION PLUG	Seven way round tow vehicle connector
POWER OUTLETS INTERNAL	6 x 12V accessory sockets 4 x 5V dual USB charging ports 3 x 120V
POWER OUTLETS EXTERNAL	Anderson plug 2 x 12V accessory sockets 120V
SOUND SYSTEM	Stereo head unit with internal and external speakers
тν	19" TV

as







XT12HR HARD ROOF TRAVEL TRAILER

-

XTIZ.



CAMPERS & CARAVANS

MDC



GENERAL SPECIFICATIONS		
BERTH	2	
BED	Custom pillow-top Queen size innerspring mattress	
MATTRESS SIZE	78.75" x 67" x 7.75"	
BODY CONSTRUCTION	Aluminum composite panel fully welded frame	
DIMENSIONS		
SIZE (OPEN WITH A/C)	18'3" x 18'2" x 9'10"	
SIZE (CLOSED WITH A/C)	18'3" x 7'6" x 9'10"	
WEIGHTS & RATINGS		
DRY WEIGHT	4108 lbs	
TONGUE WEIGHT	375 lbs	
GVRW	6147 lbs	
CHASSIS		
FRAME	Hot dipped galvanized steel	
HITCH / COUPLING	DOT approved Cruisemaster DO35	
JOCKEY WHEEL	10" swing up and lockable	
WHEELS & TIRES	16" x 7.5" alloy wheels with 265/75R16 M/T tires + spare tire	
SUSPENSION	Independent trailing arm with dual shock absorbers and coil spring	
BRAKES	12" electric drum with manual hand brake and brake away system	
STABILIZER LEGS	4 x heavy duty lockable and adjustable drop down	
EXTERIOR		
AWNING	9' wide, 12v electric open/close	
PROPANE TANK CAPACITY	2 x 20 lbs propane cylinders and holders	
JERRY CAN HOLDERS	2 x 5 gallons jerry can holders	
WATER TANKS	2 x 21 gallons fresh water tanks = 42 gallons total 10 gallons gray water tank	
WATER DELIVERY	12v electric pump	
KITCHEN CONSTRUCTION (EXTERNAL)	Stainless steel kitchen with 3 burner propane cook-top, stainless steel sink, washboard and hot/cold water	
STONE PROTECTION	Front stone guard including front/rear mud-flaps	
FRIDGE SLIDE	37" x 21.25" x 17.5"	
TOOLBOX	Front toolbox included	
INTERIOR		
SHOWER (WET BATH)	Wet bath with cassette toilet	

MAJOR APPLIANCES	
AIR CONDITIONER	Dometic High Efficiency Penguin II
HOT WATER SYSTEM	Truma Aquago Comfort Plus
FURNACE	Dometic DFSD 12111 Furnace
ELECTRICAL	
SOLAR	2 x 150W solar panels
BATTERY	2 x 100ah lithium
BATTERY MANAGEMENT	BMPRO
INVERTER	Aims Power 1500 watt Pure Sine Wave Inverter
LIGHTING INTERNAL	12V LED lighting throughout
LIGHTING EXTERNAL	12V LED lighting throughout
LIGHT CONNECTION PLUG	Seven way round tow vehicle connector
POWER OUTLETS INTERNAL	2 x 12V accessory sockets 2 x 5V dual USB charging ports 3 x 120V
POWER OUTLETS EXTERNAL	2 x Anderson plugs 2 x 12V accessory sockets
SOUND SYSTEM	Stereo head unit with internal and external speakers
тν	19" TV







XT13 HYBRID TRAVEL TRAILER

MOC

TI

GENERAL SPECIFICATIONS	GENERAL SPECIFICATIONS	
BERTH	3	
BEDS	Custom pillow-top Queen size innerspring mattress Single high-density foam front bunk	
MATTRESS SIZE	80" x 67" x 7"	
BODY CONSTRUCTION	Aluminum composite panel fully welded frame	
DIMENSIONS		
SIZE (OPEN WITH A/C)	21'2" x 17'4" x 10'1"	
SIZE (CLOSED WITH A/C)	19'5" x 7'6" x 8'6"	
WEIGHTS & RATINGS		
DRY WEIGHT	4374 lbs	
TONGUE WEIGHT	380 lbs	
GVRW	6147 lbs	
CHASSIS		
FRAME	Hot dipped galvanized steel	
HITCH / COUPLING	DOT approved Cruisemaster DO35	
JOCKEY WHEEL	10" swing up and lockable	
WHEELS & TIRES	16" x 7.5" alloy wheels with 265/75R16 M/T tires + 2 spare tires	
SUSPENSION	Independent trailing arm with dual shock absorbers and coil spring	
BRAKES	12" electric drum with manual hand brake and brake away system	
STABILIZER LEGS	4 x heavy duty lockable and adjustable drop down	
EXTERIOR		
AWNING	12' wide, 12V electric open/close	
ANNEX	Removable walls, floors, and draft skirt that are detachable with a zipper and/or Velcro	
PROPANE TANK CAPACITY	2 x 20 lbs propane cylinders and holders	
JERRY CAN HOLDERS	2 x 5 gallons jerry can holders	
WATER TANKS	31 gallons fresh water tank 21 gallons gray water tank	
WATER DELIVERY	12v electric pump	
KITCHEN CONSTRUCTION (EXTERNAL)	Stainless steel kitchen with sink and 3 burner propane cook-top	
STONE PROTECTION	Front stone guard including front/rear mud-flaps	
FRIDGE SLIDE	36" x 19.25" x 19.25"	
TOOLBOX	Front toolbox included	

	-
	. *
K	
and the	1



INTERIOR	
SHOWER (WET BATH)	Wet bath with cassette toilet
MAJOR APPLIANCES	
AIR CONDITIONER	Dometic High Efficiency Penguin II
HOT WATER SYSTEM	Truma Aquago Comfort Plus
FURNACE	Dometic DFSD 12111 Furnace
ELECTRICAL	
SOLAR	3 x 100W solar panels
BATTERY	2 x 100ah lithium
BATTERY MANAGEMENT	BMPRO
INVERTER	Aims Power 1500 watt Pure Sine Wave Inverter
LIGHTING INTERNAL	12V LED lighting throughout
LIGHTING EXTERNAL	12V LED lighting throughout
LIGHT CONNECTION PLUG	Seven way round tow vehicle connector
POWER OUTLETS INTERNAL	2 x 12V accessory sockets 5V dual USB charging port 2 x 120V
POWER OUTLETS EXTERNAL	2 x Anderson plugs 12V accessory socket
SOUND SYSTEM	Stereo head unit with internal and external speakers
ти	19" TV

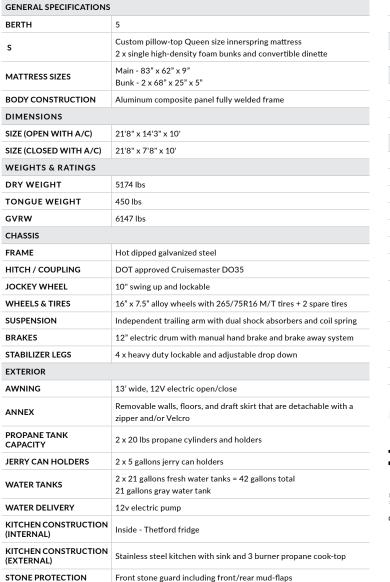


FACTOR CHASSIS





XT16HR FAMILY



FRIDGE SLIDE	42.75" x 21.5" x 18.5"
TOOLBOX	Front toolbox included
INTERIOR	
SHOWER (WET BATH)	Wet bath with cassette toilet
MAJOR APPLIANCES	
AIR CONDITIONER	Dometic High Efficiency Penguin II
HOT WATER SYSTEM	Truma Aquago Comfort Plus
FURNACE	Dometic DFSD 12111 Furnace
ELECTRICAL	
SOLAR	2 x 150W solar panels
BATTERY	2 x 100ah lithium
BATTERY MANAGEMENT	BMPRO
INVERTER	Aims Power 1500 watt Pure Sine Wave Inverter
LIGHTING INTERNAL	12V LED lighting throughout
LIGHTING EXTERNAL	12V LED lighting throughout
LIGHT CONNECTION PLUG	Seven way round tow vehicle connector
POWER OUTLETS INTERNAL	3 x 12V accessory sockets 2 x 5V dual USB charging ports 5 x 120V
POWER OUTLETS EXTERNAL	Anderson plug 12V accessory socket
SOUND SYSTEM	Stereo head unit with internal and external speakers
TV	19" TV







XT16HR ISLAND

XT15 2

GENERAL SPECIFICATIONS BERTH 3 Custom pillow-top Queen size innerspring mattress RED and convertible dinette MATTRESS SIZE 79" x 58" x 9" BODY CONSTRUCTION Aluminum composite panel fully welded frame DIMENSIONS SIZE (OPEN WITH A/C) 22'2" x 14'3" x 10' SIZE (CLOSED WITH A/C) 22'2" x 7'8" x 10' WEIGHTS & RATINGS DRY WEIGHT 5254 lbs TONGUE WEIGHT 458 lbs GVRW 6147 lbs CHASSIS FRAME Hot dipped galvanized steel HITCH / COUPLING DOT approved Cruisemaster DO35 JOCKEY WHEEL 10" swing up and lockable WHEELS & TIRES 16" x 7.5" alloy wheels with 265/75R16 M/T tires + 2 spare tires SUSPENSION Independent trailing arm with dual shock absorbers and coil spring BRAKES 12" electric drum with manual hand brake and brake away system STABILIZER LEGS 4 x heavy duty lockable and adjustable drop down EXTERIOR AWNING 13' wide, 12V electric open/close Removable walls, floors, and draft skirt that are detachable with a ANNEX zipper and/or Velcro PROPANE TANK 2 x 20 lbs propane cylinders and holders CAPACITY JERRY CAN HOLDERS 2 x 5 gallons jerry can holders 2 x 21 gallons fresh water tanks = 42 gallons total WATER TANKS 21 gallons gray water tank WATER DELIVERY 12v electric pump KITCHEN CONSTRUCTION Refrigerator, cook-top/oven combination and range hood (INTERNAL) **KITCHEN CONSTRUCTION** Stainless steel kitchen with sink and 3 burner propane cook-top (EXTERNAL) STONE PROTECTION Front stone guard including front/rear mud-flaps TOOI BOX Front toolbox included

INTERIOR	
TOILET / BATHROOM	Separate cassette toilet, shower, and sink
MAJOR APPLIANCES	
AIR CONDITIONER	Dometic High Efficiency Penguin II
HOT WATER SYSTEM	Truma Aquago Comfort Plus
FURNACE	Dometic DFSD 12111 Furnace
ELECTRICAL	
SOLAR	2 x 150W solar panels
BATTERY	2 x 100ah lithium
BATTERY MANAGEMENT	BMPRO
INVERTER	Aims Power 1500 watt Pure Sine Wave Inverter
LIGHTING INTERNAL	12V LED lighting throughout
LIGHTING EXTERNAL	12V LED lighting throughout
LIGHT CONNECTION PLUG	Seven way round tow vehicle connector
POWER OUTLETS INTERNAL	5 x 12V accessory sockets 4 x 5V dual USB charging ports 6 x 120V
POWER OUTLETS EXTERNAL	Anderson plug 12V accessory socket
SOUND SYSTEM	Stereo head unit with internal and external speakers
тv	19" TV



BMPRO





XTIE AST WEST

XT16HR EAST WEST

İİ





BERTH	3
BED	Custom pillow-top Queen size innerspring mattress and convertible dinette
MATTRESS SIZE	83" x 62" x 9"
BODY CONSTRUCTION	Aluminum composite panel fully welded frame
DIMENSIONS	
SIZE (OPEN WITH A/C)	21'8" x 14'3" x 10'
SIZE (CLOSED WITH A/C)	21'8" x 7'8" x 10'
WEIGHTS & RATINGS	
DRY WEIGHT	5354 lbs
TONGUE WEIGHT	441 lbs
GVRW	6147 lbs
CHASSIS	
FRAME	Hot dipped galvanized steel
HITCH / COUPLING	DOT approved Cruisemaster DO35
JOCKEY WHEEL	10" swing up and lockable
WHEELS & TIRES	16" x 7.5" alloy wheels with 265/75R16 M/T tires + 2 spare tires
SUSPENSION	Independent trailing arm with dual shock absorbers and coil spring
BRAKES	12" electric drum with manual hand brake and brake away system
STABILIZER LEGS	4 x heavy duty lockable and adjustable drop down
EXTERIOR	
AWNING	13' wide, 12V electric open/close
ANNEX	Removable walls, floors, and draft skirt that are detachable with a zipper and/or Velcro
PROPANE TANK CAPACITY	2 x 20 lbs propane cylinders and holders
JERRY CAN HOLDERS	2 x 5 gallons jerry can holders
WATER TANKS	2 x 21 gallons fresh water tanks = 42 gallons total 21 gallons gray water tank
WATER DELIVERY	12v electric pump
KITCHEN CONSTRUCTION (INTERNAL)	Refrigerator, cook-top/oven combination and range hood
KITCHEN CONSTRUCTION (EXTERNAL)	Stainless steel kitchen with sink and 3 burner propane cook-top
STONE PROTECTION	Front stone guard including front/rear mud-flaps
FRIDGE SLIDE	40.75" x 21.5" x 18.5"
TOOLBOX	Front toolbox included

INTERIOR	
TOILET / BATHROOM	Separate cassette toilet, shower, and sink
MAJOR APPLIANCES	
AIR CONDITIONER	Dometic High Efficiency Penguin II
HOT WATER SYSTEM	Truma Aquago Comfort Plus
FURNACE	Dometic DFSD 12111 Furnace
ELECTRICAL	
SOLAR	2 x 150W solar panels
BATTERY	2 x 100ah lithium
BATTERY MANAGEMENT	BMPRO
INVERTER	Aims Power 1500 watt Pure Sine Wave Inverter
LIGHTING INTERNAL	12V LED lighting throughout
LIGHTING EXTERNAL	12V LED lighting throughout
LIGHT CONNECTION PLUG	Seven way round tow vehicle connector
POWER OUTLETS INTERNAL	3 x 12V accessory sockets 2 x 5V dual USB charging ports 4 x 120V
POWER OUTLETS EXTERNAL	2 x Anderson plugs 2 x 12V accessory sockets
SOUND SYSTEM	Stereo head unit with internal and external speakers
ти	19" TV





BMPRO



XT17HRT HARD ROOF TRAVEL TRAILER



XT17HRT

.

ISUZL



GENERAL SPECIFICATIONS	
BERTH	3
BED	Custom pillow-top King size innerspring mattress and convertible dinette
MATTRESS SIZE	78.55" x 67" x 8"
BODY CONSTRUCTION	Aluminum composite panel fully welded frame
DIMENSIONS	
SIZE (OPEN WITH A/C)	25'2" x 18' x 10
SIZE (CLOSED WITH A/C)	23'5" x 7'10.5" x 10'
WEIGHTS & RATINGS	
DRY WEIGHT	6446 lbs
TONGUE WEIGHT	507 lbs
GVRW	7716 lbs
CHASSIS	
FRAME	Hot dipped galvanized steel
HITCH / COUPLING	DOT approved Cruisemaster DO45
JOCKEY WHEEL	10" swing up and lockable
WHEELS & TIRES	16" x 7.5" alloy wheels with 265/75R16 M/T tires + 2 spare tires
SUSPENSION	Independent trailing arm with dual shock absorbers and coil spring
BRAKES	12" electric drum with manual hand brake and brake away system
STABILIZER LEGS	4 x heavy duty lockable and adjustable drop down
EXTERIOR	
AWNING	13' wide fold out
PROPANE TANK CAPACITY	2 x 20 lbs propane cylinders and holders
JERRY CAN HOLDERS	2 x 5 gallons jerry can holders
WATER TANKS	2 x 21 gallons fresh water tanks = 42 gallons total 21 gallons gray water tank
WATER DELIVERY	12v electric pump
KITCHEN CONSTRUCTION (INTERNAL)	Refrigerator, cook-top/oven combination, range hood and microwave
KITCHEN CONSTRUCTION (EXTERNAL)	Stainless steel kitchen with sink and 3 burner propane cook-top
STONE PROTECTION	Front stone guard including front/rear mud-flaps
FRIDGE SLIDE	31.75" x 20" x 23"
TOOLBOX	Front toolbox included

INTERIOR	
SHOWER (WET BATH)	Wet bath with cassette toilet
MAJOR APPLIANCES	
AIR CONDITIONER	Dometic High Efficiency Penguin II
HOT WATER SYSTEM	Truma Aquago Comfort Plus
FURNACE	Dometic DFSD 12111 Furnace
ELECTRICAL	
SOLAR	2 x 150W solar panels
BATTERY	2 x 100ah lithium
BATTERY MANAGEMENT	BMPRO
INVERTER	Aims Power 1500 watt Pure Sine Wave Inverter
LIGHTING INTERNAL	12V LED lighting throughout
LIGHTING EXTERNAL	12V LED lighting throughout
LIGHT CONNECTION PLUG	Seven way round tow vehicle connector
POWER OUTLETS INTERNAL	3 x 12V accessory sockets 5V dual USB charging port 2 x 120V
POWER OUTLETS EXTERNAL	2 x Anderson plugs 3 x 12V accessory sockets 2 x 120V
SOUND SYSTEM	Stereo head unit with internal and external speakers
TV	19" TV



All pictures shown are for illustration purpose only. Actual product may vary due to product enhancement.



FIND AN MDC DEALER NEAR YOU

BUENA PARK 8420 Kass Dr. Buena Park, CA. 90621

 \bigcirc

PHOENIX

3908 East Broadway Rd. Suite 100 Phoenix, AZ. 85040 SALT LAKE CITY 1920 N 2200 W. Suite 4 Salt Lake City, UT. 84116

WE'RE HERE TO HELP

Our team has both the skills and experience to assist you in all aspects of your pop-up camper and travel trailer purchase. Give us a call or drop into one of our showrooms we'll be happy to help you out in any way we can.

To see our latest news, tips, videos and more visit:

www.mdcusa.com 833-MDC-USA1 (833-632-8721) SALES sales@mdcusa.com

WARRANTY HOTLINE warranty@mdcusa.com

Disclaimer: Information contained on this web site is subject to change without notice. MDC Campers and Caravans Inc reserves the right to alter any details of specifications and equipment without notice. No guarantee is given regarding the accuracy of information on the website. Pop-up campers and travel trailers pictured, and specifications detailed may vary from models and equipment available in your area. Pricing and Products Subject to Change Without Notice. Images are for representational purposes only. Please check model availability and full specification details with your nearest MDC dealer prior to ordering.