

BAY STAR SPORT

2023 GAS MOTOR COACH

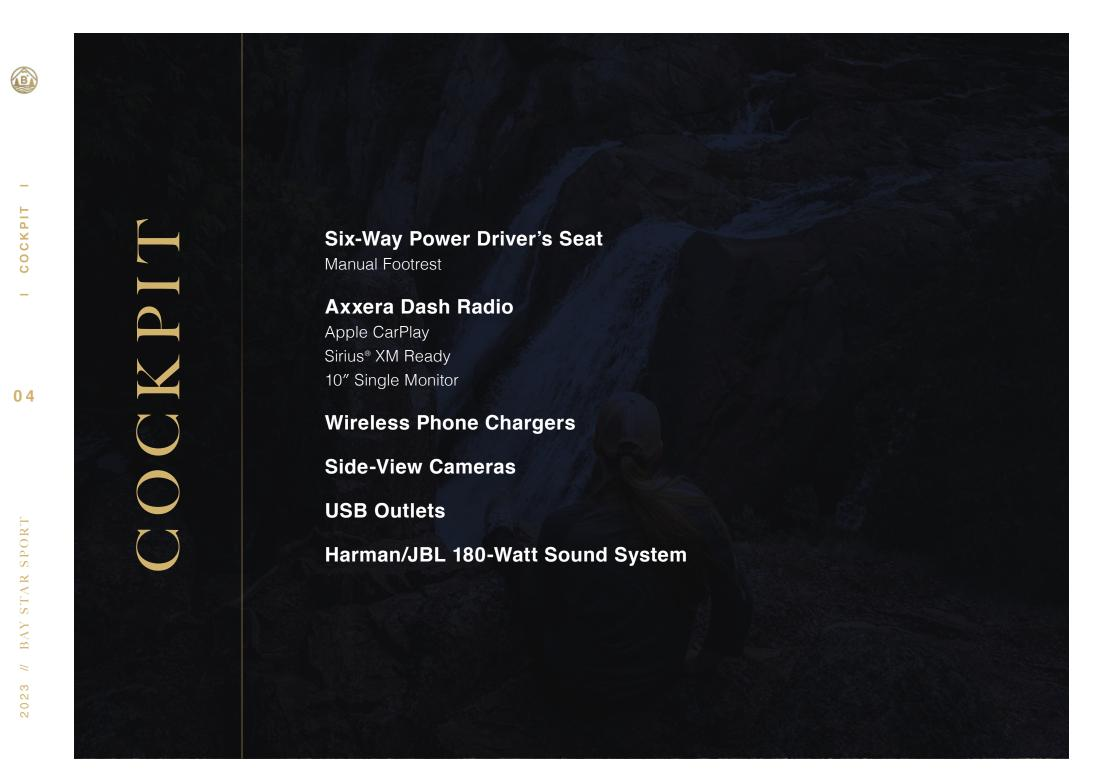




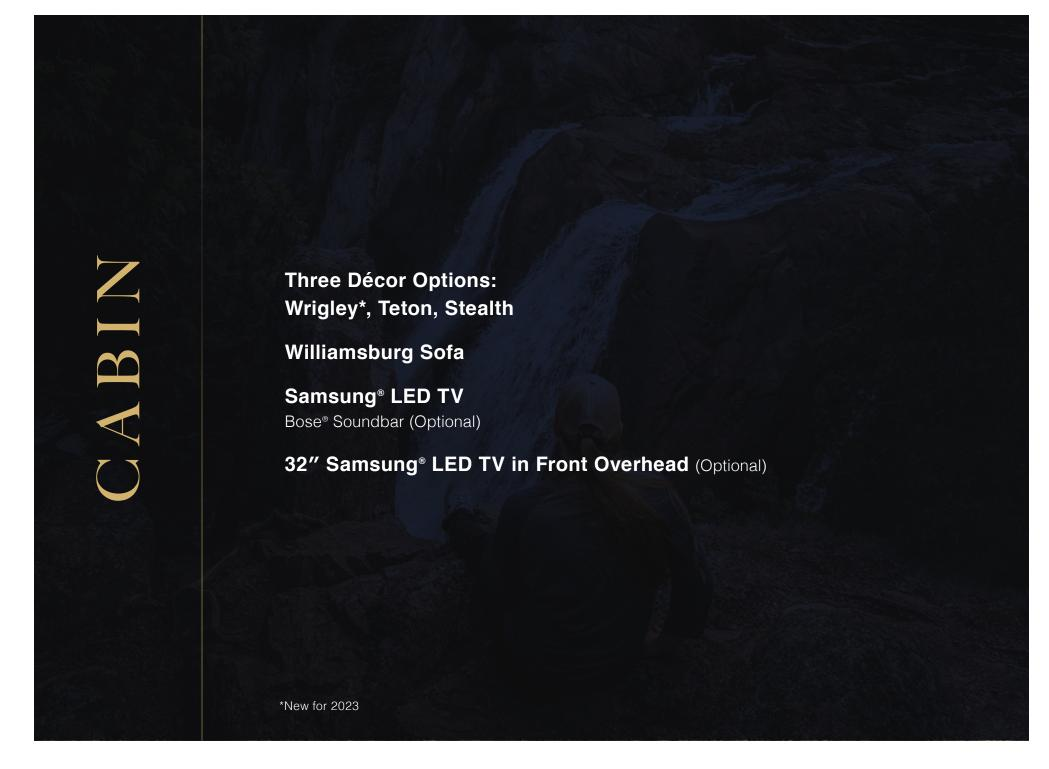
Ford® F-53 Chassis

7.3-liter V8 Engine // 350 HP // 468 lb./ft. torque Wrigley Full-Paint Masterpiece Finish™ Exterior

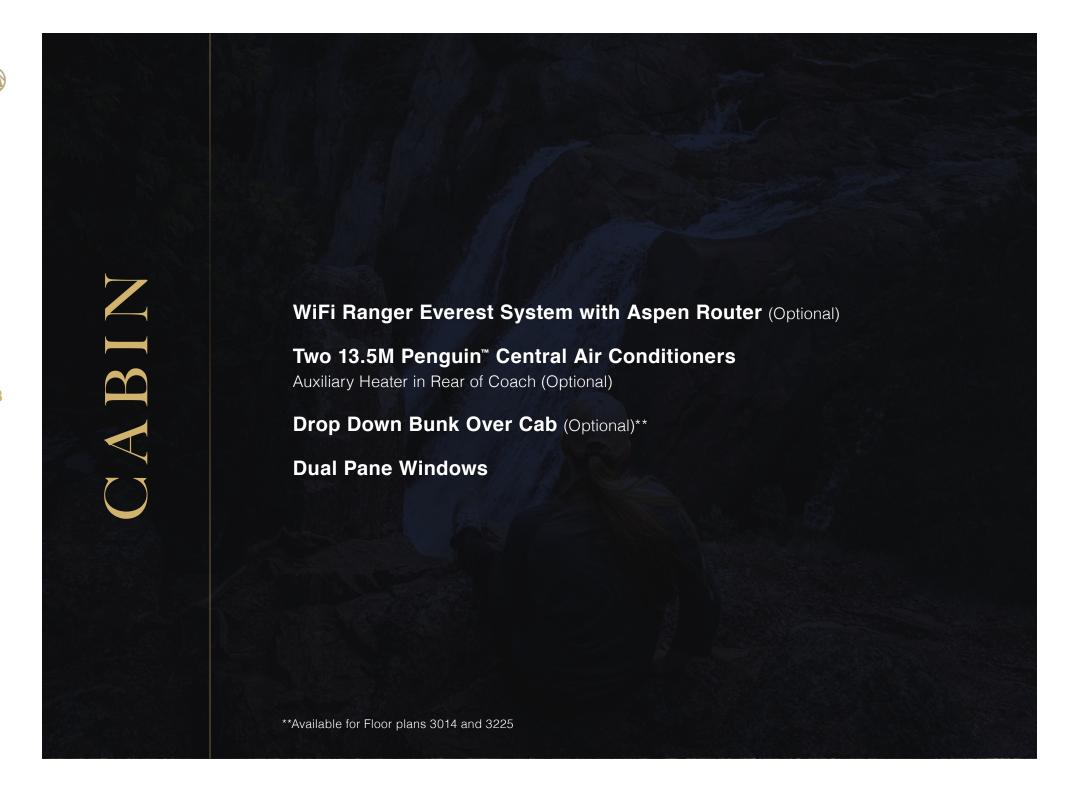














Williamsburg Dinette Booth Drawers Underneath

Glazed Maple Cabinets Available in Three Matte Finish Color Options

Soft Close Cabinet Doors and Drawers

Three Burner Cooktop

30" Convection Stainless Steel Microwave

Norcold® 8 Cu. Ft. Refrigerator Four Optional Refrigerator Configurations

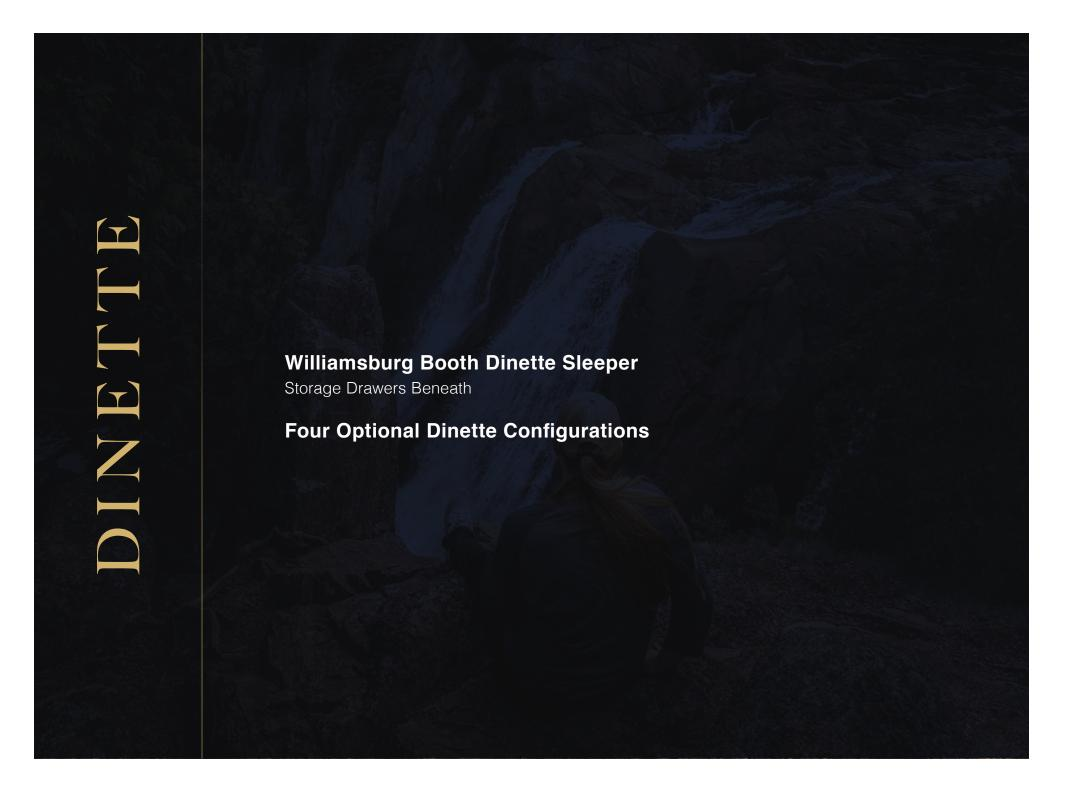
L-Shaped Kitchen with Countertop Extension*

Polished Solid Surface Countertop

Kitchen Pantry

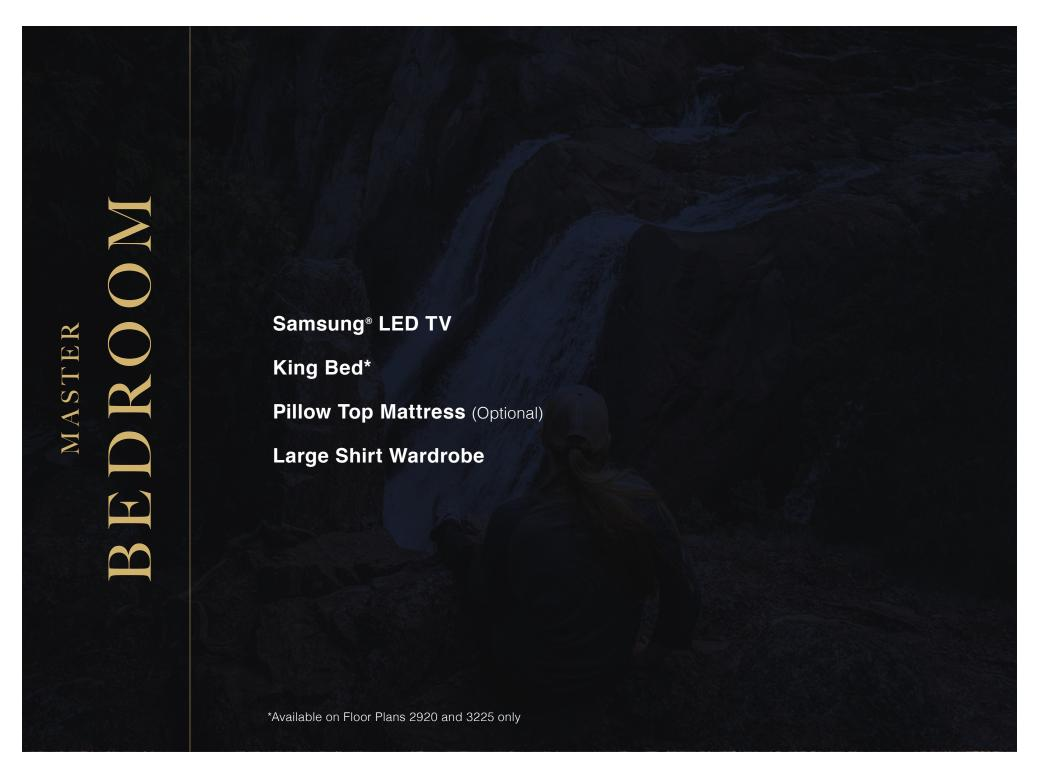
*New for 2023 (Floor Plans 2720 and 2920)













*Shower sizes vary by floor plan **Available on Floor Plan 2720

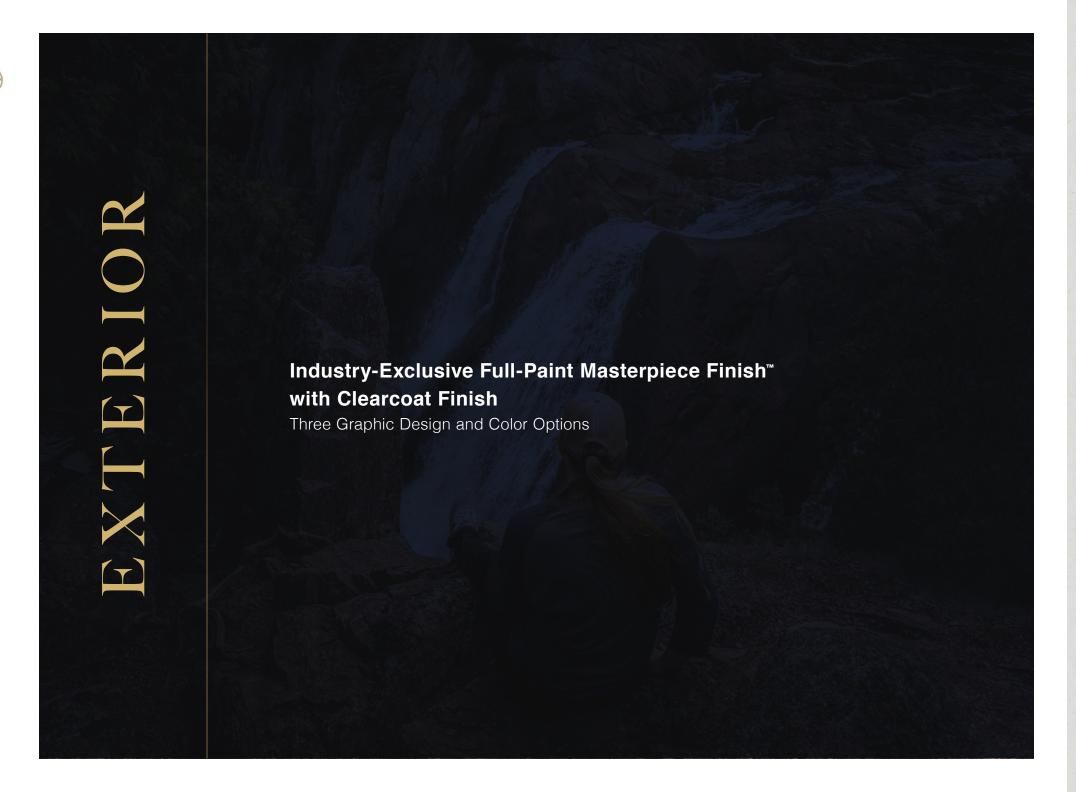




19

Exterior Entertainment Center (Optional)* Samsung® 32" LED TV AM/FM Radio Speakers in Sidewall SilverStar® Ultra Headlight Bulbs *New for 2023











AMARETTO*



STEALTH INTERIOR a. Furniture/Fabric b. Flooring c. Counter Top

















CABINET FINISHES







*Available in High Gloss or Suede Finish







Awning Color: Linen Tweed

TETON INTERIOR a. Furniture/Fabric b. Flooring c. Counter Top



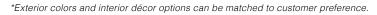












CABINET FINISHES







*Available in High Gloss or Suede Finish

AMARETTO*



WRIGLEY INTERIOR a. Furniture/Fabric b. Flooring c. Counter Top



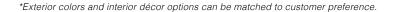












CABINET FINISHES







*Available in High Gloss or Suede Finish





Length: 27' 11"



2720

Length	27′ 11″
Width	101.5"
App. Overall Height	12′ 04″
Interior Width	95.5"
Interior Height	80″

Grey Tank	60 gal.
Sewage Tank	40 gal.
Water Tank	75 gal.
Propane Tank	25 gal.
Furnace	30,000 btu

Length: 29' 11"



2920

Length	29′ 11″
Width	101.5"
App. Overall Height	12′ 04″
Interior Width	95.5"
Interior Height	80″

Grey Tank	60 gal.
Sewage Tank	40 gal.
Water Tank	75 gal.
Propane Tank	25 gal.
Furnace	30,000 btu

Length: 28' 11"



2813

Length	28′ 11″
Width	101.5″
App. Overall Height	12′ 04″
Interior Width	95.5"
Interior Height	80″

Grey Tank	60 gal.
Sewage Tank	40 gal.
Water Tank	75 gal.
Propane Tank	25 gal.
Furnace	30,000 btu

Length: 30' 11"



Length	30′ 11″
Width	101.5"
App. Overall Height	12′ 04″
Interior Width	95.5"
Interior Height	80″

Grey Tank	60 gal.
Sewage Tank	40 gal.
Water Tank	75 gal.
Propane Tank	25 gal.
Furnace	35,000 btu





Length: 32' 11"



3225

Length	32′ 11″
Width	101.5"
App. Overall Height	12′ 04″
Interior Width	95.5"
Interior Height	80″

Grey Tank	60 gal.
Sewage Tank	40 gal.
Water Tank	75 gal.
Propane Tank	25 gal.
Furnace	30,000 btu

Length: 33' 11"



3315

Length	33′ 11″
Width	101.5"
App. Overall Height	12′ 04″
Interior Width	95.5"
Interior Height	80″

60 gal.
40 gal.
75 gal.
25 gal.
30,000 btu

Length: 33' 11"



Length		33′ 11″
Width		101.5"
App. Overall	Height	12′ 04″
Interior Width	n	95.5"
Interior Heig	ht	80″

Grey Tank	60 gal.			
Sewage Tank	40 gal.			
Water Tank	75 gal.			
Propane Tank	25 gal.			
Furnace	30,000 btu			

QUALITY YOU CAN FEEL

Like a fine home, the 2023 Bay Star Sport is framed 16 inches on center, and is covered by a fiberglass roof with an integrated gutter rail.

FORD®										
FLOOR PLAN	ENGINE HP	AXLE RATIO	FUEL CAP.	WHEEL BASE	FRONT GAWR	REAR GAWR	GVWR	GCWR	APP. UVW	APP. NCC
2720	350	5.86	80 gal.	178	7500 lb.	13500 lb.	20500 lb.	26000 lb.	17100 lb.	3400 lb.
2813	350	5.86	80 gal.	182	7500 lb.	13500 lb.	20500 lb.	26000 lb.	17050 lb.	3450 lb.
2920	350	5.86	80 gal.	190	8000 lb.	15000 lb.	22000 lb.	26000 lb.	18100 lb.	3900 lb.
3014	350	5.86	80 gal.	200	8000 lb.	15000 lb.	22000 lb.	26000 lb.	18100 lb.	3900 lb.
3225	350	5.86	80 gal.	220	8000 lb.	15000 lb.	22000 lb.	26000 lb.	18850 lb.	3150 lb.
3315	350	5.86	80 gal.	224	8000 lb.	15000 lb.	22000 lb.	26000 lb.	19550 lb.	2450 lb.
3316	350	5.86	80 gal.	222	8000 lb.	15000 lb.	22000 lb.	26000 lb.	19600 lb.	2400 lb.

The content in our literature depicts and describes products that are subject to change. For the most recent images and information, please visit NewmarCorp.com.

Lengths, heights, widths, and dry weights are approximate. Weight will vary based on optional equipment added to the above base weight.

GAWR: Gross Axle Weight Rating is the maximum permissible weight for an axle.

GVWR: Gross Vehicle Weight Rating is the maximum permissible weight for a fully loaded motor coach.

GCWR: Gross Combination Weight Rating is the value specified by the manufacturer of the vehicle as the maximum allowable loaded weight of this motor coach and any towed trailer or towed vehicle.

UVW: Unloaded Vehicle Weight is the weight of this motor coach as built at the factory with full fuel, engine oil, and coolants. Does not include cargo, fresh water, propane gas, or dealer-installed accessories.

NCC: Net Carrying Capacity is the maximum weight of all occupants, including the driver, personal belongings, food, fresh water, waste water, propane gas, tools, tongue weight of towed vehicle, dealer-installed accessories, etc., that can be carried by the motor coach.

Specifications supplied by the chassis manufacturer.

Bay Star Sport R-Values:

Roof R-Value = 19 Sidewall R-Value = 11 Floor R-Value = 16 Basement R-Value = 4





	FEA^{T}	

Full-Paint Masterpiece Finish™ with Clearcoat Finish

Diamond Shield Protection on Front Cap

Automatic Step for Entrance Door

Convex Exterior Mirrors with Defrost and Remote Control

Rear Hitch for Towing Car

Assist Handle at Entrance Door

Mud Flaps

Smart Level Hydraulic Leveling Jacks with Bluetooth Compatible Touch Pad

Undercoating

OPTIONS

Rear Ladder

Flag Pole Bracket

Exterior Entertainment Center with 32" TV and Radio

CONSTRUCTION FEATURES

BriteTEK™ Roof with Walkable Deck

Gelcoated Fiberglass Exterior Sidewalls, Front and Rear Caps

Aluminum-Frame Sidewalls and Roof Construction, on 16" Center

5/8" Foam Insulation Laminated in Sidewalls and Ceiling

Automatic Mechanical Lock Arms on Slideout Rooms—Scissor Style

OPTIONS

Egress Door with Ladder System*

WINDOWS, AWNINGS, & VENTS

One-Piece Tinted Windshield

Frameless Double Pane Tinted Safety-Glass Windows

Power Vent with in Kitchen and Bathroom

Skylight Above Shower

Carefree Travel'r Side Awning

Rear Window in Bedroom*

OPTIONS

Slideout Covers. One Full. One Short

Slideout Covers Two Short

Slideout Covers, Three Short

Bunk Windows

CHASSIS FEATURES

Ford® F-53 Chassis with 7.3 Ltr V-8 Engine, 20,500 lb. on 27'-28' Floor Plan

Ford® F-53 Chassis with 7.3 Ltr V-8 Engine, 22,000 lb. on 29'-33' Floor Plan

Cruise Control

Tilt Steering Wheel

Stainless Steel Wheel Simulators

Anti-Lock Braking System

AIR CONDITIONING & HEATING

13.5M Brisk® Central Air Conditioner

Dash Heater and Air Conditioner

Propane Gas Furnace with Ducted Heat

Driver and Passenger Overhead Dash Fans

OPTIONS

15.0M Penguin™ Heat Pump Air Conditioner

Two 13.5M Penguin™ Heat Pump A/C, 5.5 Cummins Onan® Generator, 50 Amp Service with Energy Management System

ELECTRICAL FEATURES

4.0 kW Cummins Onan® Generator with Remote Switch and Automatic Changeover

30 Amp Electrical Service with Flexible Cord and Automatic Transfer Switch

Two 12 Volt House Batteries

Manual Battery Disconnect Switch for House Battery

12 Volt Auxiliary Receptacle on Dashboard

45 Amp Converter

Dash Radio, Cameras and Monitors to Power Up from both House Batteries and Ignition

Daytime Running Lights

Emergency Engine Start Switch

Multiplex Lighting Control System

Multiplex Monitor System 10.1" In Center of Coach with Interior Lighting and HVAC Controls

LED Interior Lights

Manually Operated Hold-To-Run Slideout Switch

Cable TV Connection

USB Outlet at Dash for Driver Use

Drain Lift Pump with 1200 Watt Inverter*

Lights in Exterior Storage Compartments

Wireless Phone Charger for Driver

LED Lighting on Awning







OPTIONS

1200 Watt Inverter Ran to TV's*

1200 Watt Pure Sine Inverter for Bedbase, Nightstand and Overhead Cabinet Recepticals

2000 Watt Pure Sine with CPAP Prep, Six 6-Volt Batteries

PLUMBING & BATH FEATURES

Demand Water System

Sewage Holding-Tank Rinse

Water Heater Bypass System

Dometic® 310 China Bowl Stool

ABS Shower Surround with Shower Door

Systems Monitor Panel

Exterior Shower Located on Off Door Side

INTERIOR FEATURES

Vinyl Covered Ceiling Panels

Pleated Window Shades

Decorative Wall Art

Mini Blinds in Kitchen and Bathroom Windows

Vinyl Tile Flooring Throughout

Carpeting on all Slideout Floors

Interior Assist Handle at Main Entrance Door

Bedspread with Picture Frame Accent and Accent Pillow

Inlayed Six Panel Design Interior Passenger Doors

Auto Motion Power Shade at Windshield and Manual Shades at Driver and Passenger Side Windows

Dash Panel Color Coordinated ABS

Integrated Window Blind System on Entry Door

CABINETS & FURNITURE

Calypso Glazed Maple Mitered Flat Designer Cabinet Doors—Matte Finish

Concealed Hinges on Cabinet Doors

Drawers Underneath Booth Dinette Seats

Drawers with Full Extension Ball Bearing Guides

Polished Solid Surface Countertop in Kitchen with Undermounted Stainless Steel Sink and Sink Covers

Solid Surface Countertops in Bathroom and Bedroom

Williamsburg Sofa and Front Seats

Passenger Seat with Manual Foot Rest

Passenger Seat Work Station

Lifts on Bed Top

Smooth Top Mattress

Mesh Cell Phone Holder at Each Bunk Bed*

Soft-Close Cabinet Drawers

OPTIONS

Amaretto Glazed Maple Mitered Flat Designer Cabinets—Matte Finish

Arctic "B" Glazed Maple Mitered Flat Designer Cabinets—Matte Finish

Drop Down Bunk Bed Over Driver and Passenger Seats, Extends to Windshield with Bunk Ladder

Plush Pillow Top Mattress*

Folding Cockpit Table

Six-Way Power Driver Seat

King Bed*

Euro Booth Dinette with One Table Leaf

Bunk Beds to Replace Wardrobe

Visionary Trifold Sofa 75" with Memory Foam Mattress

APPLIANCES & ACCESSORIES

Three Burner Range with Oven

Range Hood with Light and Fan

Microwave

Norcold® 8 Cf. Refrigerator

Raised Panel Refer Door Insert

6 Gal. Gas/Electric Water Heater with Electric Ignition

OPTIONS

Norcold® 10 Cf. Refrigerator with Icemaker

Norcold® 12 Cf. 4-Door Refrigerator with Icemaker (Removes Pantry)

Icemaker Added to Standard Norcold® Refrigerator

AUDIO, VIDEO & ACCESSORIES

Samsung® LED TV in Living Area (TV Sizes Vary Per Floor Plan)

32" LED TV in Bedroom

Dash Radio with Harman/JBL 180 Watt Sound System

Rearview Colored Monitor System with Audio

Side-View Cameras Displayed onto Rear View Monitor Screen

High Definition Component Wiring

Winegard Digital Crank Up TV Antenna

TV Jack and 110 Volt Recept in Door Side Exterior Storage Compartment

Satellite Dish Prep on Roof

10 Bc Fire Extinguisher, Smoke Detector, Propane and Carbon Monoxide Detector

OPTIONS

Dash Radio with 10" Monitor—No Navigation System

Sirius® XM Radio Capability with Antenna (Does Not Include Monthly Subscription)

WiFi Ranger Denali/Spruce LTE

WiFi System Everest with Aspen Interior Router

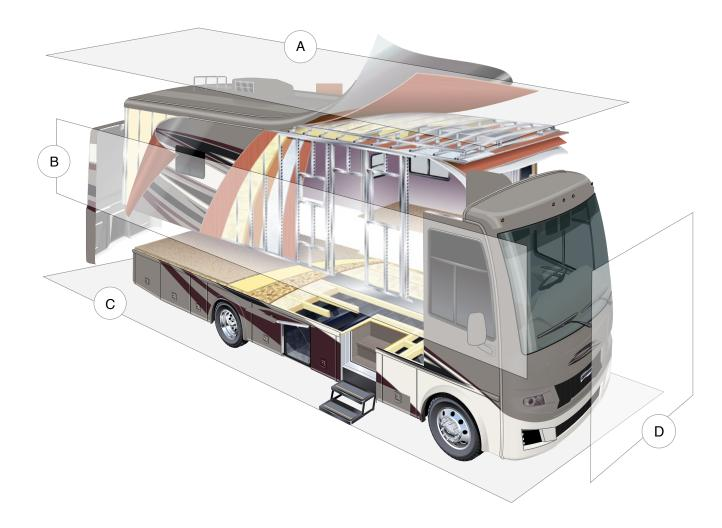
Winegard Rayzar Automatic Digital TV Antenna

Exterior Entertainment Center in Sidewall with Samsung® 32" LED TV, AM/FM Radio and Speakers



_





A. ROOF

BriteTEK™ Roof with Walkable Deck

Batten Insulation

A/C Ducting

16" on Center Aluminum Rafter Framing

Kraft Paper Vapor Barrier

5/8" Bead Foam

3/16" Panel

Padded Vinyl Overlay

B. SIDEWALL

Interior Wall Panel

5/8" Bead Foam

Kraft Paper Vapor Barrier

Batten Insulation

Composite One-Piece Gelcoat Exterior Sidewall

Aluminum Framing

C. FLOOR

Carpet/Tile

Carpet Padding

5/8" Floor Decking

Batten Insulation

16" on Center Wood Framing

Polyethylene Moisture Barrier

D. EXTERIOR


13.5M Brisk® Central Air Conditioner

One-Piece Bonded Windshield

Coated Aluminum Wheels

Frameless, Double-Pane, Tinted Safety Glass Windows

Top-Hinge Baggage Doors





THE NEWMAR CUSTOMER EXPERIENCE

The Newmar difference goes beyond our industry-leading motor coaches to provide you with an unrivaled ownership experience.



QUALITY FROM THE START

Every Newmar is crafted one at a time by folks who have spent an average of eight years building them. And each coach we assemble must undergo more than 1,000 tests and checks before ever leaving our factory.



CAREFULLY SELECTED DEALERS

We view our dealership network in terms of quality, not quantity. Each of our dealers acts as a partner in our shared mission to exceed your highest of expectations, for an ownership experience that's second to none from day one.



EVERYTHING IN ONE PLACE

As a Newmar owner, you'll find resources specific to your coach through Newgle, an easy-to-use knowledge base that houses everything from user guides to technical support documents.



FRIENDS FOR LIFE

Meet fellow owners through the Newmar Kountry Klub, a top social club for RV travelers that hosts rallies and other special events throughout the U.S. and Canada.



SEAMLESS SERVICE

When you join the Newmar family, we pair you with a dedicated service specialist with expert knowledge of your exact coach. Our service specialists guarantee dealer warranty authorizations within four business hours and ship all in-stock parts the same day, free of charge.



ROCK-SOLID PROTECTION

All models include a one-year/unlimited mileage limited warranty and a five-year, non-transferable structural warranty that covers your coach's superstructure in the event it fails to perform. Ask your Newmar dealer for more details.

OUR PARTNERS

Newmar Quality Begins with the Company We Keep

You deserve class-leading performance from names you can trust. That's why we only work with suppliers dedicated to providing our customers with unrivaled quality, comfort, and support.



BASF

The Coatings division of BASF is a global expert in the development and production of innovative and sustainable OEM and refinish coatings that deliver solutions beyond your imagination.



INDUSTRIAL FINISHES

Industrial Finishes has supported RV manufacturers for over four decades. The Industrial Finishes paint process delivers uncompromising quality, providing your coach with a true "Masterpiece" finish.



Driven By You

FREIGHTLINER CUSTOM CHASSIS

Freightliner® Custom Chassis Corp. (FCCC) is renowned for delivering the industry's best ownership experience through exceptional 24/7 factory-direct support, exceptional ride and handling, and developing high-performance innovations such as DRIVETECH. It's the only RV driving system that prioritizes safety and automotive luxury by putting every command at your fingertips.



At RiverPark, we proudly represent the leading brands in consumer electronics—brands you know and trust to provide exceptional quality and innovative technology. Newmar features Samsung's incredible 4K TVs, Xite Infotainment systems featuring Nav-N-Go Navigation, Bose® soundbars, and JBL and Infinity premium audio. Step into a 2023 Newmar and experience dazzling audio and video performance throughout the coach.



SPARTAN MOTORS

Spartan® Motors is an American company with over 30 years of experience designing and manufacturing the premier motorhome chassis, which provides superior performance, exceptional safety ratings, and industry-leading technology.



WHEN YOU KNOW THE DIFFERENCESM