

2023 EVO Northwest Travel Trailers and Toy Hauler 2023 EVO Southwest Travel Trailer



BY FOREST RIVER

Explore. Everywhere.

2023 EVO FEATURES



- 1. Residential Style 12V 11 CU FT Refrigerator
- 2. Solid Surface Countertops
- 3. Oversized Double Sink with High Rise Faucet
- 4. Three Burner Cooktop with Oven
- 5. 30" Overhead Microwave

- 6. Space Saving Pantry
- 7. Glass Fronted Overhead Cabinetry
- 8. LED Lighting Throughout
- 9. U-Shaped Dinette with Under-Seat Storage and Versa-Lounge capabilities
- **10. Panoramic Window for Great Campsite Views**


Versa-Lounge





Bed, Bath, and Beyond!

- 1. Walkaround Queen Bed
- 2. Overhead Cabinet Storage
- 3. Shiplap Accents
- 4. Wardrobe Cabinets
- 5. Black-Out Window Shades





Neo-Angled Step-In Shower
 Skylight Above Shower



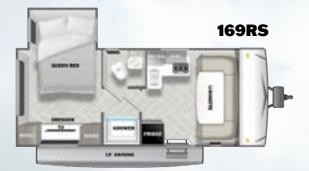
Fireplace Standard on Applicable Units

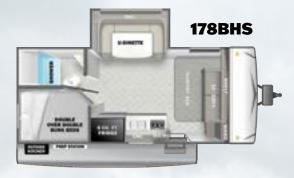
SINGLE AXLE FLOORPLANS

162QK









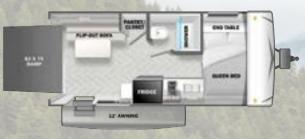
179DB

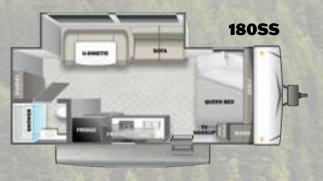




AND AND A DOUGHT	A DECK LA DECK	an only through								
SPECIFICATIONS	162QK	169RS	176QB	178BHS	178RT	179DB	180SS			
нітсн	488 lb.	580 lb.	530 lb.	535 lb.	510 lb.	492 lb.	536 lb.			
UVW	3,594 lb.	4,017 lb.	3,943 lb.	4,109 lb.	3,478 lb.	3,515 lb.	3,944 lb.			
CCC	1,294 lb.	963 lb.	987 lb.	826 lb.	1,432 lb.	1,377 lb.	992 lb.			
LENGTH	23' 6"	23' 1"	23' 1"	22' 11"	21' 8"	22' 5"	22' 8"			
HEIGHT	10' 2"	10' 8"	10' 8"	10' 8"	10' 2"	10' 2"	10' 8"			
WIDTH	90"	90"	90"	90"	90"	90"	90"			
FRESH WATER	39 gal.	39 gal.	39 gal.	39 gal.	39 gal.	39 gal.	39 gal.			
GRAY WATER	27 gal.	27 gal.	27 gal.	27 gal.	30 gal.	27 gal.	27 gal.			
BLACK WATER	32 gal.	32 gal.	32 gal.	27 gal.	30 gal.	27 gal.	27 gal.			
AWNING	15'	15'	15'	15'	12'	14'	12'			
GVWR	4,888 lb.	4,980 lb.	4,930 lb.	4935 lb.	4,910 lb.	4,892 lb.	4,936 lb.			

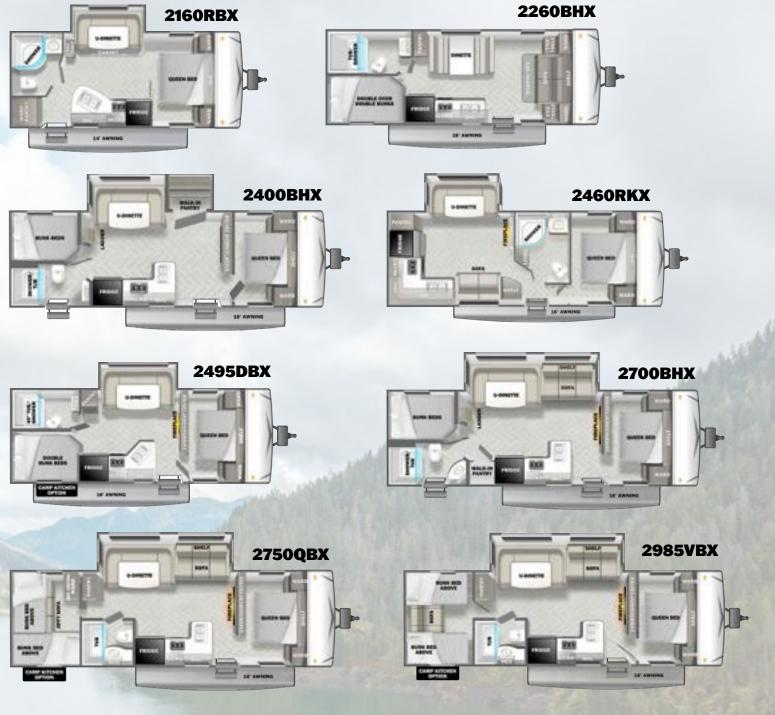








"LITE" DOUBLE AXLE FLOORPLANS





Scan to visit our website for detailed specs,photos, videos, 360° Virtual Tours, and more!

SPECIFICATIONS	2160RBX 2260BHX		2400BHX	2460RKX	2495DBX	2700BHX	2750QBX	2985VBX	
НІТСН	582 lb.	605 lb.	625 lb.	625 lb.	738 lb.	794 lb.	749 lb.	740 lb.	
UVW	IVW 4,794 lb. 4,643 lb.		5,469 lb.	5,469 lb.	5,538 lb.	6,254 lb.	6,737 lb.	6,398 lb.	
CCC	CCC 2,788 lb. 2,96		2,156 lb.	2,156 lb.	2,200 lb.	1,540 lb.	1,812 lb.	2,142 lb.	
LENGTH	LENGTH 25' 6" 27'		28' 11"	28' 11"	28' 3"	32' 1"	33' 8"	33' 10"	
HEIGHT	10' 8"	10' 6"	10' 8"	10' 8"	10' 8"	10' 8"	10' 8"	10' 8"	
WIDTH	96"	96"	96"	96"	96"	96"	96"	96"	
FRESH WATER	39 gal.	39 gal.	39 gal.	39 gal.	61 gal.	61 gal.	61 gal.	61 gal.	
GRAY WATER	32 gal.	64 gal.	64 gal.	64 gal.	60 gal.	74 gal.	32 gal.	32 gal.	
BLACK WATER	42 gal.	28 gal.	32 gal.	32 gal.	32 gal.	32 gal.	42 gal.	40 gal.	
AWNING	14'	14'	14'	14'	12'	15'	16'	16'	
GVWR	7,582 lb.	7,605 lb.	7,625 lb.	7,625 lb.	7,738 lb.	7,794 lb.	8,549 lb.	8540 lb.	

"ELITE" DOUBLE AXLE FLOORPLANS







SPECIFICATIONS	2230 RB	2740BH	2960VB
нітсн	775 lb.	834 lb.	874 lb.
uvw	5,625 lb.	7,008 lb.	7,396 lb.
CCC	2,150 lb.	2,626 lb.	2,278 lb.
LENGTH	27'	33' 8"	36' 3"
HEIGHT	11'	11' 2"	11' 2"
WIDTH	96	96	96
FRESH WATER	61 gal.	61 gal.	61 gal.
GRAY WATER	64 gal.	75 gal.	75 gal.
BLACK WATER	32 gal.	32 gal.	32 gal.
AWNING	16	18'	18'
GVWR	7,775 lb.	9,634 lb.	9,674 lb.

Distant Vol.

CHAIRS IPO SOFA OPTION

TOY HAULER FLOORPLANS

CHAIRS IPO

2110RTX



2510RTX



and the second se					
SPECIFICATIONS	2110RTX	2510RTX			
НІТСН	689 lb.	732 lb.			
uvw	5,487 lb.	5,710 lb.			
CCC	3,002 lb.	2,822 lb.			
LENGTH	27' 10"	30' 1"			
HEIGHT	11' 8"	11' 8"			
WIDTH	96"	96"			
FRESH WATER	61 gal.	61 gal.			
GRAY WATER	32 gal.	32 gal.			
BLACK WATER	32 gal.	32 gal.			
AWNING	18'	18'			
GVWR	8,489 lb.	8,532 lb.			

EVO SELECT LUXURY PACKAGE

- 13.5K BTU A/C
- Cable Satellite Ready TV
- Foot Flush Toilet
- Power Vent
- Radial Tires
- Spare Tire & Carrier
- Shower Surround
- TV Antenna with Booster
- Four Stab Jacks

EVO SELECT PARAMOUNT PACKAGE

- 10 Cubic Foot 12v Refrigerator
- Exterior Convenience Package
- (Friction Hinge Entry Door, Magnetic Latches on Baggage Doors, & XL Grab Handle)
- External LED Strip Lighting
- Green Package (Solar Prep & LED Interior Lighting)
- Portable FM/Bluetooth Stereo
- Power Awning with Adjustable Legs
- Seamless Countertop
- Upgraded Appliance Package
- Upgraded Mattress
- USB Port Package

EVO LITE LUXURY PACKAGE

- Range with Oven in place of Cooktop
- 2 Pots & Pans Drawers (N/A on Some Models)
- Sink Cover
- Flip-Up Countertop Extension (N/A on Some Models)
- Foot Flush Toilet
- Skylight Over Tub/Shower
- Coat Rack
- Cable TV Hookup
- LP Quick Disconnect
- Black Tank Flush
- Radial Tires
- Spare Tire & Carrier
- Outside Shower
- 2nd Bunk Window & Teddy Bear Bunk Mats (N/A On Non-Bunk Models)
- Upgraded Hidden Hinges
- Tub/Shower Surround
- Ducted A/C
- Battery Disconnect

EVO LITE PARAMOUNT PACKAGE

- 10 Cubic Foot 12v Refrigerator
- Extra Large Panoramic Window Pkg in Main Slide
- Power Awning with Adjustable Legs
- Power Tongue Jack
- Fold-Down Entry Step (Main Entrance Only)
- Stabilizer Jacks
- External LED Strip Lighting
- Exterior Convenience Package (Friction Hinge Entry Door, Magnetic Latches on Baggage Doors & XL Grab Handle)
- Green Package (Solar Prep & LED Interior Lighting)
- Solid Surface Countertop WithUndermount Sink
- USB Port Package
- Bluetooth Stereo
- Upgraded Appliance Package
- Electric Fireplace with Crystals (N/A on Some Models)
- Modern Cloth Roller Shades with Auto-Stop (Living Room & Bedroom)

EVO ELITE LUXURY PACKAGE

- Range with Oven in place of Cooktop
- Sink Cover
- Foot Flush Toilet

STANDARDS AND OPTIONS

EVO ELITE LUXURY PACKAGE (CONTINUED)

- Skylight Over Tub/Shower
- Coat Rack
- Cable TV Hookup
- LP Quick Disconnect
- Black Tank Flush
- Radial Tires
 Spare Tire
- Outside Shower
- Teddy Bear Bunk Mats (N/A On Non-Bunk Models)
- Upgraded Hidden Hinges
- Tub/Shower Surround
- Ducted A/C
- Battery Disconnect

EVO ELITE PARAMOUNT PACKAGE

- 10 Cubic Foot 12v Refrigerator
- Extra Large Panoramic Window Package in Main Slide
- Power Awning with Adjustable Legs
- Power Tongue Jack
- Fold-Down Entry Step (Main Entrance Only)
- Stabilizer Jacks
- External LED Strip Lighting
- Exterior Convenience Package (Friction Hinge Entry Door, Magnetic Latches on Baggage Doors & XL Grab Handle)
- Green Package (Solar Prep & LED Interior Lighting)
- Solid Surface Countertop with Undermount Sink
- USB Port Package
- Bluetooth Stereo
- Upgraded Mattress
- Upgraded Appliance Package
- Designer Spring Faucet
- Electric Fireplace with Crystals (N/A on Some Models)
- Modern Cloth Roller Shades with Auto-Stop (Living Room & Bedroom)
- Astro Foil Insulation in Ceiling & Floor

EVO TOY HAULERS LUXURY PACKAGE

Teddy Bear Bunk Mats (N/A On Non-Bunk Models)

EVO TOY HAULERS PARAMOUNT PACKAGE

- Range with Oven in place of Cooktop
- Sink Cover
- Foot Flush Toilet

Radial Tires

Spare Tire

Ducted A/C

Outside Shower

Skylight Over Tub/Shower

Upgraded Hidden Hinges

10 Cubic Foot 12v Refrigerator

External LED Strip Lighting

Exterior Convenience Package

Upgraded Appliance Package

Power Awning with Adjustable Legs

Fold-Down Entry Step (Main Entrance Only)

(Friction Hinge Entry Door, Magnetic Latches

Green Package (Solar Prep & LED Interior Lighting)

Solid Surface Countertop WithUndermount Sink

Modern Cloth Roller Shades with Auto-Stop (Living Room & Bedroom)

on Baggage Doors & XL Grab Handle)

Tub/Shower Surround

Battery Disconnect

Power Tongue Jack

USB Port Package

Bluetooth Stereo

Stabilizer Jacks

Coat Rack
 Cable TV Hookup

LP Quick Disconnect
 Black Tank Flush





PRE-DELIVERY INSPECTION FACILITY 20,000 space text of quality assurance. The bare essentials for a premium product. This state-of-the-art facility gives immediate daily feedback to production for quality assurance in every unit built.



www.ForestRiverBuyLocal.com

GVWR (Gross Vehicle Weight Rating) - is the maximum permissible weight of the unit when fully loaded. It includes all weights, inclusive of all fluids, cargo, optional equipment and accessories. For safety and product performance do NOT exceed the GVWR.

GAWR (Gross Axle Weight Rating) - is the maximum permissible weight, including cargo, fluids, optional equipment and accessories that can be safely supported by a combination of all axles.

UVW (Unloaded Vehicle Weight)* - is the typical weight of the unit as manufactured at the factory. It includes all weight at the unit's axle(s) and tongue or pin and LP Gas. The UVW does not include cargo, fresh potable water, additional optional equipment or dealer installed accessories.

CCC (Cargo Carrying Capacity)** - is the amount of weight available for fresh potable water, cargo, additional optional equipment and accessories. CCC is equal to GVWR minus UVW. Available CCC should accommodate fresh potable water (8.3 lbs per gallon). Before filling the fresh water tank, empty black and gray tanks for more cargo capacity.

*Estimated Average based on standard build optional equipment. ** Estimated average based on standard build optional equipment. Values estimated at time of printing.

Each Forest River RV is weighed at the manufacturing facility prior to shipping. A label identifying the unloaded vehicle weight of the actual unit and the cargo carrying capacity is applied to every Forest River RV prior to leaving our facilities. The load capacity of your unit is designated by weight, not by volume, so you cannot necessarily use all available space when loading your unit.

All information contained in this brochure is believed to be accurate at the time of publication. However, during the model year, it may be necessary to make revisions and Forest River, Inc., reserves the right to make all such changes without notice, including prices, colors, materials, equipment and specifications as well as the addition of new models and the discontinuance of models shown in this brochure. Therefore, please consult with your Forest River, Inc., dealer and confirm the existence of any materials, design or specifications that are material to your purchase decision.

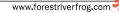
©2022 Evo, a division of Forest River Inc., a Berkshire Hathaway company.



Download our Forest River mobile app or visit our dynamic online




FREE MEMBERSHIP

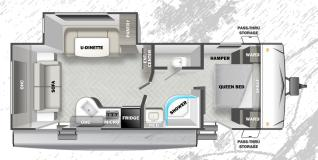








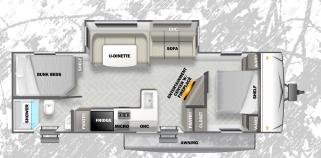






DOUBLE BUNK BEDS

TUB









0








PASS-THRU STORAGE





FULL LIST OF FEATURES ALONG WITH VIDEOS AND VIRTUAL TOURS ARE AVAILABLE AT WWW.FORESTRIVERINC.COM/EVO



1/45 V 7*0 (0.60 C 0/2)	1. 1. 1. 1. 1. 1. 1. 1. 1. 1. 1. 1. 1. 1			5 - 17 / A C - 24	2. /	12 (A) - S (A) - S												9. 1. 11. 11. 11. 5. 11	St. 1. 1. 1. 1. 1. 1. 1. 1. 1. 1. 1. 1. 1.	
3.W. C. I.	177BQ	177FQ	178DB	197SS	208RD	228RBK	268BH	1850	2160	2250	2360	2460	2490	2550	2600	2650	2792	2850	2990	3250
HITCH WEIGHT (LBS.)	445	430	485	495	565	550	545	633	585	480	465	750	820	838	665	866	834	786	923	904
GVWR (LBS.)	4,845	4,830	5,585	5,595	7,565	7,550	7,545	7,633	7,585	7,480	7,548	7,750	7,820	7,838	7,853	9,999	9,999	9,999	9,999	9,999
UVW (LBS.)	3,374	3,334	4,033	4,113	4,273	4,708	4,559	4,935	5,245	4,652	5,346	5,724	5,790	5,642	6,485	7,258	7,262	6,300	7,295	7,860
CCC (LBS.)	1,471	1,496	1,552	1,482	3,292	2,842	2,986	2,698	2,340	2,828	2,202	2,026	2,030	2,196	1,368	2,741	2,737	3,699	2,704	2,139
EXTERIOR LENGTH (FT.)	22' 8"	22' 8"	24' 0"	24' 2"	25' 10"	26' 3"	28' 8"	22' 5"	25' 1"	27' 0"	28' 5"	30' 0"	29' 4"	30' 5"	30' 11"	33' 1"	33' 8"	32' 2"	34' 9"	36' 4"
EXTERIOR HEIGHT (FT.)	10' 3"	10' 3"	10' 3"	10' 5"	10' 5"	10' 5"	10' 5"	10' 11"	10' 11"	10' 11"	10' 11"	10' 11"	10' 11"	10' 11"	11' 0"	11' 3"	/ 11' 2"	11' 0"	11' 3"	11' 2"
EXTERIOR WIDTH (IN.)	84"	84"	96"	84"	96"	96"	96"	96"	96"	96"	96"	96"	96"	96"	96"	96"	96"	96"	96"	96"
FRESH WATER (GAL.)	42	42	42	42	42	42	42	50	50	50	50	50	50	50	50	50	50	56	56	56
GREY WATER (GAL.)	22	22	28	22	30	52	28	35	28	35	75	40	35	75	40	75	65	75	80	58
BLACK WATER (GAL.)	22	22	30	22	30	28	30	35	32	35	40	35	30	40	40	40	28	40	35	30
AWNING SIZE	14'	12'	TBD	12'	14'	TBD	16'	14'	14'	14'	16'	16'	16'	16'	16'	16'	16'	16'	18'	18'



BY FOREST RIVER



YOUR EVO DEALER







A Berkshire Hathaway company.

FOREST RIVER INC., 255 S PEPPER AVE RIALTO, CA 92376 1 (909) 873-3777 WWW.FORESTRIVERINC.COM/EVO | WWW.FORESTRIVERACCESSORIES.COM EFFECTIVE UNITS BUILT AFTER 6/20/2022

CUSTOMER SATISFACTION



www.ForestRiverBuyLocal.com

SPECIFICATION DEFINITIONS

GVWR (GROSS VEHICLE WEIGHT RATING) - IS THE MAXIMUM PERMISSIBLE WEIGHT OF THE UNIT WHEN FULLY LOADED. IT INCLUDES ALL WEIGHTS, INCLUSIVE OF ALL FLUIDS, CARGO, OPTIONAL EQUIPMENT AND ACCESSORIES. FOR SAFETY AND PRODUCT PERFORMANCE DO NOT EXCEED THE GVWR.

GAWR (GROSS AXLE WEIGHT RATING) - IS THE MAXIMUM PERMISSIBLE WEIGHT, INCLUDING CARGO, FLUIDS, OPTIONAL EQUIPMENT AND ACCESSORIES THAT CAN BE SAFELY SUPPORTED BY A COMBINATION OF ALL AXLES.

UVW (UNLOADED VEHICLE WEIGHT)* - IS THE TYPICAL WEIGHT OF THE UNIT AS MANUFACTURED AT THE FACTORY. IT INCLUDES ALL WEIGHT AT THE UNIT'S AXLE(S) AND TONGUE OR PIN AND LP GAS. THE UVW DOES NOT INCLUDE CARGO. FRESH POTABLE WATER. ADDITIONAL OPTIONAL EQUIPMENT OR DEALER INSTALLED ACCESSORIES. *ESTIMATED AVERAGE BASED ON STANDARD BUILD OPTIONAL EQUIPMENT.

CCC (CARGO CARRYING CAPACITY)** - IS THE AMOUNT OF WEIGHT AVAILABLE FOR FRESH POTABLE WATER, CARGO, ADDITIONAL OPTIONAL EQUIPMENT AND ACCESSORIES.

CCC IS EQUAL TO GVWR MINUS UVW. AVAILABLE CCC SHOULD ACCOMMODATE FRESH POTABLE WATER (8.3 LBS PER GALLON). BEFORE FILLING THE FRESH WATER TANK, EMPTY THE BLACK AND GRAY TANKS TO PROVIDE FOR MORE CARGO CAPACITY. ** ESTIMATED AVERAGE BASED ON STANDARD **BUILDOPTIONAL EQUIPMENT**

EACH FOREST RIVER RV IS WEIGHED AT THE MANUFACTURING FACILITY PRIOR TO SHIPPING. A LABEL IDENTIFYING THE UNLOADED VEHICLE WEIGHT OF THE ACTUAL UNIT AND THE CARGO CARRYING CAPACITY IS APPLIED TO EVERY FOREST RIVER

RV PRIOR TO LEAVING OUR FACILITIES. THE LOAD CAPACITY OF YOUR UNIT IS DESIGNATED BY WEIGHT, NOT BY VOLUME, SO YOU CANNOT NECESSARILY USE ALL AVAILABLE SPACE WHEN LOADING YOUR UNIT.

ALL INFORMATION CONTAINED IN THIS BROCHURE IS BELIEVED TO BE ACCURATE AT THE TIME OF PUBLICATION. HOWEVER, DURING THE MODEL YEAR, IT MAY BE NECESSARY TO MAKE REVISIONS AND FOREST RIVER, INC., RESERVES THE RIGHT TO MAKE ALL SUCH CHANGES WITHOUT NOTICE, INCLUDING PRICES, COLORS, MATERIALS, EQUIPMENT AND SPECIFICATIONS AS WELL AS THE ADDITION OF NEW MODELS AND THE DISCONTINUANCE OF MODELS SHOWN IN THIS BROCHURE, THEREFORE, PLEASE CONSULT WITH YOUR FOREST RIVER DEALER AND CONFIRM THE EXISTENCE OF ANY MATERIALS, DESIGN OR SPECIFICATIONS THAT ARE MATERIAL TO YOUR PURCHASE DECISION. UTHO. U.S.A. FOR 1420 P/W: 2022.6.20

PHOTO BY: CHRIS LIU