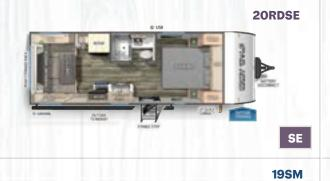
CREY WILF

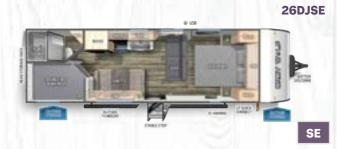


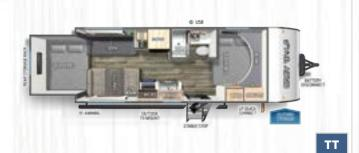
RUN WITH THE PACK.

TRAVEL TRAILERS









22CE









EREY W&LF

TRAVEL TRAILERS & REAR RAMP TRAILERS

	T20RDSE	T22MKSE	T26DJSE	T19SM	T22CE	T23DBH	T23MK	T24JS	T26BRB	T26DBH	T27DBH	T29BRB	T29QB	T29TE	18RR	T22RR	T24RRT	T25RRT	T26MBRR	T27RR	29RRT
Dry Hitch Weight	450-LBS.	585-LBS.	574-LBS	526-LBS.	615-LBS	621-LBS.	608-LBS.	470-LBS.	811-LBS.	725-LBS.	815-LBS.	989-LBS.	977-LBS	837-LBS	550-LBS	686-LBS.	TBA	690-LBS.	785-LBS.	1159-LBS.	1255-LBS.
Ship Weight	4015-LBS.	4303-LBS.	4558-LBS	4788-LBS.	4915-LBS	5342-LBS.	5025-LBS.	4405-LBS.	6730-LBS.	5757-LBS.	5825-LBS.	6707-LBS.	6580-LBS.	6390-LBS.	4425-LBS	4833-LBS.	TBA	5065-LBS.	5355-LBS.	6533-LBS.	7255-LBS.
Unloaded Vehicle Weight	4053-LBS.	4341-LBS.	4596-LBS	4826-LBS.	4953-LBS.	5380-LBS.	5063-LBS.	4443-LBS.	6768-LBS.	5795-LBS.	5863-LBS.	6745-LBS.	6618-LBS	6428-LBS	4463-LBS	4871-LBS.	TBA	5103-LBS.	5393-LBS.	6571-LBS.	7293-LBS.
Cargo Carrying Capacity	3397-LBS.	3244-LBS.	2978-LBS	2700-LBS.	2662-LBS	2241-LBS.	2545-LBS.	3027-LBS.	1043-LBS.	1930-LBS.	1952-LBS.	1244-LBS.	1359-LBS.	1409-LBS.	3087-LBS	2815-LBS.	TBA	2587-LBS.	2392-LBS.	1588-LBS.	2692-LBS.
Axle Weight	3565-LBS.	3718-LBS.	3984-LBS	4262-LBS.	4300-LBS	4721-LBS.	4417-LBS.	3935-LBS.	5919-LBS.	5032-LBS.	5010-LBS.	5718-LBS.	5603-LBS.	5553-LBS.	3875-LBS	4147-LBS.	TBA	4375-LBS.	4570-LBS.	5374-LBS.	6000-LBS.
Exterior Length	25'-4"	26'-9"	29'-6"	24'-5"	26'-2"	29'-5"	29'-0"	27'-3"	32'-7"	31' 9"	33'-8"	37'-7"	36'-8"	36'-8"	24'-1"	29'-0"	TBA	30'-10"	33'-6"	34'-2"	38'-3"
Exterior Height w/ AC	10'-6"	10'-6"	10'-6"	10'-6"	10'-6"	10'-6"	10'-6"	10'-6"	10'-6"	10'-6"	10'-8"	10'-8"	10'-8"	10'-8"	10'-6"	10'-6"	10'-6"	10'-6"	10'-6"	10'-6"	11'-1"
Grey Capacity	38 GAL.	38 GAL	38 GAL	38 GAL	38 GAL	38 GAL	38 GAL	38 GAL	38 GAL	38 GAL	38 GAL	38 GAL	38 GAL	38 GAL	28 GAL	38 GAL	TBA	38 GAL	38 GAL	38 GAL	38 GAL
Black Capacity	28 GAL.	28 GAL	28 GAL	38 GAL	38 GAL	38 GAL	38 GAL	28 GAL	28 GAL.	28 GAL	28 GAL.	38 GAL	38 GAL	38 GAL	28 GAL	28 GAL	TBA	38 GAL	38 GAL	38 GAL	38 GAL
Fresh Capacity	40-GAL	40-GAL	40-GAL	40-GAL	40-GAL	40-GAL	40-GAL	40-GAL	40-GAL	40-GAL	40-GAL	40 GAL	40-GAL	40-GAL	40-GAL	40-GAL	40-GAL	40-GAL	40-GAL	40-GAL	40-GAL



GREY W#LF

Limited Package

- · 12V. High Efficiency, 11 Cubic Foot Residential Refrigerator with Travel Lock
- Chef Select Black Stainless Steel Kitchen Suite Package
- · Cherokee Back up Camera System
- · Cherokee Exclusive Stable Step with Oversized Landing
- · Cherokee Total Control App & Remote Control System
- · External LED Strip Lighting
- External Porch Scare Light
- · Interior & Exterior Ghost Lights
- · Fireplace (not available on all models)
- · Full Hybrid Tub with Shower Surround
- · Kitchen Skylight W/ Shade (N/A on FW)
- Exclusive Solar Thermo Controlled Reflective Tinted Safety Glass Windows

- LED Interior Lights
- LED Strip Lighting (Not available on all models)
- · Light Filtering Sheer Shading Premium Blackout Zebra Blinds
- Matte Black Heavy Duty Spring Assisted Kitchen Faucet Sprayer
- Power Gear™ Frame Technology and Space Saver Rail Design
- Premium Bedding Ensemble and Comforter
- · Premium Wheel Package
- · Ramp Door Patio System (Available on Toyhauler Models Only)
- · Real Blackout Glass, Safety Slam, Friction Hinge Entry Door with Window and Shade Prep
- · Residential Farm Style Black Stainless Steel Sink
- · Seamless Roofing Membrane with Heat Reflectivity
- Suner Kitchen
- · Tire Pressure Monitors
- Spare Tire

- Supersized, Central Air Conditioning Unit (15.000 BTU) with Ouick Cool Air Dump Feature
- Upgraded Sofa with Bolster Arm Rests
- · USB Charging Stations
- Removable Gaucho Brackets (RR Models Only)
- USB Charging Stations
- · Ladder Prep

Base Camp Package

- · Black Waste Tank Flush out Kit
- · Armored Underbelly Tank Enclosure
- Flip Down Travel Rack (Not available on Toyhauler Models)
- Large Exterior Folding Assist Grab Handle
- · Outside Shower with Hot and Cold Water
- · Outside TV Bracket and Hook Ups

- · Power Awning
- RV Grill Ouick Connect

Campfire Package

- · 40" Dinette Drawers x 2 on models with slideouts
- Tankless Water Heater
- Rluetooth Radio
- Cahinets in Redroom
- High Output Attic Fan in Bathroom
- · Oven with Light
- Roof Mounted Ducted Air Conditioner (Not available on units under 26')
- · Sink Cover
- · Skylight over Shower
- Solid Bedroom Doors (Not available on all models)



PRE-DELIVERY INSPECTION FACILITY

20,000 square feet of quality assurance. The bare essentials for a premium product. This state-of-the-art facility gives immediate daily feedback to production for quality assurance in every unit built.



Learn More Scan this barcode using a QR Reader on your smart phone to learn more about Forest River.



A Berkshire Hathaway company





CUSTOMER SATISFACTION



YOUR GREY WOLF DEALER



24/7 EMERGENCY **ROADSIDE ASSISTANCE** WITH VEHICLE PURCHASE*

TOWING JUMP-STARTS TIRE CHANGES FLUID DELIVERY LOCKOUT SERVICE

WINCH-OUT MOBILE MECHANIC **TECHNICAL SUPPORT DEALER LOCATOR SERVICES**



***VALID FOR 1 YEAR FROM DATE OF PURCHASE**

www.ForestRiverBuyLocal.com

Specification Definitions

UVW (Unloaded Vehicle Weight)*- is the typical weight of the unit as manufactured at the factory. It includes all weight at the unit's axle(s) and tongue or pin and LP Gas. The UVW does not include cargo, fresh potable water, additional optional equipment or dealer installed accessories.

*Estimated average based on standard build optional equipment.

CCC (Cargo Carrying Capacity)** - is the amount of weight available for fresh potable water, cargo, additional optional equipment and accessories. CCC is equal to GVWR minus UVW. Available CCC should accommodate fresh potable water

(8.3 lbs per gallon). Before filling the fresh water tank, empty the black and gray tanks to provide for more cargo capacity.

** Estimated average based on standard build optional equipment

Each Forest River RV is weighed at the manufacturing facility prior to shipping. A label identifying the unloaded vehicle weight of the actual unit and the cargo carrying capacity is applied to every Forest River RV prior to leaving our facilities.

The load capacity of your unit is designated by weight, not by volume, so you cannot necessarily use all available space when loading your unit.

All information contained in this brochure is believed to be accurate at the time of publication. However, during the model year, it may be necessary to make revisions and Forest River, Inc., reserves the right to make all such changes without notice, including prices, colors, materials, equipment and specifications as well as the addition of new models and the discontinuance of models shown in this brochure. Therefore, please consult with your Forest River, Inc., dealer and confirm the existence of any materials, design or specifications that are material to your purchase decision. Litho. U.S.A. FOR 1953 W: 2022.11.04