2023 | PRODUCT GUIDE

LEGACY EDITION | SUMMIT SERIES 8 | SUMMIT SERIES 7

TRAIL BLAZER | EXPEDITION | DESTINATION

#### Coachmen Catalina. Behind The Brand.

To our existing owners, future campers joining our Coachmen Catalina families, and partnered dealerships; the difference in a good product versus a great product often lies in the detail designed into the consumer friendly features of a product and the reliability of the product. Our team understands and has the continuous goal, and responsibility of providing top of the line trailers, with an exceptional value, backed by unmatched customer service.

For us to keep providing the best products requires the need to stay innovative and interactive. Through extensive research, incorporating feedback adjustments, and continuing to make changes each year to ensure we are always improving the trailers we provide. Our team is excited that Catalina is able provide a broad selection of choices, through smaller lightweight single-axles trailers, highly sought after conventional travel trailers, toy haulers, and destination trailers. Though we cover several segments, we are focused on ensuring the best possible floorplans in each of our offerings. We understand the importance of quality, and the quality of materials used in our construction, the material used is just the first building block to ensuring you are going to love your Catalina for so many years.

Each trailer receives several levels of thorough inspection throughout the manufacturing process, and again after its completion. For us, quality does not just stop at the trailers we build, that focus continues in the features, designs, comforts, and diversity of layouts to provide the most optimal opportunity to meet and exceed each customers needs. That's still not enough for us, that quality continues is in how we do business; our customer service teams are not only fantastic groups and fun to work with, but are such a valuable part of our dedication to upholding the kind of service, and support for which our Legacy has been built on throughout our incredible history. Not only does this ensure a rewarding customer experience and satisfaction, it also generates excitement and enthusiasm among our Catalina owners, dealership partners, and employees working with our trailers each day!

Thank you for your business,

-The Coachmen Catalina Team

# Table of Contents

Meet The Fleet
Legacy Edition
Legacy Edition Floor Plans
Summit Series 8
Summit Series 8 Floor Plans
Summit Series 7
Summit Series 7 Floor Plans
Trail Blazer
Trail Blazer Floor Plans
Expedition Series
Expedition Series Floor Plans
Destination Series
Destination Series Floor Plans
Standards and Options
Solar Package
Coachmen Owner's Group App



# MEET THE FLEET.





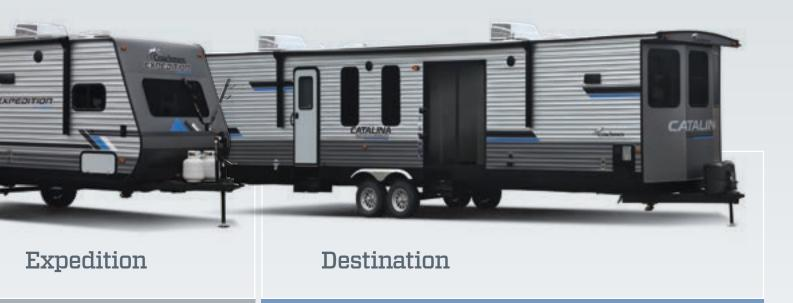
#### Coachmen RV. A Name you can trust since 1964.

At Coachmen, you will find a rich history of commitment from our team members. This commitment extends to our owners and in the pride we have for our brand. The close relationship and service that we share with our owners and our dealers is a quality that others have been trying to mimic throughout our almost 60-year history, and counting.

We rely on the relationships that we have enjoyed with our owners throughout our history. A product that the details are well thought through to being consumer friendly, practical, yet still innovative, is important to Coachmen owners, and that makes it important to us!

Today, Coachmen is stronger than ever as part of Forest River, Inc. So you can have confidence that we will be around to make your ownership worry free for a long time to come. For nearly 60 years, we have built a nationwide network of loyal dealers and service centers who are committed to keeping your RV lifestyle trouble free. No matter where the open road takes you, you are never far from Coachmen's customer service and support.





Leader to the Great Outdoors





# Legacy Edition

The Catalina Legacy Edition line-up offers a little more convenience in a variety of floor plans to suit your needs. Each floor plan we build here at Catalina is carefully thought out with you, the customer, in mind. We pride ourselves on the details with the perfect balance of features and functionality!



Leader to the Great Outdoors




The 313RLTS is one of our most relaxing designs yet. Windows encompass the entire rear living area, so views are certain to impress! Immediate comfort is a sure thing with the thoughtful seating layout, and open concept feeling. No shortage of storage and wardrobe closets in this spacious master bedroom, yes, there is more. This is one of several Legacy Edition designs offering washer/dryer prep for even more luxury.







#### Leader to the Great Outdoors



323BHDSCK

The bunkroom suite in the 323BHDSCK is furnished with a double size loft bed, a single bunk that can be stowed for more room, our versatile COA cube lounge sofa/futon, its own entertainment center, and abundant storage. On the outside, owners can take advantage of our standard large outside camp kitchen, which includes a griddle, dorm-style refrigerator, sink, cabinets, and drawers.







#### FREE

# Legacy Edition PACKAGES

#### PREMIUM JBL AUDIO PACKAGE

- » JBL Aura Head Unit
- » 2 JBL Premium Interior Speakers
- » 2 JBL Premium Exterior Speakers
- » Retail Value: \$299

#### **AMBIENCE PACKAGE**

- » Power Awning w/ Multicolor Customizable LED Strip and Remote
- » 4,000 Lumen Interior Touch Lighting
- » Retail Value: \$599

### CATALINA CONNECT PACKAGE

- » Full 4G LTE Connectivity w/ Included Sim Card
- » Wifi Booster
- » Wifi Extender
- » Retail Value: \$399

## DESIGNER KITCHEN PACKAGE

- » Stainless 12V 10 cu ft Refer
- » Residential Pull Down Faucet
- » Thermofoil Countertops w/ Smooth Drop Edge
- » Deep Basin Farm Style Sink
- » Sink Covers

- » Stainless Range Oven w/ Blue LED Accent Lighting and Flush Mounted Glass Top
- » (2) USB and (2) 110 outlets
- » Retail Value: \$1,890

#### LEGACY EDITION PACKAGE

- » Universal Solar Prep w/ Installed Roof Panel Port
- » LCI One Control
- » Solid Step at Main Entry Door
- » 360 Siphon Roof Vent
- » Skylight above Tub/Shower
- » Bedroom USB and Outlets
- » Gas/Electric DSI Water Heater
- » 12V Roof Vent and Fan in Living and Bathroom
- » 5/8" Tongue and Groove Plywood Flooring
- » Jiffy Sofa w/ Flip Down Cupholder and Easy Access Storage
- » Retail Value: \$1,999

### PREMIUM EXTERIOR PACKAGE

- » Enclosed Underbelly
- » 200lb Flip-Down Cargo Carrying Rack
- » Power Tongue Jack
- » Black Tank Flush
- » LP Quick Connect
- » Hot/Cold Outside Shower
- » Aluminum Fender Skirts
- » Retail Value: \$1,199

TOTAL RETAIL VALUE: \$6,385

Legacy Edition

# Floor plans

Specifications	243RBS
SHIPPING WEIGHT	5,528
CARRYING CAPACITY	1,512
UVW	5,588
GVWR	7,100
HITCH WEIGHT	676
EXTERIOR HEIGHT (INCLUDES A/C)	11' 1"
FRESH WATER CAPACITY [GAL.]	44
GREY WATER CAPACITY (GAL.)	40
WASTE WATER CAPACITY [GAL.]	30
AWNING LENGTH	15'
WHEEL SIZE	15"
EXTERIOR LENGTH (BUMPER TO HITCH)	28' 9"
EXTERIOR WIDTH	96"
INTERIOR HEIGHT (COACH)	81"
AXLES	3500 lbs.





**293**QBCK



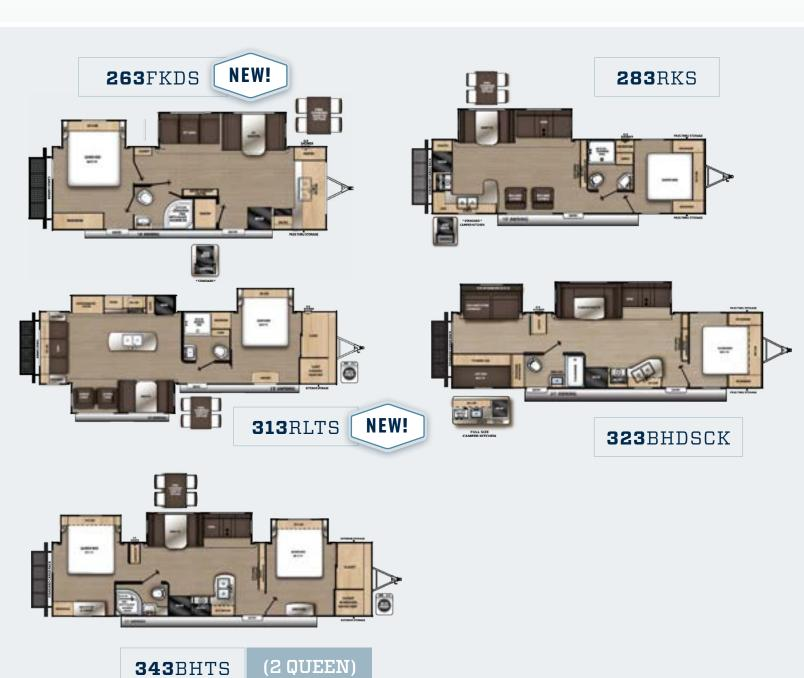




**303**RKDS



263BHSCK	263FKDS	283RKS	293QBCK	303RKDS	313RLTS	323BHDSCK	323QBTSCK	343BHTS	343BHTS2Q
6,472	6,810	6,576	6,824	7,982	8,316	7,804	8,522	8,618	8,438
1,768	1,730	1,664	1,816	1,958	2,125	1,636	1,919	2,122	2,302
6,532	6,870	6,636	6,884	8,042	8,375	7,864	8,581	8,678	8,498
8,300	8,600	8,300	8,700	10,000	10,500	9,500	10,500	10,800	10,800
728	918	840	744	1,086	950	896	1,090	1,142	1,220
11' 1"	11' 1"	11' 1"	11' 1"	11' 3"	11' 3"	11' 1"	11' 1"	11' 3"	11' 3"
44	44	44	44	44	44	44	44	44	44
70	60	70	40	70	40	70	40	70	70
30	30	30	30	30	30	30	30	30	30
18'	18'	15'	18'	21'	10' & 13'	21'	18'	21'	21'
15"	15"	15"	15"	15"	15"	15"	15"	15"	15"
32' 9"	29' 11-7/8"	33' 8"	34' 2"	36' 11"	36' 5"	36' 8"	37' 4"	38' 6"	38' 6"
96"	96"	96"	96"	96"	96"	96"	96"	96"	96"
81"	81"	81"	81"	81"	81"	81"	81"	81"	81"
4400 lbs.	4400 lbs.	4400 lbs.	4400 lbs.	5100 lbs.	5100 lbs.	4400 lbs.	5100 lbs.	5100 lbs.	5100 lbs.



BHTS

Leader to the Great Outdoors





The 261BHS is the perfect mid-size bunkhouse floor plan! The extra wide double over double bunks offers sleeping for the kids and/or adults. Our full size super slide provides a booth dinette and sofa, both with additional storage underneath. Our floor to ceiling shelved pantry really enhances the storage space to round out all your kitchen supply needs.

# Summit Series 8

The Catalina Summit Series 8 is our second carefully designed line up. With tons of features and standards packed in at a very affordable price, the Summit Series 8 is a hit across North America. Featuring 4 family friendly floor plans, the Summit Series 8 has everything that you'll need for your next adventure.



Weighing around 5,000 lbs. dry, the 231MKS is perfect for any adventure! Natural light floods into this trailer from the seven main area windows making it super bright and open, also providing exceptional views. The large rear sofa offers a direct view of the entertainment center and our U-shape dinette slide out opens up the living room while providing convenient additional seating and lounging space.



#### FREE

## Summit Series 8 PACKAGES

### CUSTOMER VALUE PACKAGE

- » LCI One Control
- » Solid Step at Main Entry Door
- » Siphon 360 Roof Vent
- » Black Tank Flush
- » 13,500 BTU Ducted A/C
- » 3 Burner Cooktop w/Flush Folding Glass Top
- » Stainless Range Hood
- » Stainless Microwave
- » Deep Basin Undermount Farm Style Sink
- » Bedroom USB and Outlets
- » 20LB LP Bottles
- » Retail Value: \$1,999

#### AMBIENCE PACKAGE

- » Power Awning w/ Multicolor Customizable LED Strip and Remote
- » 4,000 Lumen Interior Touch Lighting
- » Retail Value: \$599

#### PREMIUM JBL AUDIO PACKAGE

- » JBL Aura Head Unit
- » JBL Premium Interior Speaker
- » JBL Premium Exterior Speaker
- » Retail Value: \$250

### COMFORT & CONVENIENCE PACKAGE

- » 12V 10 cu ft Refer
- » (2) USB and (1) 110 outlets in Kitchen
- » Jiffy Sofa w/ Flip Down Cupholder and Easy Access Storage
- » Retail Value: \$1,199

### EXTERIOR VALUE PACKAGE

- » Universal Solar Prep w/ Installed Roof Panel Port
- » Front Diamond Plate
- » Friction Hinge Door
- » Gas/Electric DSI Water Heater
- » Back Up Camera Prep
- » Battery Disconnect
- » Magnetic Baggage Door Latches
- » Retail Value: \$999

TOTAL RETAIL VALUE: \$5,046

#### Specifications **231MKS** 261BH **261BHS 271DBS** SHIPPING WEIGHT 5,042 4,811 5,530 6,240 CARRYING CAPACITY 1,599 1,529 1,511 1,650 5,589 6,300 UVW 5,101 4,871 GVWR 6,700 6,400 7,100 7,950 HITCH WEIGHT 646 658 515 862 EXTERIOR HEIGHT (INCLUDES A/C) 10'7" 11' 1" 11' 1" 11' 1" FRESH WATER CAPACITY [GAL.] 44 44 44 44 GREY WATER CAPACITY [GAL.] 40 40 40 70 WASTE WATER CAPACITY [GAL.] 30 30 30 30 AWNING LENGTH 15' 15' 21' 18' WHEEL SIZE 14" 14" 15" 15" EXTERIOR LENGTH (BUMPER TO HITCH) 28' 2" 29'11" 30'5" 33' 2" EXTERIOR WIDTH 96" 96" 96" 96" INTERIOR HEIGHT (COACH) 81" 81" 81" 81" 3500 lbs. 3500 lbs. 3500 lbs. 4400 lbs.

### Summit Series 8

# Floor plans



**231**MKS



**261**BH



**261**BHS



271DBS NEW!

Leader to the Great Outdoors





A rare find in the single axle market, our 184BHS double over double bunk beds offer more comfort and flexibility. The large U-shape dinette slide out opens up this floor plan while adding storage underneath and additional sleeping. Our fold down front queen Murphy bed is the ultimate space safer! Enjoy the comfort and convenience of a sofa when the bed is stowed, then easily lower the bed for a good night's sleep.

# Summit Series 7

Very similar in value to our Summit Series 8 line-up, the Summit Series 7 takes the affordability and maneuverability one-step further with four well thought out layouts. For many, it's the first step to getting your family out camping – the versatility and simplicity of the shorter lengths and lighter weights makes creating adventures easier.







#### FREE

## Summit Series 7 PACKAGES

#### **SUMMIT PEAK PACKAGE**

- » LCI One Control
- » Solid Step at Main Entry Door
- » Universal Solar Prep w/ Installed Roof Panel Port
- » Siphon 360 Roof Vent
- » Black Tank Flush
- » 13.5K Upgraded A/C
- » Smooth Metal Radius Front
- » Front Diamond Plate
- » Friction Hinge Door
- » Battery Disconnect
- » Magnetic Baggage Door Latches
- » Jiffy Sofa w/ Flip Down Cupholder and Easy Access Storage (N/A on all Floorplans)
- » Retail Value: \$1,849

#### AMBIENCE PACKAGE

- » Power Awning w/ Multicolor Customizable LED Strip and Remote
- » 4,000 Lumen Interior Touch Lighting
- » Retail Value: \$599

# TOTAL RETAIL VALUE: \$4,097

### PREMIUM JBL AUDIO PACKAGE

- » JBL Aura Head Unit
- » JBL Premium Interior Speaker
- » JBL Premium Exterior Speaker
- » Retail Value: \$250

### COMFORT & CONVENIENCE PACKAGE

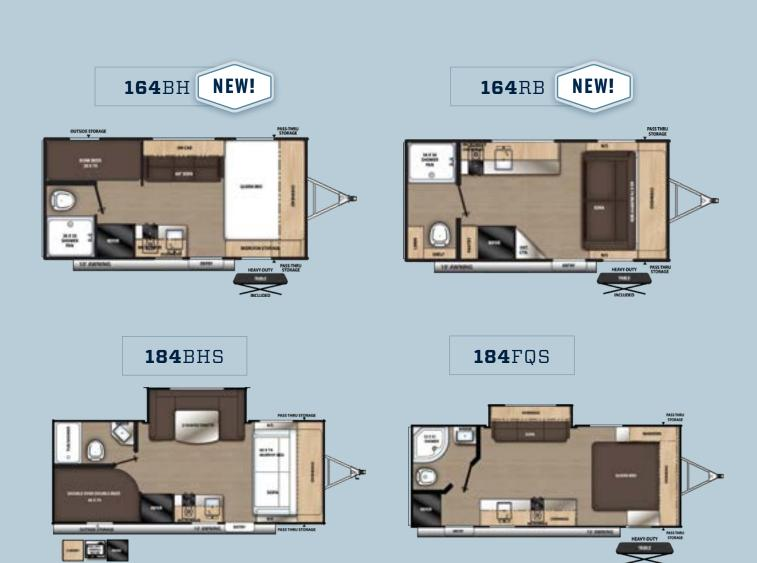
- » 12V 10 cu ft Refer
- » Flush Mount 2-Burner Stove
- » Thermofoil Countertops w/ Smooth Drop Edge
- » Undermount Sink
- » 5/8" Tongue and Groove Plywood Flooring + Bunk and Dinette Bases
- » Screwed Cabinet Construction with Solid Wood Doors
- » ABS Tub/Shower Surround
- » Retail Value: \$1,399




Cracifications				
Specifications	164BH	164RB	184BHS	184FQS
SHIPPING WEIGHT	3,008	3,012	4,162	3,642
CARRYING CAPACITY	1,340	1,363	1,298	1,218
UVW	3,048	3,031	4,202	3,682
GVWR	4,386	4,394	5,500	4,900
HITCH WEIGHT	386	394	492	396
EXTERIOR HEIGHT (INCLUDES A/C)	10' 1"	10' 1"	10' 1"	10'1"
FRESH WATER CAPACITY (GAL.)	44	44	44	44
GREY WATER CAPACITY [GAL.]	30	30	30	30
WASTE WATER CAPACITY [GAL.]	30	30	30	30
AWNING LENGTH	10'	10'	15'	15'
WHEEL SIZE	14"	14"	15"	15"
EXTERIOR LENGTH (BUMPER TO HITCH)	19' 6"	19' 6"	23' 1"	23' 1"
EXTERIOR WIDTH	90"	90"	90"	90"
INTERIOR HEIGHT (COACH)	78"	78"	78"	78"
AXLES	4000 lbs.	4000 lbs.	5200 lbs.	5200 lbs.

### Summit Series 7

# Floor plans








Affordable toy haulers are not just a dream anymore! Our Trail Blazer 28THS and 30THS layouts offer large open garages for total versatility in what you want to haul, a highlight to the 16' of clear space in the award winning 30THS. Higher ceilings, standard Happijac bed systems, a 98 gal. fresh water tank, and optional 30 gal. on-board fuel station really makes for the ultimate experience anywhere your travels take you.

# Trail Blazer

Who would have thought taking your adventures to the next level would be so easy, and look so good! Without question, the Trail Blazer line-up from Coachmen Catalina provides the most affordable, versatile, and best looking toy haulers designed for any outdoor enthusiast.





#### FREE

# Trail Blazer packages

#### PREMIUM JBL AUDIO PACKAGE

- » JBL Aura Head Unit
- » 2 JBL Premium Interior Speakers
- » 2 JBL Premium Exterior Speakers
- » Retail Value: \$299

#### TRAIL BLAZER VALUE PACKAGE

- » Universal Solar Prep w/ Installed Roof Panel Port
- » LCI One Control
- » Solid Step at Entry Door
- » Siphon 360 Roof Vent
- » Skylight above Tub/Shower
- » Bedroom USB and Outlets
- » Gas/Electric DSI Water Heater
- » 12V Roof Vent and Fan in Living AND Bathroom
- » 5/8" Tongue and Groove Plywood Flooring and Dinette Bases
- » Retail Value: \$1,699

#### CATALINA CONNECT PACKAGE

- » Full 4G LTE Connectivity w/ Included Sim Card
- » Wifi Booster
- » Wifi Extender
- » Retail Value: \$399

#### **EXTREME ADVENTURE PACKAGE**

- » 500lb Tie-Downs (10 to 15 per Floor Plan)
- » 15ft ToyLok Steel Cable
- » Rear Loading Cargo Door w/ 3000lb Capacity
- » Black-Out Screen Wall w/ Zip Walk-Thru
- » Retail Value: \$1,160

- » Stainless 12V 10 cu ft Refer
- » Residential Pull Down Faucet
- » Thermofoil Countertops w/ Smooth Drop Edge
- » Deep Basin Farm Style Sink
- » Sink Covers
- » Stainless Range Oven w/ Blue LED Accent Lighting and Flush Mounted Glass Top
- » (2) USB and (2) 110 Outlets
- » Retail Value: \$1,790

#### AMBIENCE PACKAGE

- » Power Awning w/ Multicolor Customizable LED Strip and Remote
- » 4,000 Lumen Interior Touch Lighting
- » Retail Value: \$599

#### PREMIUM EXTERIOR PACKAGE

- » TB Package: Enclosed Underbelly
- » Power Tongue Jack
- » Black Tank Flush
- » LP Quick Connect
- » Hot/Cold Outside Shower
- » Aluminum Fender Skirts
- » Upgraded Aluminum Rims
- » Friction Hinge Door
- » Battery Disconnect
- » Exterior TV Hookups
- » XL Grab Handle at Main Entrance
- » Back-Up Camera Prep
- » Retail Value: \$915

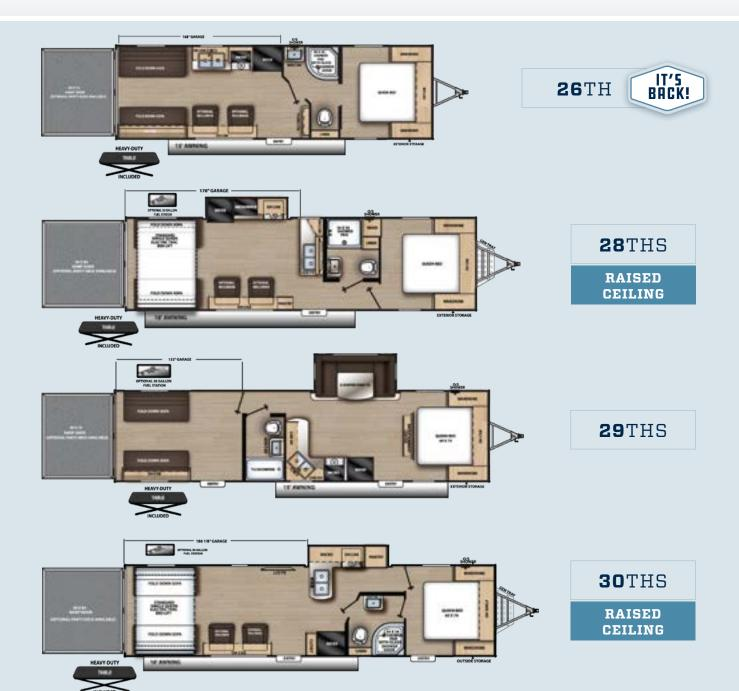
#### **DESIGNER KITCHEN PACKAGE**

TOTAL RETAIL VALUE: \$6,861

Specifications	26TH	28THS	29THS	30THS
SHIPPING WEIGHT	5,427	7,166	7,022	7,540
CARRYING CAPACITY	2,413	3,274	2,718	2,900
UVW	5,487	7,226	7,082	7,600
GVWR	7,900	10,500	9,800	10,500
HITCH WEIGHT	957	1,126	1,206	1,382
EXTERIOR HEIGHT (INCLUDES A/C)	10' 7"	11' 10"	11' 1"	11' 10"
FRESH WATER CAPACITY (GAL.)	44	98	44	98
GREY WATER CAPACITY [GAL.]	40	40	40	70
WASTE WATER CAPACITY [GAL.]	30	30	30	30
AWNING LENGTH	15'	18'	15'	18'
WHEEL SIZE	15"	15"	15"	15"
EXTERIOR LENGTH (BUMPER TO HITCH)	30'	33' 10"	35' 8"	36' 1"
EXTERIOR WIDTH	96"	96"	96"	96"
INTERIOR HEIGHT (COACH)	81"	90"	81"	90"
AXLES	3500 lbs.	5100 lbs.	5100 lbs.	5100 lbs.

### Trail Blazer

# Floor plans



Leader to the Great Outdoors



**192**FQS

The Expedition 192FQS is fantastic for anyone looking for something smaller and lightweight, with versatility to explore from any campground to a remote off the grid paradise! The impressive windows make great opportunities for plenty of natural light, and soaking up the surrounding views. A vast number of upgraded features and a great solar package really make every adventure seem effortless!

# Expedition

Carefully equipped and designed to be extremely lightweight, the Expedition is adventure without limits! Complete with outstanding solar benefits, 1000W inverter, water saver system, our rugged tires, and independent suspension – the expedition is the perfect trailer for the most enjoyable off-grid experiences.









#### FREE

# Expedition PACKAGES

#### PREMIUM JBL AUDIO PACKAGE

- » JBL Aura Head Unit
- » JBL Premium Interior Speaker
- » JBL Premium Exterior Speaker
- » Retail Value: \$250

#### ADVENTURE PACKAGE

- » 200LB Flip Down Rack
- » Jack-It Bike Carrier
- » Rear Mounted Roof Ladder
- » Roof Mounted Kayak Rack Backers.
- » Retail Value: \$799

#### CATALINA CONNECT PACKAGE

- » Full 4G LTE Connectivity w/ Included Sim Card
- » Wifi Booster
- » Wifi Extender
- » Retail Value: \$399

#### AMBIENCE PACKAGE

- » Power Awning w/ Multicolor Customizable LED Strip and Remote
- » 4,000 Lumen Interior Touch Lighting
- » Retail Value: \$599

#### OFF ROAD/OFF GRID PACKAGE

- » 200 Watt 12V Monocrystalline Solar Panel
- » 30 Amp Solar Controller
- » Dexter Torflex Torsion Axles
- » All-Terrain Off Road Trail Tires
- » 1,000 Watt Inverter
- » Battery Monitor
- » Shower Miser Water Saver

- » Battery Disconnect Switch
- » 40 Gal. Fresh Water Tank.
- » Retail Value: \$1,999

#### **EXPEDITION VALUE PACKAGE**

- » LCI One Control
- » 13,500 BTU A/C
- » Flush Mount 2-Burner Stove
- » Siphon 360 Roof Vent
- » Stainless Range Hood
- » 12V 10 cu ft Refer
- » Microwave
- » 12V Fan in Living and Bathroom
- » Deep Basin Undermount Farm Style Sink
- » Two 20LB LP Bottles
- » Bedroom USB Outlets
- » 5/8" Tongue and Groove Plywood Flooring + Bunk and Dinette Bases
- » Jiffy Sofa w/ Flip Down Cupholder
- » Retail Value: \$2,499

#### **EXTERIOR VALUE PACKAGE**

- » SolidStep Entrance Steps
- » Black Tank Flush
- » Front Diamond Plate
- » Upgraded Sport Style Aluminum Rims
- » Friction Hinge Door
- » Gas/Electric DSI Water Heate
- » Back Up Camera Prep
- » Stab Jacks (4), Spare Tire and Carrier
- » Retail Value: \$1,199

TOTAL RETAIL VALUE: \$7,744

#### 192BH 192FQS 192**RB** SHIPPING WEIGHT 3,835 3,948 3,974 CARRYING CAPACITY 1,005 1,032 966 4,008 4,034 3,895 GVWR 4,900 5,040 5,000 HITCH WEIGHT 484 540 512 EXTERIOR HEIGHT (INCLUDES A/C) 10' 4" 10' 4" 10'3" FRESH WATER CAPACITY (GAL.) 44 44 44 GREY WATER CAPACITY [GAL.] 30 30 30 WASTE WATER CAPACITY [GAL.] 30 30 30 AWNING LENGTH 13' 13' 13' WHEEL SIZE 15" 15" 15" EXTERIOR LENGTH (BUMPER TO HITCH) 21'8" 21'8" 21'8" EXTERIOR WIDTH 90" 90" 90" 78" INTERIOR HEIGHT (COACH) 78" 78" AXLES 4500 lbs. 4500 lbs. 4500 lbs.

### Expedition

# Floor plans



**192**FQS









Leader to the Great Outdoors





A proven favorite, the 39MKTS, starts off with a fantastic open concept kitchen and living area design. Love storage? So do we! From end to end, the abundance of cabinetry and storage throughout just keeps on wowing. Whether preparing a delightful dinner for a few, our entertaining a group, the kitchen island lets you stay involved in everything, not to mention it takes the counterspace to the next level. Top it off with an impressive master suite, and even large closet prepped for a washer/dryer.

# **Destination Edition**

Do you have a regular campground spot, site at an RV park, or piece of property that you go disconnect from everyday life and relax? If so, the Catalina Destination Series line-up could be perfect for you or your family. Our Destinations come equipped with a large 18 Cu. Ft. residential refrigerator, Range with 21" oven, higher ceilings, residential showers, and spacious master bedrooms to make them the ultimate home away from home!









#### FREE

## Destination Edition PACKAGES

### CATALINA CONNECT PACKAGE

- » Full 4G LTE Connectivity w/ Included Sim Card
- » Wifi Booster
- » Wifi Extender
- » Retail Value: \$399

### DESIGNER KITCHEN PACKAGE

- » Residential Pull Down Faucet
- » Thermofoil Countertops w/ Smooth Drop Edge
- » Deep Basin Farm Style Sink
- » Sink Covers
- » 21" Stainless Range Oven w/ Blue LED Accent Lighting and Flush Mounted Glass Top
- » (2) USB and (2) 110 outlets
- » Retail Value: \$815

### HOME ENTERTAINMENT PACKAGE

- » 39" Entertainment TV
- » Swing Arm TV Bracket
- » JBL Aura Head Unit
- » 2 JBL Premium Interior Speakers
- » 2 JBL Premium Exterior Speakers
- » Retail Value: \$499

### DESTINATION VALUE PACKAGE

- » Universal Solar Prep w/ Installed Roof Panel Port
- » LCI One Control
- » 15K Ducted A/C
- » Siphon 360 Roof Vent
- » Glass Step-In Shower w/ ABS Surround
- » 5/8" Tongue and Groove Plywood Flooring + Bunk and Dinette Bases
- » Bedroom USB and Outlets, Living Room and Master Bedroom Ceiling Fans w/ Wall Switch
- » Aluminum Rims
- » Friction Hinge Door(s)
- » Power Vent Fan in Living Room and Bathroom
- » Retail Value: \$2,299

#### **EXTENDED STAY PACKAGE**

- » Fireplace in Living Room
- » Residential Style Trifold Sofa, Serta Mattress
- » Washer/Dryer Prep (Per Floorplan)
- » LP Quick Connect
- » 10 Gallon G/E DSI Water Heater
- » Exterior TV Hookups
- » Black Tank Flush
- » Hot/Cold Outside Shower
- » XL Grab Handle at Main Entrance, Battery Disconnect
- » 4,000 Lumen Interior Touch Lighting
- » Retail Value: \$1,225

TOTAL RETAIL VALUE: \$5,237

#### SHIPPING WEIGHT 9,480 9,350 9.702 9,610 CARRYING CAPACITY 1,460 1,590 1,238 1,330 9,540 9,410 9,762 9,670 UVW GVWR 11,000 11,000 11,000 11,000 HITCH WEIGHT 1,330 1,494 1,130 1,110 EXTERIOR HEIGHT (INCLUDES A/C) 11'8" 11'8" 11'8" 11'8" FRESH WATER CAPACITY [GAL.] 44 44 44 44 GREY WATER CAPACITY [GAL.] 80 80 80 80 \*\*\* WASTE WATER CAPACITY [GAL.] 40 30 30 40 21' 15' AWNING LENGTH 18' 21' WHEEL SIZE 15" 15" 15" 15" EXTERIOR LENGTH (BUMPER TO HITCH) 40' 11" 40' 11" 40' 11" 40' 11" 96" EXTERIOR WIDTH 96" 96" 96"

84"

5100 lbs.

**39FKTS** 

**39MKTS** 

84"

5100 lbs.

**39RLTS** 

84"

5100 lbs.

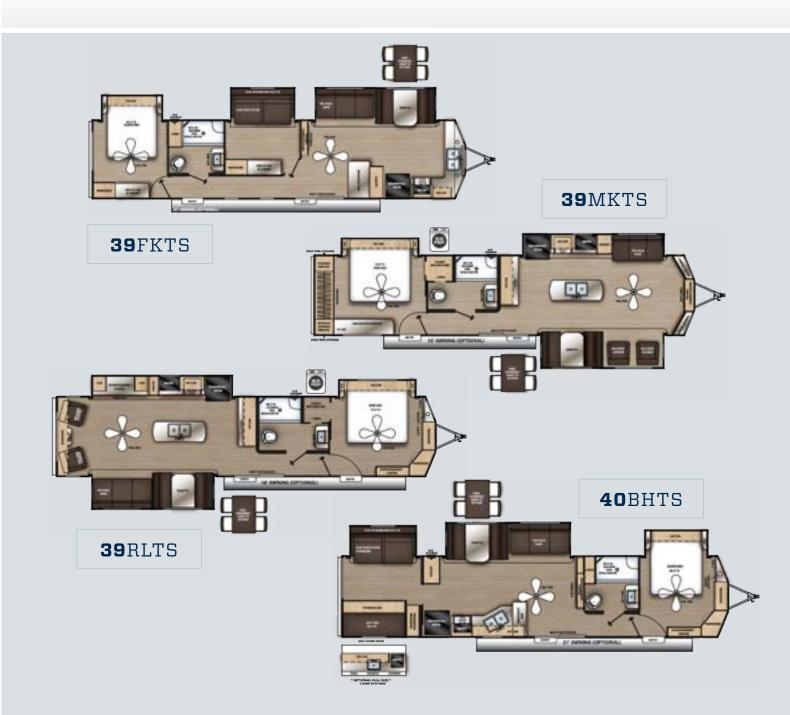
**40BHTS** 

84"

5100 lbs.

#### Destination

# Floor plans



INTERIOR HEIGHT (COACH)

AXLES

# CATALINA Standards & Options

Exterior Features LEGACY SUMMIT 8 SUMMIT 7 TRAILBLAZER EXPEDITION DES	TINATION
Flip Down Cargo Rack w/200lb. Cap. P P	_
Electric Awning w/Multicolor LED Strip & Remote P P P P P	0
Black Tank Flush P P P P	P
Battery Disconnect Switch P P P P P	P
Siphon 360 Holding Tank Roof Vent P P P P P	P
Electric Tongue Jack P P O	
Heavy Duty Standard Tonque Jack - S S - S	S
Outside Utility Shower w/ Hands Free Holder P - P S	P
[2]20lb. LP Tanks, [1] Summit Series 7's S P S S P	S
BlackABS LP Bottle Cover S - S -	S
LP Quick Connect P w/CK W/CK P -	P
Flush Mount Baggage Doors w/Radius Corners S S S S S	S
Diamond Plate Rock Guard S P S S P	
Stabilizer Jacks S S S P	S
G20 Tinted Privacy Windows S S S S S	
Front Landscape Picture Window 263FKDS S	
Premium JBL Exterior Speakers(s)         P         P         P         P         P	P
Friction Hinge Door P P P P P	P
Radius Cornered Fiberglass Entry Door S S S S S	S
Exterior 110V G.F.C.I Protected Receptacle SSSSSSSSSSSSSSSSSSSSSSSSSSSSSSSSSSSS	
Exterior RG-6 Coax Cabling and Satellite Prep S S S S S	
Exterior TV Hookup P P S	 P
Rain Gutters with Drip Spouts S S S S	S
SolidStep Entrance Steps IPO Flip-Down Steps [Main Entrance Only] P P P P P	-
Flip Down Steel Steps 0 0 0 0 0	
XL Swing Arm Entry Assist Handle (Main Entrance Only)  S P -	P
Rear View Camera Prep P P P P	<u>.</u>
Full Size Exterior Camp Kitchen (323BHDSCK, 323QBTSCK, 343BHTS)  S	0
Exterior Camp Kitchen + Storage [263BHSCK, 271DBS, 293QBCK]   S	
Exterior Camp Kitchen [263FKDS, 283RKS, 303RKDS]	
Residential Sliding Glass Patio Door	S
Large Front Bay Windows	S
15' Toy Loc Cable P -	
Lockable Ramp Door Latches S -	
Rear LED Loading Lights S -	
Bottle Openers [Exterior Camp Kitchens] S S S	S
Pets - "Leash Link" Quick Hookup D-Ring S S S S	S
Rear Mounted Roof Ladder P	-
Jack-It Bike Carrier P	_
1,000 Watt Inverter P	-
Universal Solar Prep w/Roof & Chg. Contoller Connections & Wiring P P P P P	P
Peak Performance Solar Package 0 0 0 P	0
- 30Amp Solar Charge Controller	0
- 200 Watt Roof Mounted Solar Panel 0 0 0 P	0

Safety Features	LEGACY	SUMMIT 8	SUMMIT 7	TRAILBLAZER	EXPEDITION	DESTINATION
Smoke Alarm	S	S	S	S	S	S
LP/CO Gas Detector	S	S	S	S	S	S
Fire Extinguisher	S	S	S	S	S	S
Fire Escape Windows	S	S	S	S	S	S
Entrance Door Window	S	S	S	S	S	S
Dead-Bolt Lock on Entry Door	S	S	S	S	S	S
SafeRide RV Motor Club (1 YR Roadside Assistance)	S	S	S	S	S	S



Construction & Equipment Features	LEGACY	SUMMIT 8	SUMMIT 7	TRAILBLAZER	EXPEDITION	DESTINATION
Cambered Structural Steel I-Beam Frame	S	S	S	S	S	S
New Road Defense Chassis Powder Coating	S	S	S	s	s	S
Full Length Frame Outriggers	S	S	S	s	s	S
5/8" Tonque & Groove Plywood Floor Decking	P	Р	Р	P	P	Р
2"x3" Floor Joists on Approximately 12" Centers	S	S	-	S	<u> </u>	S
2"x2" Floor Joists on Approximately 12" Centers	-	-	S	-	S	
5" Floor To Frame Steel Lag Bolts (4" Summit 7/Expedition)	S	S	S	S	s	S
Enclosed, Fully Sealed Corrugated Underbelly	Р	-	-	P	-	0
Darco Subfloor Protective Wrap/Enclosure	S	S	S	S	S	S
Seamless Alpha Roof Membrane with Lifetime Warranty	S	S	S	S	S	S
Cross-Braced Engineered Roof Trusses w/5" Crown	S	S	S	S	S	S
3/8" Fully Decked Walk-On Roof	S	S	S	S	S	S
Screwed Cabinet Construction w/Pocket Bored Lumber Core Stiles	S	S	P	S	S	S
Hardwood Cabinet Doors	S	S	Р	S	s	S
5/8" Plywood Under Bed & Dinette Base	Р	Р	Р	P	Р	Р
84" Interior Height (7')	-	-	<u> </u>	<u> </u>	<u> </u>	S
81" Interior Height (6' 9")	S	S	-	S	-	-
78" Interior Height [6'6"]	-	-	S	-	S	-
Easy-Trac Rack and Pinion Through Frame Main Slide-Out(s)	S	S		S	-	S
Schwintek Slide Out	Bed-Slide	-	S	S	S	Bed-Slide
R-7 Fiberglass Insulation Throughout	S	S	S	S	S	S
Shower Miser Water Saver	-	-	-	-	P	-
6 Gal. Gas/Electric DSI Water Heater	Р	Р	S	P	P	-
10 Gal. Gas/Electric DSI Water Heater	-	-	-	-	-	P
Water Heater By-Pass Winterization Kit	S	S	S	S	S	S
12V Demand Water Pump	S	S	S	S	S	S
Premium Exterior Graphics Package	S	S	S	S	S	S
Upgraded Front Graphics Design	S	-	-	S	-	-
Platinum .024" Aluminum Exterior w/.030 Skirt Metal	S	S	S	S	S	S
Smooth HD Aluminum Radius Front	S	S	Р	S	S	-
Polished HD Aluminum Fender Skirts	Р	-	-	P	-	S
Oversized Off-Road Fender Flaires	-	-	-	-	S	-
Spare Tire, Carrier, and Cover (N/A 164BH, 164RB)	S	S	0	S	P	0
Dexter EZ Lube Axles w/Leaf Spring Suspension	S	S	S	S	-	S
Dexter Torflex Torsion Axle w/ Independent Suspension	-	-	-	-	P	-
All-Terrain Tires	-	-	-	-	Р	-
3" Lift Kit	-	-	-	-	S	-
Built In Roof Backers - Kayak Rack Prep	-	-	-	-	Р	-
Self Adjusting Brakes	S	S	S	S	S	S
Roto-Cast Holding Tanks	S	S	S	S	S	S
Bumper w/ Drain Hose Carrier and End Caps	S	S	S	S	S	S
35,000 BTU Auto-Ignition Furnace w/Wall Thermostat [N/A 261BH & 283RKS]	S	S	-	-	-	S
30,000 BTU Auto-Ignition Furnace w/Wall Thermostat [261BH & 283RKS Only]	S	S	-	S	-	-
20,000 BTU Direct Furnace w/Wall Thermostat	-	-	S	-	S	-
Residential In-Floor Ducted Heat (N/A 261BH)	S	S	-	-	-	S
Flex Ducted Cabinet/Wall Heat [261BH Only on Summit 8]	-	S	-	S	-	-
13,500 BTU Fully Ducted A/C	S	Р	-	S	-	-
13,500 BTU Central A/C	-	-	Р	-	Р	-
15,000 BTU Fully Ducted A/C	0	0	-	0	-	Р
30 Amp Elect. Service w/ 100v 45-Amp Power Covt.	S	S	S	S	S	-
50 AMP Elect. Service (Standard on 303RKDS, 313RLTS, & 343BHTS) *see options	S	-	-	-	-	S
Upgraded Aluminum Wheels	Р	-	-	Р	Р	S
Rugged Pro Black Steel Wheels	-	S	S	-	-	-
Magnetic Hands Free Baggage Door Latches	S	P	P	S	S	S

Interior Features	LEGACY	SUMMIT 8	SUMMIT 7	TRAILBLAZER	EXPEDITION	DESTINATION
† One Control Smart RV Tech Monitor Panel (uses LCI OneControl - App)	P	P	P	P	P	P
† RV-LINK 4G LTE Remote Connect, WiFi, Booster, and Extender	Р	<u> </u>	<u> </u>	 P	 P	Р
Premium Audio JBL Aura Cube Multi-Zone Function Media Center		P	P	Р	P	P
Premium JBL Interior Speaker[s]	 Р	P	 P	 P	 P	Р
10 Cu. Ft. 12V Refrigerator		P		P	P	-
18 Cu. Ft. Residential Refrigerator	<u> </u>	<u> </u>	<u> </u>	<u> </u>	<u>.</u>	S
Seamless Thermofoil Countertops Throughout	P	S	Р	P	S	P
Under-mount Farm Style Sink	 Р	Р	 P	 P	P	 P
Residential Kitchen Faucet w/Pull Down Sprayer		<u>-</u>	<u>-</u>	P	<u> </u>	P
High Rise Bullet Style Kitchen Faucet	<u> </u>	S		<u> </u>	S	<u>.</u>
Flush Counter Split Kitchen Sink Covers	P	-	<del>-</del>	P	<del>-</del>	P
Salvaged Light Oak Cabinets	 S	S	S	 S	S	 S
3 Burner SST Range w/Flush Glass Top & LED Accent's	Р	-	-	P		
3 Burner High Output Cooktop w/Flush Glass Top	<u> </u>	P		<u> </u>		
2 Burner High Output Cooktop w/Flush Glass Top		<u> </u>	Р		P	
3 Burner SST Range w/Flush Glass Top & LED Accent's [21" Oven]	<u> </u>		<u> </u>			Р
Slim Line Range Hood	s	 P	s	s	P	r S
SST Microwave W/Glass Turn Table	s	Р	s	s	г Р	s
Congoleum Woodplank Linoleum Flooring	s	 S	s	s	 S	s
	P	P	P	P	P	s
4000 Lumin LED Interior Lighting  Directional Master Bed Reading Lights	<u> </u>	<u> </u>	<u> </u>	<u> </u>		s
Residential Tri-Fold Sofa	0			0	<del>-</del>	3 Р
	Р	<u>-</u> Р	<u>-</u> Р	U	192FQS	r
Jiffy Sofa w/Flip Down Cup Holder/Arm Rest	Р	Р	Р	-	•	
Easy Access Kickboard Storage Underneath Jiffy Sofa (Per Floorplan)	<u> </u>				-	<u>-</u>
Murphy Bed Sofa (Per floorplan)			\$ -	-		
Designer Wall Light Main Slide Room	S	-		S	-	S
Hard Valance Window Treatments	S	S	S		S	S
Pedestal Thermofoil Dinette Table (N/A 192FQS)	S	S	184BHS	29THS	S	S
Portable Dinette Table (N/A 184BHS)	-	-	S	S	S	-
Under Bench Dinette Storage (Per Floorplan)	S	\$	S	29THS	S	S
Easy Access Booth Dinette Storage Doors	S	-	-	29THS	-	S
12V 14" Living Room Power Vent Fan	Р	-	-	Р	Р	Р
12V 14" Bathroom Power Vent Fan	P	S	S	P	Р	Р
Marine Toilet with Foot Flush	S	S	S	S	S	S
ABS Tub/Shower Surround w/Shelves	S	S	Р	S	S	S
Skylight Above Tub/Shower	P	-	-	P	-	S
Glass Step-In Shower w/ABS Surround (Per Floorplan)	S	S	-	S	-	Р
Medicine Wall Cabinet with Mirror (Cabinet N/A - Summits)	S	S	S	S	S	S
Bedroom Surface Mounts USB Ports (Each Night Stand)	Р	Р	S	P	Р	Р
Kitchen USB's & Outlets	P	Р	S	P	S	Р
USB Surface MountS Near Bunk Beds	S	S	\$	-	S	S
Solid Master Bedroom Door(s) (Per Floorplan)	S	S	-	S	-	S
Solid Bunk Room Door (Per Floor Plan)	S	-	-	-	-	S
Full Length Night Stands (N/A Bed Slide-Outs)	S	S	-	S	-	-
Mirrored Wardrobes in Master Bedroom	S	S	-	S	-	S
Master Bedroom Overhead Cabinets	S	-	-	S	S	S
Master Bedroom Overhead Shelf	-	S	S	-	-	-
Underbed Storage w/Separation from Outside Front Storage	S	S	-	S	-	S
Designer Fitted Master Bed Sheet	S	S	S	S	S	S
Teddy Bear Bunk Mats	S	S	S	-	S	S

<sup>†</sup> ONE CONTROL APP and RV LINK WiFi/LTE Connections (included) www.magnadyne.com/Catalina

Interior Features (Cont.)	LEGACY	SUMMIT 8	SUMMIT 7	TRAILBLAZER	EXPEDITION	DESTINATION
Full Lino in Slide-Outs and Bedrooms (Carpetless)	S	S	S	S	S	S
Raised Ceiling w/Cargo Area HappiJac Bed Lift (28THS, 30THS)	-	-	-	S	-	-
500LB. Tie Down - 10-12 Ties per Floorplan	-	-	-	Р	-	-
Rear Loading Cargo Door w/3000lb. Capacity	-	-	-	Р	-	-
Black Out Screen Wall w/Zip Walk-Thru & Windows	-	-	-	Р	-	-
Rock Run Reinforced Interior Drive On Wheel Wells (26TH Only)	-	-	-	S	-	-
39" TV	-	-	-	-	-	Р
Swing Arm TV Bracket	-	-	-	-	-	Р
Fireplace w/Electric Heater in the Living Room	0	-	-	-		Р
Ceiling Fans in Living Room and Master Bedroom w/Wall Switch	-	-	-	-	-	Р
Premium Serta Mattress	-	-	-	-	-	Р
Washer/Dryer Prep (303RKDS, 313RLTS, 343BHTS, 39MKTS, 39RLTS)	S	-	-	-	-	Р

<sup>†</sup> ONE CONTROL APP and RV LINK WiFi/LTE Connections (included) www.magnadyne.com/Catalina

Options	LEGACY	SUMMIT 8	SUMMIT 7	TRAILBLAZER	EXPEDITION	DESTINATION
7 Cu. Ft. LP Gas/Electric RV Refrigerator w/Reversable Door Inserts	0	0	0	0	0	-
15,000 BTU Ducted A/C IPO 13.5 A/C	0	0	-	0	-	Р
Enclosed, Fully Sealed Currugated Underbelly	Р	-	-	Р	-	0
50 Amp Service w/ 2nd 13.5 A/C (N/A 243RBS, 263BHSCK, 283RKS, 6 26TH)	0	-	-	0	-	-
50 Amp Service w/2nd A/C Prep (N/A 243RBS, 263BHSCK, 283RKS, 6 26TH)	0	-	-	0	-	-
2nd 13,500 BTU A/C	-	-	-	-	-	0
Peak Performance Solar Package - 30A Controller w/ 200W Panel	0	0	0	0	Р	0
Free Standing Table w/4 Chairs (N/A U-Dinette Floorplans)	0	-	-	-	-	0
Tri-Fold Hide A Bed Sofa	0	-	-	29THS	-	Р
Fireplace w/Electric Heater in the Living Room	0	-	-	-	-	Р
Steel Fold-Down Steps ipo SolidStep Entrance Steps	0	0	0	0	0	-
Full Size Exterior Camp Kitchen [40BHTS]	-	-	-	-	-	0
Exterior Camp Kitchen (184BHS)	-	-	0	-	-	-
Electric Tongue Jack	S	-	-	S	0	-
Roof Mounted Kayak Rack	-	-	-	-	0	-
2nd Queen Bed IPO Bunkroom & Camp Kitchen (343BHTS Only)	0	-	-	-	-	-
GE Washer/Dryer Combo Unit (Per Floorplan)	0	-	-	-	-	0
Ramp Door Patio & Railing System	-	-	-	0	-	-
Electric Awning w/Multicolor LED Strip & Remote	Р	Р	Р	Р	Р	0
Spare Tire w/ Tire Carrier [N/A 164BH/164RB]	S	Р	0	S	Р	0
Non-Self Contained w/Porcelain Toilet	-	-	-	-	-	0
Detachable Hitch	-	-	-	-	-	0
Fuel Station w/ 30 Gallon Fuel Tank [N/A 26TH]	-	-	-	0	-	-
CSA Standards	0	0	0	0	0	0

# SOLAR ON BOARD

Coachmen Catalina RVs Now Equipped with Universal Solar Prep Wiring

# **CATALINA**



**Optional Peak Performance 200W Solar Kit Available** 





Extends battery life by



No generator required to run



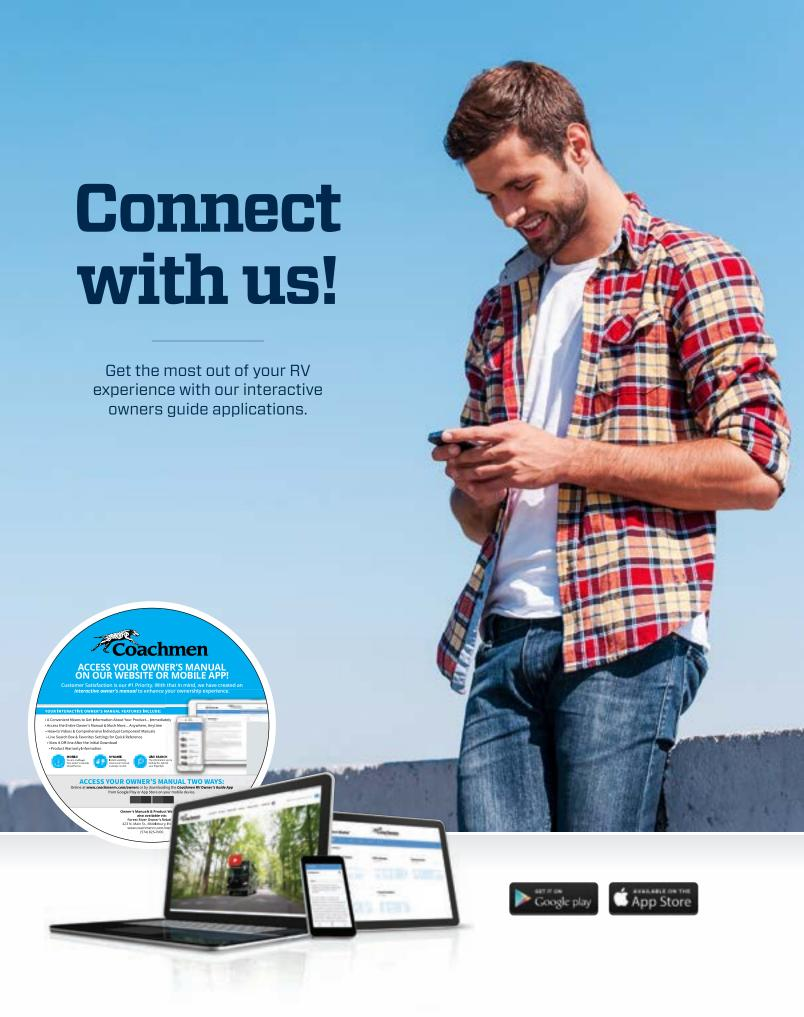
to explore remote, offgrid locations



and safe power source



Alternative to generato



It's not just one thing that makes a great trailer, it's a combination of the right features, innovative functional designs, a care for quality that withstands a life full of adventures. Your families confidence to explore far off the beaten path, while enjoying comforts from home, has never been so affordable. No matter where you look, there's a lot to like throughout the Catalina line up.









GVWR (Gross Vehicle Weight Rating) - is the maximum permissible weight of the unit when fully loaded. It includes all weights, inclusive of all fluids, cargo, optional equipment and accessories. For safety and product performance do NOT exceed the GVWR. // GAWR (Gross Axle Weight Rating) - is the maximum permissible weight, including cargo, fluids, optional equipment and accessories that can be safely supported by a combination of all axles. // UVW (Unloaded Vehicle Weight)\* - is the typical weight of the unit as manufactured at the factory. It includes all weight at the unit's axle(s) and tongue or pin and LP Gas. The UVW does not include cargo, fresh potable water, additional optional equipment or dealer installed accessories. \*Estimated Average based on standard build optional equipment. CCC (Cargo Carrying Capacity)\*\* - is the amount of weight available for fresh potable water, cargo, additional optional equipment and accessories. CCC is equal to GVWR minus UVW. Available CCC should accommodate fresh potable water (8.3 lbs per gallon). Before filling the fresh water tank, empty the black and gray tanks to provide for more cargo capacity. \*\* Estimated average based on standard build optional equipment. Each Forest River RV is weighed at the manufacturing facility prior to shipping. A label identifying the unloaded vehicle weight of the actual unit and the cargo carrying capacity is applied to every Forest River RV prior to leaving our facilities. The load capacity of your unit is designated by weight, not by volume, so you cannot necessarily use all available space when loading your unit.

All information contained in this brochure is believed to be accurate at the time of publication. However, during the model year, it may be necessary to make revisions and Forest River, Inc., reserves the right to make all such changes without notice, including prices, colors, materials, equipment and specifications as well as the addition of new models and the discontinuance of models shown in this brochure. Therefore, please consult with your Forest River, Inc., dealer and confirm the existence of any materials, design or specifications that are material to your purchase decision.

To learn more about Coachmen RV and our products and see how Coachmen is leading the great outdoors, visit www.coachmen.v.com

Coachmen Industries 423 N. Main St., Middlebury, IN 46540 Phone: 574-825-5821 CHM2116





#### Learn More

Scan this barcode using a QR Reader on your smart phone to learn more about Forest River.



YOUR CATALINA DEALER

WE ARE PROUD OF OUR COACHMEN FAMILIES.
SHARE YOUR MEMORIES AT:



