







02	Company History
04	Key Features
06	Chassis Features
08	Unity
10	Unity Floorplans
12	Unity Murphy Bed Lounge
14	Unity Murphy Bed
16	Unity FX
18	Unity Corner Bed
20	Unity Rear Lounge
22	Unity Twin Bed
24	Unity Design
28	Unity Options
30	Unity Specifications
32	Wonder
34	Wonder Floorplans
36	Wonder Murphy Bed Lounge
38	Wonder Rear Lounge
40	Wonder Rear Twin Bed
42	Wonder Front Twin Bed
44	Wonder Design
48	Wonder Options
50	Wonder Specifications

Owners' Resources



Our vision is to be a premier company. We're inspired by the freedom to explore and driven by a commitment to growing our community.

Our story began in 1965 when P.W. Enns, who owned a plumbing and heating business in Winkler, Manitoba, Canada, took an interest in manufacturing travel trailers while visiting Elkhart, Indiana, on a volunteer trip. Arriving home with his newfound business venture, he enlisted the help of his two sons-in-law, Philipp R Ens and Peter Elias. With enthusiasm and energy Triple E was born. The three Es – Enns, Ens, and Elias – became the components of our name, Triple E Recreational Vehicles.

The company started with great modesty. What began as a family-owned operation, with a small group of employees, has today developed into one of North America's leading RV manufacturers. Over the years many different models were introduced. From travel trailers, fifth-wheels, Class A motorhomes to our current line-up of Class C motorhomes, these products represent over 55 years of hard work, and hundreds of thousands of hours of commitment and dedication from our employees.

Triple E is fortunate to be located in an area with a rich cultural heritage. Our employees are highly skilled craftspeople with strong work ethic and unwavering dedication. Our commitment to quality and listening to our customers' invaluable feedback has been the foundation of our success. We have seen many changes within the RV industry and, today, Triple E remains one of the last surviving RV manufacturers in Canada.

We look to the future with renewed energy and optimism. The company has strong leadership and an excellent workforce. Our products are recognized as some of the finest in the industry. The next generation of our company is driven by innovation while remaining committed to our long-standing history of quality craftsmanship.

Over 55 years later our vision remains committed to being a premier company. We're inspired by the freedom to explore and driven by a commitment to growing our community of employees, customers, dealers, suppliers, and our local community. May you experience the joy of companionship, surprise and adventure, as the road leads you on your journey ahead.



1965

The Beginning

Triple E was incorporated on October 17, 1965.



1972

Staff Dedication

The company contemplated shutting its doors. It was the dedication, loyalty, and work ethic of laid off staff that would characterize the Triple E community. The staff called a meeting with management and offered their labour, free of charge, to re-build the plant.

1990

25th Anniversary

The product line up included the Empress, the Empress SE, and the Regency. The Class C Regency continued to gain popularity, offering all the amenities, design and features that a Class A offered, in a more compact unit.

2002

The First Mercedes-Benz Class B Leisure Travel Vans was the first North American manufacturer to produce a Class B Motorhome on the 21.5-foot Mercedes-Benz Sprinter 2500 Cargo Van.



2009

An Industry First

Triple E launched the Unity by Leisure Travel Vans – the industry's first Class C motorhome with a queen size Murphy bed built on a Mercedes-Benz chassis. The Unity quickly became recognized as one of Triple E's most innovative product introductions.



1967

Canada's First Motorhome Prototype

"The Caravan" was constructed on a salvaged Ford Truck Chassis, fully equipped with toilet facilities, hot and cold running water, shower, oven, refrigerator, and wall-to-wall carpeting. 1969

Acquisition of Triple E

Jim Pattison, of Neonex Leisure Products, acquired a controlling interest in Triple E in 1969. Triple E welcomed his business expertise and marketing skills to aid in its rapid growth. 1970

The Original Motorhome Chassis

With no chassis' in GM's lineup suitable for a motorhome addition, P.W. Enns modified a GM truck chassis to create his vision.

One year later, GM introduced an RV chassis utilizing similar engineering modifications.

1972

972

Fire Destroys the Entire Operation
Fire spread through the factory,
tragically claiming the life
of General Manager, Henry
Schellenberg of the Motorhome
division.

1974

Triple E Canada Restored

During the economic downturn and two years after fire destroyed the plant, Phil Ens, and P.W. Enns bought back the company. Triple E Canada was restored to family ownership. 1978

Leisure Travel Vans Begins

Leisure Travel Vans was founded in 1978 by Reg and Saide Harder in Gretna, Manitoba. 1987

International Expansion

Triple E expanded internationally targeting countries including Germany, Sweden, Holland, Norway and Japan.



1988

Launch of the Empress

The Empress SE was launched in Canada, featuring a 45° sloped windshield for increased visibility, an abundance of storage space, and four season capabilities.



2005

40th Anniversary

Triple E celebrated its 40th Anniversary and held a customer rally featuring the full lineup of products: Class A and C motorhomes, travel trailers and fifth wheels.



2005

The Serenity

Leisure Travel Vans launched the widebody Freedom 2 Serenity, built on the Mercedes-Benz Sprinter 3500 cab chassis. The model featured a full fiberglass body, a separate sleeping area, and a bathroom equipped with a full corner shower, toilet, sink and vanity.

2008

Triple E Acquires Leisure Travel Vans

The Class B van manufacturer was located in Morden, Manitoba just seven miles down the road from Triple E.

2010

Consolidation

As a result of the economic state of the RV manufacturing industry in North America during the great recession, Triple E RV and Leisure Travel Vans were consolidated into one operation. Triple E made the decision to discontinue Class A, travel trailer and fifth wheel production and focus on the Class B and C markets.



2012

Free Spirit SS

Leisure Travel Vans released the Free Spirit SS, a Sprinter Van chassis featuring a built-in slide-out. This innovative floorplan proved to be another very successful product innovation. 2015

50th Anniversary

Leisure Travel Vans redesigned the exterior of its flagship Unity to a sleek European contoured fiberglass design. 2016

Wonder Launch

Leisure Travel Vans expanded its product offering with the introduction of the Wonder Class C built on the new Ford Transit chassis.



Key Features

Premium Finishes

We design modern, inviting interiors that are warm and welcoming, with high style and quality standards. All Leisure Travel Vans are finished using only the most exceptional, premium-quality materials such as Ultraleather*, Corian*, and FENIX NTM*.

Ultraleather®

Relax into beautiful upholstery that you can trust to hold up through years of adventures and getaways. Ultraleather is a leading synthetic leather that resists staining, cracking, and general wear.





Premium Cabinetry Finishes

Our premium cabinetry finishes lend a uniquely European design sensibility to your living space. Modern yet timeless, your cabinets will look great for years to come.



2000 W Inverter

The 2000 W Pure Sine Wave Inverter provides plenty of capacity for running your 120 V devices, as well as an inverted microwave plug. (Inverted microwave plug requires optional Lithium batteries)



Table Mount System

Unity RL, Wonder RL, RTB Our innovative swiveling table mount system is strategically placed in multiple locations, allowing you to easily reconfigure your spaces to suit your needs.





Optional FENIX NTM®

The perfect combination of easy to care for and esthetically appealing, the FENIX NTM* matte surfaces used throughout our interiors are scratch-resistant, anti-fingerprint, and anti-bacterial.



LED Lighting Including Accent Lighting

Interior and exterior LED lighting provides pure, bright light with long-lasting bulb life. In addition, integrated ceiling and floor accent lighting add mood and elegance.





Murphy Bed Configurations

Unity MB, FX, RL, Wonder RL From our very first models to today's modern floorplans, innovative use of the Murphy bed has set our RVs apart. Whichever floorplan you choose, you'll find flexible living spaces and a surprising amount of space in a small footprint.



Curved Cabinetry

Designed to flow with the lines of your Leisure Travel Van and make clever use of space, our signature curved cabinetry is found in all models and is available in multiple finishes.



Optional Lithium Batteries

Embrace an extra level of carefree with optional lithium batteries. With more usable capacity, maintenance-free operation, and a longer lifespan, you'll spend less time thinking about your battery levels and more time exploring.

Truma AquaGo Comfort Plus Water Heater

Enjoy the comfort and luxury of instant hot water from every tap, thanks to the Truma AquaGo Comfort Plus water heating system, standard on all Leisure Travel Vans models.



Day-Night Roller Shades

Regulate interior temperatures and ensure daytime privacy without compromising the view with Day Shades. Sleep well with Night Shades in a blackout fabric that blocks 100% of the light at night.





Optional Inflatable Bed System

Unity TB, RL, Wonder RL, RTB Accommodate overnight guests with the optional innovative bed system. In select models, your dinette, which comfortably seats four around a removable table, makes clever use of the front swivel chairs to conveniently convert into a bed.



Leisure Lounge Systems

Flexibility and comfort come

to the Leisure Lounge Plus for

dual oversized Ultraleather® swivel

power recliners (Unity MB only).

Leisure Lounge Systems, allowing for custom lounge configurations for dining, working, or relaxing as you move through your day. At night, the large Murphy bed and customizable headrest take comfort to another level. Upgrade

standard with the patented

Unity MB, FX

When cooking or washing up, you'll love the large 16-inch-diameter galley sink, complimented by a stylish high-arc faucet. It's another way we bring the comforts of home to RV life.

Stainless Steel Galley Sink



Enjoy more time spent in the great outdoors with an optional integrated exterior table that makes cooking and eating outside even more convenient. When not in use, the table conveniently folds up to fit inside your exterior storage compartment.



Vacuum-Bonded Construction

Quality will always come first, and we build products that are meant to last. The walls and floors of every Leisure Travel Van are vacuum-bonded and insulated, providing a solid foundation you can count on.



Dry Baths in All Models

Life on the road intersects with the comforts you're used to at home, thanks to our commitment to a better RV bathroom. Enjoy a spacious, separate shower and modern toilet and vanity in every Leisure Travel Vans model.



Pull-Out Pantry

Excluding Wonder FTB The pull-out pantry system found in most Leisure Travel Vans models allows for convenient storage of spices, cooking supplies, groceries, and much more.



Ducted AC

Unity

Keep your cool wherever you may roam in your Unity - the 15,000 BTU roof-ducted air conditioning system provides an even flow of cool air throughout the coach.





An Abundance of Interior and Exterior Storage

We've strategically optimized every inch of all Leisure Travel Vans floorplans to offer you the most possible interior and exterior storage. Intelligent, accessible storage means you can bring your travel essentials and maybe a few extra comforts - on your next adventure.



Auto Generator Start

Easily regulate indoor temperatures by setting the generator to turn on automatically according to your set preferences. You can also have the generator auto-start when your battery is low or based on a timer.



Stunning Design

From contoured walls to frameless windows, everything about the European-inspired exterior design of a Leisure Travel Van is clean, stylish, and aerodynamic.

Chassis Features

UNITY

Built on the Mercedes-Benz Sprinter

Cab Chassis 3500



Chassis & Powertrain

- ♦ 11,030 lb Gross Vehicle Weight Rating
- ♦ 12 V AGM Batteries
- ♦ 170" Wheelbase
- ♦ 3.0 L V6 Turbo Diesel 188 hp and 325 ft·lb
- ♦ 7-Speed Auto Transmission
- ♦ Fuel Tank 24.5 US gallons
- Speed-Sensitive Electric Power Steering

Exterior Features

- Alcoa Dura-Bright® Aluminum Wheels
 (4 Wheels Dura-Bright®, All 6 Aluminum) –
 Optional
- Chrome Grille Package
- Front Fog Lamps With Cornering Light Function
- Heated and Electrically Adjustable Exterior Mirrors
- High Beam Assist
- ♦ LED High Performance Headlamps
- Wet Wiper System with Rain Sensor

Interior Features

- Driver-Side and Passenger-Side Seat Swivels
- Heated and Powered Comfort Driver and Passenger Seats with Lumbar Support
- Instrument Cluster with Color Display
- Leather Multifunction Steering Wheel
- MBUX Multimedia System –
 Touchscreen with Intelligent Navigation
- SiriusXM Satellite Radio Ready
- Wireless Charging Tray

Safety & Security

- Active Brake Assist
- Active Distance Assist Distronic
- Active Lane Keeping Assist
- Attention Assist
- Crosswind Assist
- Emergency Call System Ready
- Hill Start Assist
- ♦ HOLD Function
- Load-Adaptive Electronic Stability Program (ESP)
- Traffic Sign Assist

Mercedes-Benz Sprinter



11,030 lb gvwr	3 L V6 Turbo Diesel Engine		
188 hp and 325 ft·lb Horsepower and Torque	170" Wheel Base		
Transmission	7G-Tronic Automatic Transmission		
All-Wheel-Drive	-		
Advanced Active Safety Features	✓		
Tire Pressure Monitoring System (TPMS)	-		
Headlamps	LED High Performance		
Front Fog Lights	✓		
Aluminum Wheels	Optional		
Electric Power Assisted Steering	✓		
Multimedia System	MBUX Multimedia System		
Apple CarPlay and Android Auto	✓		
Driver-Side & Passenger-Side Seat Swivels	✓		
Power & Heated Captain's Chairs	✓		
Ultraleather® Driver & Passenger Seats	✓		



WONDER

Built on the
Ford Transit
Cutaway T-350 Chassis

Ford Transit



11,000 lb GVWR	3.5 L EcoBoost V6 Gas Engine		
310 hp and 400 ft·lb Horsepower and Torque	178" Wheel Base		
Transmission	10-speed Automatic Transmission		
All-Wheel-Drive	Optional		
Advanced Active Safety Features	~		
Tire Pressure Monitoring System (TPMS)	~		
Headlamps	High-Intensity Discharge (HID)		
Front Fog Lights	~		
Aluminum Wheels	Standard		
Electric Power Assisted Steering	~		
Multimedia System	SYNC® 4 Navigation System		
Apple CarPlay and Android Auto	✓		
Driver-Side & Passenger-Side Seat Swive	ls 🗸		
Power & Heated Captain's Chairs	_		
Ultraleather® Driver & Passenger Seats	✓		

Chassis & Powertrain

- 10-Speed Automatic Overdrive with Selectshift®
- ♦ 11,000 lb Gross Vehicle Weight Rating
- ♦ 178" Wheelbase
- ♦ 3.5 L EcoBoost® V6, 310 hp, and 400 ft·lb
- ♦ Dual A·h 12 V AGM Batteries
- Electric Power Assisted Steering
- ♦ Fuel Tank Capless Fuel Fill, 25 US gallons
- Optional Intelligent All-Wheel Drive
- Remote Start

Exterior Features

- 16" Heavy-Duty Forged Aluminum Wheels Standard
- Auto High-Beam Headlamps
- Automatic Rain-Sensing Windshield Wipers
- Front Fog Lamps
- High-Intensity Discharge (HID) Headlamps
- Manual Folding Heated Mirrors

Interior Features

- Driver-Side and Passenger-Side Seat Swivels
- Instrument Cluster with Color Display
- SiriusXM Satellite Radio Ready
- SYNC* 4 Multimedia System –
 12" Colored Multi-Function Touch Screen with Navigation

Safety & Security

- ♦ 4-Wheel Anti-Lock Braking System (ABS)
- Adaptive Cruise Control
- Forward Collision Warning
- Intelligent Adaptive Cruise Control
- Intersection Assist
- Lane-Keeping System
- Post-Collision Braking
- Pre-Collision Assist with Automatic Emergency Braking
- Securilock Passive Anti-Theft System with Engine Immobilizer
- Side Wind Stabilization
- SOS Post-Crash Alert System Ready
- Tire Pressure Monitoring System (TPMS)

Image for illustration purposes only. Specifications are based on the 2022MY Ford Transit.

Due to ongoing supply constraints, some Ford Transit features listed may not be available on all chassis.





Floorplans







Murphy Bed Lounge | U24MBL

PREVIEW

Murphy Bed | U24MB (Shown with standard Leisure Lounge)

FX | U24FX







Corner Bed | U24CB (Shown with Standard Dinette)

Rear Lounge | U24RL

Twin Bed | U24TB



Unity Murphy Bed Lounge | U24MBL | PREVIEW

The next-generation Murphy Bed.

The next-generation Murphy Bed Lounge offers a completely reimagined layout based on LTV's flagship Unity Murphy Bed model. Soon to be available on both the Unity and Wonder product lines, the Murphy Bed Lounge features an all-new patented Leisure Lounge system, a redesigned modern interior, and a host of new premium components.









- ♦ Ford or Mercedes. Gas or diesel. With the Murphy Bed Lounge coming to both the Unity and Wonder product lines, you can now choose your preferred chassis.
- ♦ The redesigned, patented Leisure Lounge system offers upgraded dual reclining chairs, an updated dinette table system, and a large, panoramic window, drawing in an abundance of natural light in both day and night modes.
- ♦ The Murphy bed features a comfortable, nearly king-sized (65-inch × 74-inch) sleeping area.
- The updated living area features a relocated entrance door, offering unobstructed views of the campsite from the large picture window directly across the Leisure Lounge.
- ♦ The spacious lavatory includes a large 34-inch × 34-inch corner shower with curved glass door, vanity featuring Corian® inset with integrated storage, LED accent lighting, and skylight.
- Interior finishes include luxurious and durable Ultraleather® upholstery and Corian® countertops.





Unity Murphy Bed | U24MB

Unparalleled style and comfort.

Sleep soundly on a luxurious, nearly king-sized Murphy bed. Come morning, enjoy a complete living space featuring the patented and innovative Leisure Lounge System or optional Leisure Lounge Plus, a pop-up 40-inch Smart LED TV, elegant curved European cabinetry throughout, and a washroom to make any Class A envious. Any way you look at it, the Unity Murphy Bed is one big "little" motorhome.











- ◆ The Murphy bed features a comfortable, nearly kingsized (68-inch × 76-inch) sleeping area.
- Interior finishes include luxurious and durable
 Ultraleather* upholstery and Corian* countertops.
- The spacious lavatory includes a large 34-inch × 34-inch corner shower with curved glass door, Corian[®] inset with integrated storage, LED accent lighting, and skylight.
- An optional Overhead Cabinet Door Upgrade is available in Bianco White FENIX NTM*.
- The standard innovative patented Leisure Lounge System features multiple configurations for dining, relaxing, and sleeping.
- The optional Leisure Lounge Plus upgrades the slide-out to dual oversized Ultraleather® swivel power recliners.







Unity FX | U24FX

Eat. Sleep. Drive. Explore.

The Unity FX puts the power in your hands, with innovative ways to cleverly customize your dual living spaces throughout the day. The innovative Leisure Lounge System offers multiple configurations for dining, relaxing, and sleeping. A second rear lounge with a residential-style sectional sofa provides even more living, working, and entertainment space, even while the luxurious Murphy bed is used. Wherever and however you explore, the Unity FX will fill every moment with comfort.











- The innovative Leisure Lounge System offers multiple configurations for dining, relaxing, and sleeping.
- The Murphy bed features a comfortable, nearly kingsized (68-inch × 76-inch) sleeping area and additional storage compartments.
- In the rear lounge, a residential-style sectional sofa includes an integrated ottoman that serves as the perfect footrest, coffee table, or even a flip-up work desk.
- An optional Overhead Cabinet Door Upgrade is available in Bianco White FENIX NTM®.
- Interior finishes include luxurious and durable
 Ultraleather® upholstery and Corian® countertops.
- In the dry bath, a clever two-stop door provides more floor space where you need it.





Unity Corner Bed | U24CB

Miles from ordinary.

The Unity Corner Bed offers all of the comforts and features you would expect to find in a much larger coach in just over 25 feet. The booth dinette or optional U-Lounge provides the perfect seating area for dining and entertaining, converting to a bed for overnight guests. The spacious galley features high-end finishes and a pull-out pantry, and in the rear, a comfortable full-time bed welcomes you to rest. No matter where you travel, you'll feel at home with the Unity Corner Bed.









- Up to four seat belts allow you to safely accommodate friends or grandkids on your travels.
- ♦ The full-time rear corner bed features a comfortable, nearly queen-sized (52-inch × 76-inch) mattress.
- The stylish and comfortable front dinette area easily converts into a second bed.
- Enjoy flexible entertainment via TVs in both the front living area and rear bedroom area.
- An optional Overhead Cabinet Door Upgrade is available in Bianco White FENIX NTM®.
- Interior finishes include luxurious and durable
 Ultraleather® upholstery and Corian® countertops.







Unity Rear Lounge | U24RL

Where luxury and nature meet.

Built on the impressive Sprinter Cab Chassis, the Unity Rear Lounge features an innovative layout with two unique multi-purpose living spaces, creating a coach that easily adapts to your lifestyle and needs. Adjacent to the generous galley, find a removable front dinette that comfortably seats four and easily converts to a second bed (optional) for overnight guests. At the rear, a residential-style sectional sofa with two built-in lounge chairs and near floor-to-ceiling windows transforms into a luxurious master bedroom, thanks to a modern Murphy bed system.











- The spacious rear living area is equipped with a 32-inch TV and sound bar, and a sectional sofa with two power recliner seats.
- Near floor-to-ceiling windows provide an abundance of natural light and immersive views during the day, and a range of accent lighting creates ambiance after dark.
- A 58-inch × 74-inch Murphy bed transforms the rear into a luxurious master bedroom.
- A centralized touchscreen display or mobile app can be used to control lighting, heating and cooling, tank and battery level monitoring, and more.
- Cooking enthusiasts will enjoy the generous galley with a large countertop, flip-down extension, and premium appliances like the Dometic 10 Series fridge.
- The front dinette comfortably seats four around a removable table and conveniently converts into an optional bed system.



Unity Twin Bed | U24TB

Creatures of comfort.

The Unity Twin Bed is ready for whatever the day brings, from morning to night or even an indulgent afternoon nap. With the choice of a full-sized or twin beds, a great night's sleep or a comfortable place to relax is ready when you are. At the front of the coach, find a comfortable living area with a removable dinette table and spacious galley. Completed with a three-piece dry bath and extensive storage throughout, the Unity Twin Bed makes an ideal touring coach for those extended journeys.







- ♦ The standard Leisure Lounge Express converts from a dining area with two seats to a cozy chaise lounge with ease.
- An optional Overhead Cabinet Door Upgrade is available in Bianco White FENIX NTM®.
- ♦ The optional 45-inch × 88-inch inflatable bed can be used to convert the front dinette into an additional sleeping area.
- ♦ The galley features a deep stainless steel sink, two-burner cooktop, and two-door, 6.7 cubic feet, three-way fridge/freezer.
- ♦ A convenient rear pass-through storage compartment and outstanding 54 cubic feet of exterior storage makes packing easy.
- ♦ A centralized touchscreen display or mobile app can be used to control lighting, heating and cooling, tank and battery level monitoring, and more.

Cabinetry



White Oak shown with Cabinetry Upgrade

UpholsteryCaptain's chair shown.



Dove Ultraleather®



Sand Ultraleather®



Rift Oak shown with Cabinetry Upgrade







Clay Ultraleather®





Mocha shown with Cabinetry Upgrade

Countertops



Antarctica Corian®

Concrete Corian®

Cabinetry Upgrade



Bianco White FENIX NTM®

Wheels



Standard
Steel Wheels
With Wheel Simulators



Optional
Alcoa Dura-Bright®
Aluminum Wheels
All 6 Aluminum Wheels,
4 Dura-Bright® Wheels

Exterior Paint Options





Euro Sport Silver





Glacier Atlantic Blue





Graphite Shadow





White Suede Champagne


Options



Rigid Solar Panels with Control Panel 200 W or 400 W



Auto-Acquisition Satellite Dish



Macerator Sewage Discharge With Manual Disconnect



3.2 kW Diesel GeneratorWith Auto Start and Auto Changeover Switch



Safe



Dual 100 A·h, 12 V Lithium Coach BatteriesWith Built-in Heating Function



3.6 kW LP GeneratorWith Auto Start and Auto Changeover Switch



Remote Key Fob Entry Coach Entrance Door



4-Point Self-Leveling Jacks





Inflatable Bed for Front Dinette 45" × 88" Sleeping Area (Rear Lounge, Twin Bed)



Exterior Ladder



Exterior Table



U-Lounge Dinette with Easy Lift TableUltraleather* 40" × 69" Sleeping Area (Corner Bed)



Removable Front Table between Captain Chairs (Murphy Bed, FX, Corner Bed)

Chassis*

Mercedes Benz Sprinter 3500 Dual Rear Wheel Chassis (170" Wheelbase/11030 lb GVWR), 3.0 L V6 Turbo Diesel (188 hp/325 ft·lb Torque) with 7-Speed Auto Transmission

Adaptive Cruise Control

Air Conditioning

Alternator - 220 A

Chrome Grille

Concealed Locking Fuel Filler

Driver and Passenger Exterior Courtesy Light

Driving Assist Package with Rain Sensing Wiper Assist/Active Braking Assist/Lane Keeping Assist/ Traffic Sign Assist

Electronic Stability Control

Integrated Fog Lamps with Cornering Light Function

Leather Wrapped Multifunctional Steering Wheel with Tilt/Telescopic Function

LED Headlamps with High Beam Assist

MBUX Touchscreen Multimedia Center with AM-FM/Navigation/ Voice Control/Smart Phone Integration/Rear View Camera

Passenger Side Sun Visor Mirror

Power Windows and Door Locks

Power/Heated Exterior Mirrors with Convex and Turn Signal

Power/Heated Ultra Leather Cab Seats with Armrests/Adjustable Lumbar Support/Recline and Swivel Bases

Privacy Drape in Cab

Rear Hitch Receiver with 7-Pin Connector

Rear View Mirror

Removable Carpeted Floor Mat

Wheel Simulators

*Some Mercedes-Benz features listed may not be available on all chassis.

Vehicular

2-Year Roadside Assistance

Chassis Battery Disconnect

Powder Coated Steel Undercarriage Support Structure

Construction

Dinette Slide-Out (MB, FX, CB)

Frameless Tinted All Glass Awning Style Windows

Vacuum Bonded Aluminum Framed Insulated Contoured Sidewalls with Fiberglass Exterior

Vacuum Bonded Aluminum Framed Insulated Domed Roof with Fiberglass Exterior

Vacuum Bonded Steel Framed Insulated Floor with Composite Exterior

Exterior

Chrome Automotive-Style "LTV" Branding

Contoured Entrance Door with Screen Door and Window

Contoured Fiberglass Baggage Doors with Top Continuous Hinge and Draw Tight Latches

Illuminated Assist Handle

Large Exterior Storage Compartment with Lights (MB)

Large Pass-Through Exterior Storage Compartment with Light

LED Patio Light

Painted Color-Matched Front Bumper

Painted Fiberglass Running Boards and Flares

Painted Full Body with Clear Coat

Powered Retractable Entrance Step

Water Pump Switch in Utility Center

Interior

Coach Floor Extension

Curved Soft Close Overhead Cabinetry Doors with Hidden Catch

Day/Night Roller Shades

Dry Chemical Fire Extinguisher

Full Extension Ball Bearing Soft Close Drawer Tracks

Illuminated Assist Handle

LED Above-Cabinet Hidden Accent Lighting with Dimmer

LED Ceiling Light Panels with Dimmer in Bedroom and Living Areas

LED Recessed Strip Lighting Under Overhead Cabinets with Dimmer

Opening Skylight with Screen and Shade

Smoke, LP, and CO Detectors

Soft Vinyl Ceiling Headliner
Tile Look Vinyl Flooring Throughout

Ultraleather® Wrapped Valances (MB, FX, CB, TB)

Furniture

Ultraleather® Booth Dinette with Easy-Lift Table (CB)

Ultraleather® Leisure Lounge Express Dinette with Leaf Extensions (RL, TB)

Ultraleather® Leisure Lounge System Dinette with Flexible Seating and Dining Arrangements (MB, FX)

Ultraleather® Rear Sofa with 2 Power Recliners (RL)

Ultraleather® Rear Sofa with Hidden Table and Ottoman (FX)

Galley

Accessory Rail

Contoured Solid Surface Corian® Countertop

Convection Microwave Oven

Countertop Extension (MB, RL, TB)

Double Door, 3-way, 6.7 ft³ Refrigerator Freezer

Flush Mount LP Cooktop with Hinged Glass Cover

Garbage Can (MB, RL, TB)

Pull Out Pantry

Stainless Steel Backsplash

Stainless Steel Undermount Sink with Sink Cover

Lavatory

Accessory Rail

Ceramic Foot Flush Toilet with Hand Sprayer (MB, FX, CB)

Ceramic Macerator Toilet (RL, TB)

Curved Glass Shower Door (MB)

Flip Down Towel Bar in Shower

Grab Handle in Shower

Medicine Cabinet with Towel Bar

Retractable Self Cleaning Shower Screen (FX, CB, RL, TB)

Robe Hook in Shower

Shower with Integrated Storage

Shower Skylight

Sink - Solid Surface Seamless Sink (MB)

Sink – Stainless Steel Undermount (FX, CB, RL, TB)

Entertainment

Exterior Cable TV Hookup

Mobile Data/Wi-Fi Extender with Integrated TV Antenna

Satellite Dish Pre-Wire

Smart Blu-Ray Player

USB Outlets in Bed and Living Areas

Heating, Ventilating, and Air Conditioning

Furnace - 20,000 BTU

Lavatory Fan and Galley Fan

Low Profile 15,000 BTU Ducted Air Conditioner with Heat Pump

Electrical

120 V GFCI Protected Receptacles (Patio, Galley, and Lavatory)

12 V Battery Disconnect

2000 W Pure Sine Inverter with 80 A Battery Charger

30 ft Power Cord - 30 A

Dual 6 V AGM Coach Batteries

Multiplex Wiring Control System

Surge Protector

Plumbing and LP Systems

Antifreeze Pick Up Kit
Black Tank Flushing System

Contained Sewer Hose

Exterior Shower

LP Tank

Multiple Water Pump Switches

Quick Connect Exterior Accessory LP Outlet

Tank Level, Battery Monitoring Panel

Truma AquaGo Comfort Plus Water Heater

Water Filtration System

Water Heater By-Pass Valve

Water Selector Valve (City Water or Water Tank Fill)

Awning Packages

Powered Legless Box Awning with Wind Sensor and LED Lights

Slide Topper Awning (MB, CB, FX)

Certification

Canadian Certification – Mandatory for Canada (Optional)

RVIA Certification

Warranty

Mercedes-Benz – Basic Limited 3 Years/60,000 km (36,000 miles)

Mercedes-Benz Engine
– Powertrain Limited
5 Years/160,000 km
(100,000 miles)

Triple E RV – 2 Year Limited Coverage/ 40,000 km (24,000 miles)

Optional Equipment

Alcoa Dura-Bright® Aluminum Wheels (6) – Outer 4 Dura-Bright® Finished

Exterior Ladder

Exterior Table

Front Dinette Inflatable Mattress Kit (RL, TB)

Generator – 3.2 kW Onan Diesel with Auto Start and Auto Changeover Switch

Generator – 3.6 kW Onan LP with Auto Start and Auto Changeover Switch

Jacks - 4 Point Leveling System

Leisure Lounge Plus (MB)

Lithium Battery Upgrade – Dual 100 A·h, 12 V Lithium Coach Batteries with Internal Heating System

Macerator – Termination with Manual Disconnect

Overhead Cabinet Door Upgrade – Bianco White FENIX NTM® Matte

Remote Key Fob Entry - Coach Entrance Door

Removable Table between Captain's Chairs (MB, FX, CB)

Safe

Satellite - Auto Acquisition Winegard Road Trip 4 (DirectSD, DishHD, BellHD)

Solar Panels - Rigid Low Profile with control panel - 200 W

Solar Panels - Rigid Low Profile with control panel - 400 W

U-Lounge Dinette (CB)



Height Including Air Conditioning 10' 6" (3,200 mm)



Wheelbase: 170" (4,326 mm)

Width: 7' 11" (2,416 mm)

Overall Length: 25' 1" (7,645 mm)

Specifications	U24MB	U24FX	U24CB	U24RL	U24TB
<u>'</u>	·				
Gross Vehicle Weight Rating	11,030 lb (5,003 kg)	11,030 lb (5,003 kg)	11,030 lb (5,003 kg)	11,030 lb (5,003 kg)	11,030 lb (5,003 kg)
Wheelbase	170" (4,326 mm)	170" (4,326 mm)	170" (4,326 mm)	170" (4,326 mm)	170" (4,326 mm)
Length	25′ 1″ (7,645 mm)	25' 1" (7,645 mm)	25′ 1″ (7,645 mm)	25' 1" (7,645 mm)	25′ 1″ (7,645 mm)
Width	7' 11" (2,416 mm)	7' 11" (2,416 mm)	7′ 11″ (2,416 mm)	7′ 11″ (2,416 mm)	7' 11" (2,416 mm)
Height Including Air Conditioning	10' 6" (3,200 mm)	10' 6" (3,200 mm)	10' 6" (3,200 mm)	10' 6" (3,200 mm)	10' 6" (3,200 mm)
Interior Height	6' 5" (1,958 mm)	6' 5" (1,958 mm)	6' 5" (1,958 mm)	6' 5" (1958 mm)	6' 5" (1,958 mm)
Fresh Water Capacity	25.6 US gal (97 L)	25.6 US gal (97 L)	36.5 US gal (138 L)	25.6 US gal (97 L)	36.5 US gal (138 L)
Grey Holding Tank Capacity	35 US gal (133 L)	35 US gal (133 L)	35 US gal (133 L)	35 US gal (133 L)	35 US gal (133 L)
Black Holding Tank Capacity	30.6 US gal (116 L)	30.6 US gal (116 L)	30.6 US gal (116 L)	30.6 US gal (116 L)	30.6 US gal (116 L)
Fuel Capacity	24.5 US gal (93 L)	24.5 US gal (93 L)	24.5 US gal (93 L)	24.5 US gal (93 L)	24.5 US gal (93 L)
Propane Capacity*	15.8 US gal (59.8 L)	15.8 US gal (59.8 L)	15.8 US gal (59.8 L)	15.8 US gal (59.8 L)	15.8 US gal (59.8 L)
Primary Bed	Manual Murphy Bed (68" × 76" Sleeping Area) with Adjustable Backrests	Manual Murphy Bed (68" × 76" Sleeping Area) with Adjustable Backrests	Corner Bed (52" × 76" Sleeping Area) with Decorative Bedspread	Manual Murphy Bed (58" × 74" Sleeping Area)	Twin Bed/King Bed (2-34"×76" or 1-88"×76" Sleeping Area) with Decorative Bedspreads
Secondary Bed	-	-	Ultraleather® Booth Dinette with Easy Lift Table (40" × 68" Sleeping Area)	Optional Inflatable Bed for Front Dinette (45" × 88" Sleeping Area)	Optional Inflatable Bed for Front Dinette (45" × 88" Sleeping Area)
Primary TV	40" Smart with TV Lift, Sound Bar, Subwoofer	27" with Sound Bar	27" with Sound Bar	32" Smart with Sound Bar	27" with Sound Bar
Secondary TV	-	24"	24"	27" with Sound Bar	24"
Exterior Storage Capacity	55 ft³ (1,557 L)	34 ft³ (963 L)	36 ft³ (1,019 L)	30 ft³ (850 L)	54 ft³ (1,529 L)

*Actual filled propane tank capacity is 80% of listing due to overfilling prevention device on tank. Please visit leisurevans.com for a comprehensive list of standard & optional equipment.





Floorplans



Murphy Bed Lounge | W24MBL PREVIEW



Rear Lounge | W24RL



Rear Twin Bed | W24RTB



Front Twin Bed | W24FTB





Wonder Murphy Bed Lounge | W24MBL | PREVIEW

The next-generation Murphy Bed.

The next-generation Murphy Bed Lounge offers a completely reimagined layout based on LTV's flagship Unity Murphy Bed model. Soon to be available on both the Unity and Wonder product lines, the Murphy Bed Lounge features an all-new patented Leisure Lounge system, a redesigned modern interior, and a host of new premium components.









- Ford or Mercedes. Gas or diesel. With the Murphy Bed Lounge coming to both the Unity and Wonder product lines, you can now choose your preferred chassis.
- The redesigned, patented Leisure Lounge system offers upgraded dual reclining chairs, an updated dinette table system, and a large, panoramic window, drawing in an abundance of natural light in both day and night modes.
- First Wonder floorplan to feature a slide-out room and ducted air conditioning.
- The Murphy bed features a comfortable, nearly kingsized (65-inch × 74-inch) sleeping area.
- Interior finishes include luxurious and durable
 Ultraleather® upholstery and Corian® countertops.
- The updated living area features a relocated entrance door, offering unobstructed views of the campsite from the large picture window directly across the Leisure Lounge.
- The spacious lavatory includes a large 34-inch × 34-inch corner shower with curved glass door, vanity featuring Corian® inset with integrated storage, LED accent lighting, and skylight.



Wonder Rear Lounge | W24RL

Where luxury and nature meet.

Built on the impressive Ford Transit Chassis, the Wonder Rear Lounge features an innovative layout with two unique multi-purpose living spaces, creating a coach that easily adapts to your lifestyle and needs. Adjacent to the generous galley, find a removable front dinette that comfortably seats four and easily converts to a second bed (optional) for overnight guests. At the rear, a residential-style sectional sofa with two built-in lounge chairs and near floor-to-ceiling windows transforms into a luxurious master bedroom, thanks to a modern Murphy bed system.







- The spacious rear lounge area is equipped with a 32inch TV with sound bar, and sectional sofa with two power recliner seats.
- Three oversized, expansive rear windows offer an abundance of natural light and immersive views of the outdoors.
- A 58-inch × 74-inch Murphy bed transforms the rear into a luxurious master bedroom.
- The large galley makes cooking on the road a joy, thanks to a generous Corian® countertop with flipdown extension, deep stainless steel sink, and premium appliances.
- The front dinette comfortably seats four around a removable table and conveniently converts into an optional bed system.
- A centralized touchscreen display or mobile app can be used to control lighting, heating and cooling, tank and battery level monitoring, and more.





Wonder Rear Twin Bed | W24RTB

Designed for adventure.

The Wonder Rear Twin Bed completely reimagines what's possible in a sub-25-foot floorplan, offering a separate bedroom at the rear with convertible twin beds that can be joined to create one large bed. A full-size three-piece lavatory with an enclosed shower and one of the largest galleys in the Leisure Travel Vans lineup further enhances comfort and livability. Finally, the Wonder Rear Twin Bed takes exploring to another level with an exterior pass-through garage.











- The convenient pass-through, garage-style exterior storage is large enough to fit two full-sized bicycles and much more, so you can bring everything you need to explore with ease.
- ♦ The convertible 32-inch × 74-inch twin beds can be moved together to form a large bed that is wider than a residential queen-sized bed.
- Ingenious deep, hanging wardrobes are conveniently located beneath each twin bed.
- An optional integrated side-mount exterior table makes dining and entertaining outdoors even more convenient, and easily folds for neat storage in the garage when not in use.
- A centralized touchscreen display or mobile app can be used to control lighting, heating and cooling, tank and battery level monitoring, and more.
- The large galley features smart features like a flip-down Corian® countertop extension and expandable dinette, making both cooking and dining a dream.






Wonder Front Twin Bed | W24FTB

Room to explore.

The expansive layout of the Wonder Front Twin Bed brings a new level of comfort to the RV lifestyle. Step inside and be greeted by a wide-open space that stretches nearly the length of the coach. Flowing seamlessly into the large galley, the multi-use front area serves as lounging, entertainment, and dining space by day and converts to twin beds or one large bed by night. The floorplan is completed by a large lavatory at the rear and ample interior and exterior storage throughout, all finished with the utmost attention to style and quality.







- The convertible 32-inch × 76-inch twin beds can be slid together to form a large bed that is wider than a residential queen-sized bed.
- A 30-inch × 32-inch enclosed shower and stylish medicine cabinet are included in the spacious lavatory.
- The ergonomic galley includes a two-door, 6.7-cubic-feet fridge/freezer and convection microwave alongside an exceptionally large Corian® Solid Surface countertop.
- A well-appointed entertainment unit features a swingout 27-inch LED TV, Bluetooth sound bar, and smart Blu-ray player.
- An impressive 48 cubic feet of exterior storage, including a large rear storage compartment, makes organization and packing simple.
- A centralized touchscreen display or mobile app can be used to control lighting, heating and cooling, tank and battery level monitoring, and more.

Cabinetry





White Oak shown with Cabinetry Upgrade

Rift Oak

UpholsteryCaptain's chair shown.



Dove Ultraleather®



Sand Ultraleather®



Clay Ultraleather®





Mocha shown with Cabinetry Upgrade

Countertops



Antarctica Corian®



Concrete Corian®

Cabinetry Upgrade



Bianco White FENIX NTM®

Fabric



Bedding

Wheels



Aluminum Alloy Wheels Standard

Exterior Paint Options





Euro Sport Silver





Glacier Atlantic Blue





Graphite Shadow





White Suede Champagne

Options



Ford Transit Chassis with Intelligent All-Wheel Drive



Auto-Acquisition Satellite Dish



Dual 100 A·h, 12 V Lithium Coach BatteriesWith Built-in Heating Function



4.0 kW Gas Generator (Mandatory Option)With Auto Start and Auto Changeover Switch



Rigid Solar Panels with Control Panel 200 W or 400 W



Exterior Ladder



Exterior Table



Inflatable Bed for Front Dinette 45" × 88" Sleeping Area (RL, RTB)



Cabinetry Upgrade
FENIX NTM® Matte Overhead Cabinet Doors



Keyless Entrance Door



Macerator Sewage Discharge With Manual Disconnect

Chassis' Exterior Gallev Plumbing and LP Systems Ford Transit Dual Rear Wheel Chassis Chrome Automotive-Style "LTV" Branding Antifreeze Pick Up Kit Accessory Rail (178" Wheelbase/11,000 lb GVWR), 3.5 L EcoBoost Contoured Entrance Door with Screen Door & Window Contoured Solid Surface Corian® Countertop Black Tank Flushing System V6 Gas (310 hp/400 ft·lb Torque) with 10-Speed Automatic Transmission, Tow Haul Mode. Available Contoured Fiberglass Baggage Doors with Top Convection Microwave Oven Contained Sewer Hose with Optional Intelligent All-Wheel Drive (AWD). Continuous Hinge and Draw Tight Latches Countertop Extension (RL, RTB) **Exterior Shower** Adaptive Cruise Control Illuminated Assist Handle Double Door, 3-way, 6.7 ft³ Refrigerator Freezer LP Tank Air Conditioning Large Exterior Storage Compartment with Lights (FTB) Flush Mount LP Cooktop with Hinged Glass Cover Multiple Water Pump Switches Alternator - 250 A Large Pass Through Exterior Storage Compartment Garbage Can Quick Connect Exterior Accessory LP Outlet with Bicycle/Cargo Slide (RTB) Aluminum Alloy Wheels Pull-Out Pantry (RL, RTB) Tank Level, Battery Monitoring Panel LED Patio Light Concealed Locking Fuel Filler Stainless Steel Backsplash Truma AquaGo Comfort Plus Water Heater Painted Color Matched Front Bumper Driver and Passenger Exterior Courtesy Light Stainless Steel Undermount Sink with Sink Cover Water Heater By-Pass Valve Painted Fiberglass Running Boards and Flares Fog Lamps Water Selector Valve (City Water or Water Tank Fill) Painted Full Body with Clear Coat Lavatory **HID Headlamps** Powered Retractable Entrance Step Accessory Rail **Awning Packages** Illuminated Sun Visors Ceramic Foot Flush Toilet with Hand Sprayer (FTB) Powered Legless Box Awning with Wind Sensor, Water Pump Switch in Utility Center Leather-Wrapped Multifunctional Steering Wheel with LED Lights Tilt/Telescopic Function Ceramic Macerator Toilet (RL, RTB) Interior Certification Post-Collision Braking, Pre-Collision Assist with Auto Flip Down Towel Bar in Shower Coach Floor Extension Emergency Braking, Auto High Beam Headlamps, Lane Canadian Certification -Grab Handle in Shower Keeping System, Forward Collision Warning and Side Curved Soft Close Overhead Cabinetry Doors with Mandatory for Canada (Optional) Curtain Airbag Hidden Catch Medicine Cabinet **RVIA Certification** Power Windows and Door Locks Dry Chemical Fire Extinguisher Retractable Self Cleaning Shower Screen Warranty Power/Heated Exterior Mirrors with Convex and Full Extension Ball Bearing Soft Close Drawer Tracks Robe Hook in Shower Turn Signal Ford - Basic Limited Illuminated Assist Handle Shower Skylight 3 Years/60,000 km (36,000 miles) Privacy Drape in Cab LED Aisle Lighting and Hidden Accent Lights Shower with Integrated Storage Ford Powertrain - Powertrain Limited Rear Hitch Receiver with 7-Pin Connector Above Cabinet with Dimmer 5 Years/100,000 km (60,000 miles) Stainless Steel Undermount Sink Rear View Mirror LED Ceiling Light Panels with Dimmer in Bedroom and Triple E RV -Water Pump Switch in Lavatory Living Areas 2 Year Limited Coverage/40,000 km (24,000 miles) Removable Carpeted Floor Mat LED Recessed Strip Lighting with Dimmer Under Entertainment SYNC® 4 12" Touchscreen Multimedia Center with **Optional Equipment** Overhead Cabinets AM/FM/SiriusXM/Navigation/Rear-View Camera Exterior Cable TV Hookup AWD - Ford Transit Chassis with Intelligent Opening Skylight with Screen and Shade Tire Pressure Monitoring System Mobile Data/Wi-Fi Extender with Integrated TV Antenna All-Wheel Drive Roller Shades Ultraleather® Cab Seats with Armrests/Adjustable Satellite Dish Pre-Wire Exterior Ladder Lumbar Support/Recline, 4-Way Manual, Swivel Bases Smoke, LP, and CO Detectors Smart Blu-ray Player **Exterior Table** *Some Ford Transit features listed may not be available on all chassis. Soft Vinyl Ceiling Headliner USB Outlets in Bed and Living Areas Front Dinette Inflatable Mattress Kit (RL, RTB) Tile Look Vinyl Flooring Throughout Vehicular Generator - 4.0 kW Gas with Auto Start and Auto Heating, Ventilating, and Air Conditioning 2-Year Roadside Assistance Changeover Switch (Mandatory Option) **Furniture** Furnace - 20,000 BTU Powder Coated Steel and Aluminum Undercarriage Lithium Battery Upgrade – Dual 100 A·h 12 V Lithium Cloth Fabric Dinette with Flexible Seating/Dining Lavatory Fan and Galley Fan Support Structure Coach Batteries with Internal Heating System Arrangements (FTB) Low Profile 15.000 BTU Air Conditioner with Heat Pump Macerator Sewage Discharge with Manual Disconnect Ultraleather® Dinette with Flexible Seating/Dining Construction Arrangements (RL, RTB) Overhead Cabinet Door Upgrade -Electrical Frameless Tinted All Glass Awning-Style Windows Bianco White FENIX NTM® Matte Ultraleather® Rear Sofa with 2 Recliners (RL) 120 V GFCI Protected Receptacles Vacuum Bonded Aluminum Framed Insulated Remote Key Fob Entry - Coach Entrance Door Contoured Sidewalls with Fiberglass Exterior (Patio, Galley, and Lavatory) Satellite - Auto Acquisition Winegard Road Trip 4 12 V Battery Disconnect Vacuum Bonded Aluminum Framed Insulated Domed (DirectSD, DishHD, BellHD) Roof with Fiberglass Exterior 2000 W Pure Sine Inverter with 80 A Battery Charger Solar Panels - Rigid Low Profile with Control Panel -Vacuum Bonded Aluminum Framed Insulated Floor 30' Power Cord - 30 A 200 W with Composite Exterior Dual 6 V AGM Coach Batteries

MultiPlex Wiring Control System Rear Storage 12 V Power Receptacle (RTB)

Surge Protector

Solar Panels - Rigid Low Profile with Control Panel -

400 W



Height Including AC 9' 11.5" (3,035 mm)



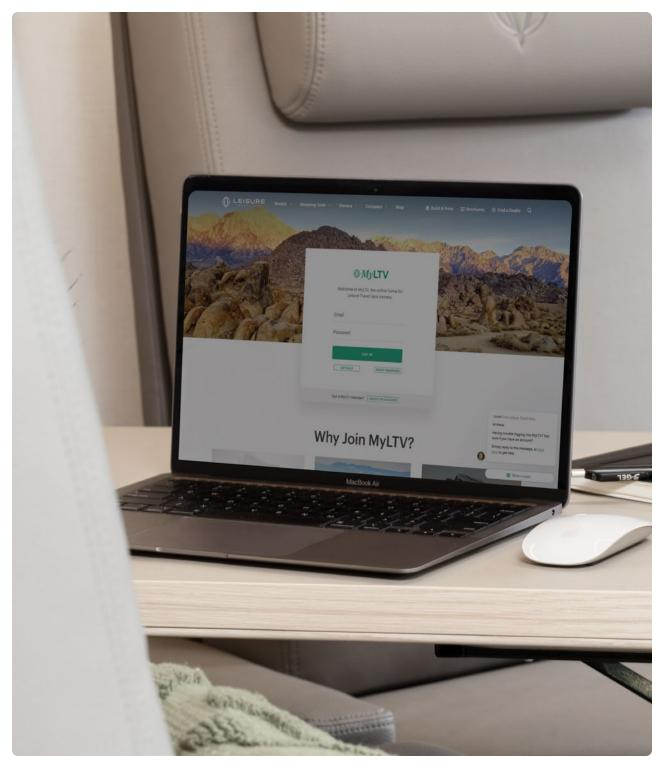
Wheelbase: 178" (4,522 mm)

Width: 7' 11" (2,416mm)

Overall Length: 24' 9" (7,544 mm)

Specifications	W24RL	W24RTB	W24FTB
Gross Vehicle Weight Rating	11,000 lb (4,990 kg)	11,000 lb (4,990 kg)	11,000 lb (4,990 kg)
Wheelbase	178" (4,522 mm)	178" (4,522 mm)	178" (4,522 mm)
Length	24' 9" (7,544 mm)	24' 9" (7,544 mm)	24' 9" (7,544 mm)
Width	7' 11" (2,416 mm)	7' 11" (2,416 mm)	7' 11" (2,416 mm)
Height Including Air Conditioning	9' 11.5" (3,035 mm)	9' 11.5" (3,035 mm)	9' 11.5" (3,035 mm)
Interior Height	6' 5" (1,958 mm)	6' 5" (1,958 mm)	6' 5" (1,958 mm)
Fresh Water Capacity	33.5 US gal (127 L)	36.5 US gal (138 L)	33.5 US gal (127 L)
Grey Holding Tank Capacity	26.4 US gal (100 L)	26.4 US gal (100 L)	35 US gal (133 L)
Black Holding Tank Capacity	35 US gal (133 L)	26.4 US gal (100 L)	26.4 US gal (100 L)
Fuel Capacity	25 US gal (95 L)	25 US gal (95 L)	25 US gal (95 L)
Propane Capacity*	13.2 US gal (50 L)	13.2 US gal (50 L)	13.2 US gal (50 L)
Primary Bed	Manual Murphy Bed (58" × 74" Sleeping Area)	Twin Bed/Double Bed (2-32" × 74" or 1-64" × 74" Sleeping Area)	Twin Bed/Double Bed (2-32" × 76" or 1-64" × 76" Sleeping Area) with Toss Cushions
Secondary Bed	Optional Inflatable Bed for Front Dinette (45" × 88" Sleeping Area)	Optional Inflatable Bed for Front Dinette (45" × 88" Sleeping Area)	
Primary TV	27" with Sound Bar	27" with Sound Bar	27" with Sound Bar
Secondary TV	27" with Sound Bar	24"	-
Exterior Storage Capacity	≈15 ft³ (425 L)	67 ft ³ (1,897 L)	48 ft ³ (1,359 L)

^{*}Actual filled propane tank capacity is 80% of listing due to overfilling prevention device on tank. Please visit leisurevans.com for a comprehensive list of standard and optional equipment.





MyLTV is the online home for Leisure Travel Vans owners. Within your personalized MyLTV dashboard you can learn more about your RV, join a Travelers Club, connect with other owners, earn rewards, view upcoming events and more.

leisurevans.com/myltv

Product Resources

MyLTV's Product Resources pages are where you go to learn all about your Leisure Travel Van. View your owner's manual or watch technical walkthrough videos showing you how to operate many features of your LTV.

Component Resource Library

View a list of many of the components found in your LTV, along with their respective serial numbers, manuals and warranty information.

Storage Dimensions

Find the storage dimensions of each cabinet within your LTV. This can be particularly useful if you have an LTV on order and would like to begin shopping for RV gear and accessories.

Help Center

Easily find answers to frequently asked questions in our ever-expanding Help Center. From how to get your Wi-Fi working to de-winterizing your LTV, our Help Center will get you back to enjoying your LTV. Access the Help Center at ltv.travel/help.

Owners' Resources



Travelers Club

One of the many benefits of owning an LTV is the ability to join a Leisure Travelers Club in your area. Each regional club has a Club Leader that coordinates events and activities for their group. Learn more about the Leisure Travelers Club and how you can start connecting with other LTV owners today!

ltv.travel/clubs



Ambassador Rewards Program

MyLTV makes it easy to begin earning rewards for referring new customers to LTV. Request brochures, download pre-filled referral cards, submit claims and redeem your points, all within your MyLTV dashboard.

leisurevans.com/owners/arp

Newsletter

Stay informed with the Leisure Travel Vans email newsletter. Keep up to date on news, videos, product updates, promotions, and more. Sign up today!

leisurevans.com/newsletter



LTV Blog

Read stories that will make you feel like you were there, while igniting your desire to go. Find tips and advice that will enhance the time you spend in your home-on-wheels, and make it feel even more like home. Stay informed with the latest news and reviews. The LTV Blog is a source of ongoing inspiration that you don't want to miss.

leisurevans.com/blog

- 1 | The
- 2 Lelsure
- 3 List

The Leisure List

The Leisure List is a regular feature of the LTV Blog where owners offer personal recommendations and insights, based on their own experiences, in an everwidening range of topics. Make trip-planning easy, get ideas for customizations and accessories in your LTV, and even discover new meals to try on your next trip.

ltv.travel/leisure-list

Events

Visit our events calendar to learn more about upcoming RV shows, Leisure Travelers Club events, rallies and more.

leisurevans.com/events

LTV [] PHOTO CONTEST

Photo Contest

Each year we conduct an Annual Photo Contest. Hundreds of stunning photos are submitted from all over North America. Enter a favorite photo (or photos) from your adventures, featuring your LTV, and you'll be entered to win one of several grand prizes.

leisurevans.com/photocontest

EXPLORERS

Explorers Team

The Leisure Explorers Team program supports a community of RV travel enthusiasts who enjoy documenting and sharing their travels, tips and ideas with the world. Our goal is to inspire others to explore and discover new places to visit on their next RV adventure.

leisurevans.com/explorers

LTV Store

The LTV Online Store is stocked with high-quality, travel-tested goods and apparel, designed for a life spent outdoors.

shop.leisurevans.com



