Designed For Mountain Tough Four Seasons Camping

REALING

Standard 170 Watt Solar & On-Board Generator

TRAIL SERIES



MTN



 \mathbb{X}

25

BACKEOUNTRY SERIES

anders R



Designed For The Primitive Off-Grid

BLM National

Forest Camper









29TRX

Hiking, Trail Riding, Kayaking, Hunting, Fishing - Live life when & where you want to (Don't let your RV limit you!) Would you like a rear back deck w/ Sliding Patio Doors 2 lounge recliners and a storage area for outdoor gear? If so the Trail Series is designed for you!







27TRX

HIGHLIGHTED FEATURES:

Climate Designed 4 Seasons

Mountain Extreme Thermal Pane Windows Triple Layered Four Seasons Roof Insulation 1' Thick Exterior Utility Door / Luggage Doors Thermal Insulated Skylights & Bedroom Vent XL Furnace (Extreme Camping Heat System) Unique Heated Insulated Holding Tank Design

Built Tough Off Road Performance

12.3 Built Outdoors Tough Warranty Rugged 2' Bonded Atuminum Frame Walls (Every Wall) HD Fiberglass Front Cap w/ Armor Guard Custom Built Off Road Chassis w/ Angle Iron Frame Shackle Supports Rugged Integrated A-Frame for Strength & Ground Clearance Protected Junction Box Behind Front Cross Member Xtra Tall 24' Power Tongue Jack w/ LED Light Off Road X4 Suspension - MorRyde CRE 3000, HD Shackle Kit KYB HD Gas Shock Absorbers Rugged 16' Goodyear Endurance 235 G Range 14 Ply Radial Tires G800 LB Axles w/ 10' Custom Built I Beam Frame Toy-Lok (15 FT Cable for Locking Bikes, Coolers, Etc)

Off Grid Camping Features

Cummins Onan 4K On-Board Gas Generator w/ 40 Gallon Fuel Station No Boundaries Off-Grid 170 Watt Solar Panel w/ 30 Amp 5 Stage Controller No Boundaries Off-Grid Solar Ready Roof Port for up to 510 Watts Door Side Portable Solar Port Energy Saving LED Interior & Exterior Lights 100 Gallon Fresh Water Capacity 12V LED HD Living Room TV w/ HDMI Bluetooth DVD Sound System 12V Triple Charge Station (Charges I-Pads and Cell Phones) 12V USB Ports on Both Sides of Bed Patio Area & Entry Steps Lighted by LED Awning Light Strip LED Hitch Light by Battery Rack USB Ports - Cabinet Upper Rear of Loft Bed High Pressure Exterior Spray Washer Progressive Dynamics 4 Stage Converter w/ Built-In Charge Wizard

24TRX

RAIL SETTIE

0

What would will be a final to a f

"TRAIL SERIES" FEATURES



Cummins Onan 4000 Watt Gas Generator



"Mountain Extreme" Thermal Pane Windows



170 Watt Roof Mounted Solar Panel



Patio Railing Kit w/ Steps



CO'R.

Rear Awning



Air Compressor w/ Gauge (Up To 150psi)



Fast Ramp w/ No Exposed Hinges

Descharge

National




KYB World Class KYB Shock Absorbers



Front Storage Pull Out Cargo Tray



40 Gallon Fuel Station



HIGHLIGHTED FEATURES:

Gear Storage Area

"Fast Ramp" w/ No Exposed Hinges Rear Ramp Non-Slip Grip Surface (3000 LB Ramp Down Load Rating) Sliding Rear Patio Doors (Tinted w/ Slider Windows for Ventilation) Cargo Area Tie-Down Rings (2500 LB Ring Rating Capacity) Rugged Rubber Diamond Plate Flooring - Gear Storage Area Standard Carpet Kit No Interior Wheel Wells - Flush Floor Side to Side Storage In-Floor Tool Box Outdoor Gear Closet w/ Sportsmen's Rack 2 Lounge Recliners w/ Drink Holder Across From Entertainment Center (All Models) XL Panoramic Window Behind Recliners GOX80 Electric Loft Bed 2 Fold Down Sofas w/2 Tables (27TRX, 29TRX) 1 Fold Down Sofa w/ Table (24TRX) Rustic Knotty Alder Mountain Cabinetry Privacy Black-Out Roll Shades, 12V LED Living Room TV HDMI Bluetooth DVD Sound System TV Ant / Prewired for DSS 12V Triple Charge Station (Charges 1-Pads & Cell Phones) Rear Awning 15K Coleman A/C Patio Railing Kit w/ Steps

Kitchen

LG Solid Surface Countertops Sunken Range w/ Glass Front Glass Top Range, Knife Rack, Granite Designed Backsplash Bottom Mount Metal Sink w/ High Rise Pull Out Sprayer 10 Gallon LP/110V DSI Water Heater 8 Cu Ft Norcold Fridge Full Extension 1001b Metal Drawer Guides Full Height Pantry Pot & Pan Drawer (Most Models)

Bathroom/Bedroom

Mountain Comfort Premium Mattress 12V USB Ports by Both Nightstands Drawers Underneath Both Sides of Bed Plywood Bed Support w/ Bed Storage Porcelain Toilet Dual Pane Shower Skylight Quick Access Home Defense Safe



TRAIL SERIES

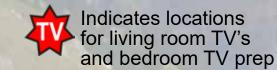
MTNOTRX

TRAIL SERIES

STANDARD 170 WATT SOLAR AND ON-BOARD GENERATOR W/ 40 GALLON FUEL TANK



DRY WEIGHT: 8550 - FLOOR LENGTH: 25'



National




Location of Generator in exterior generator ready compartment

ALL MODELS STANDARD w/ 16" GOODYEAR G RATED TIRES and CARGO CAPACITY UP TO 4,775 LBS

STANDARD FAST RAMP REAR SLIDING PATIO DOORS

THERMAL PANE WINDOWS 2 LOUNGE RECLINERS SPORTSMEN'S CLOSET



WHERE IS YOUR NEXT CAMPING ADVENTURE?

BACKCOUNTRY SERIES MTNOTRX

SERIES

Designed For The Outdoor Enthusiast That Loves Camping Off Grid, Off Road National Forest, BLM Primitive Style Camping!

24KRS

OUTDO



HIGHLIGHTED FEATURES:

Off-Grid Camping Features

Cummins Onan 3.6K On-Board LP Generator No Boundaries Off-Grid 170 Watt Solar Panel w/ Controller 100 Gallons Fresh Water Capacity (All Models) 80 Lbs of Propane Capacity (All Models) 50 Gallons Grey Water Capacity (21 RWS) 80 Gallons Grey Water Capacity (24 KRS, 28 DBS) Progressive Dynamics (4) Stage Converter w/ Built in Charge Wizard No Boundaries Off-Grid Solar Ready Roof Port for up to 510 Watts Door Side Portable Solar Port Energy Saving LED Interior & Exterior Lights IZV LED HD Living Room TV's w/ HDMI Bluetooth DVD Sound System IZV Triple Charge Station (Charges I-Pads and Cell Phones) IZV USB Ports on Both Sides of Bed/Dinette Patio Area & Entry Steps Lighted by LED Awning Light Strip

Climate Designed 4 Seasons

Mountain Extreme Thermal Pane Windows Triple Layered Four Seasons Roof Insulation 1 "Thick Exterior Utility Door / Luggage Doors Thermal Insulated Skylights & Bedroom Vent XL Furnace (Extreme Camping Heat System) Unique Heated Insulated Holding Tank Design

Built Off-Road Performance

Custom Built Cambered Off Road HD 8' Chassis (All Models) Integrated A-Frame Chassis Construction Xtra Tall 24" Power Tonque Jack w/ LED Light Off Road X4 Suspension - MorRyde CRE 3000, HD Shackle Kit KYB World Class Shock Absorbers 15' Rugged Mud Flaps Heavy Duty 6 Lug 5200 lb Axles w/ Off-Road Brake System (All Models) 16' Goodyear Endurance 235 E Ranae 10 Ply Radial Tires 16' Goodyear Endurance 235 E Range 10 Ply Radial Spare Tire Roto-Torqued "Outdoors Tough" Cabinetry (All Cabinets) Off-Road Clearance Lights Radius-Crowned Full walk-On Roof Exterior Grade Tongue & Groove Plywood Sub-Floor Marine Grade Plywood Roof Decking Full Extension 100 lb Metal Drawer Guides Rugged 2" Bonded Aluminum Frame Walls (Every Wall) HD Full Size Fiberglass Front Cap w/ Armor Guard Protection



STANDARD (3.6 LP)



SERIES

TNETTAX

STANDARD (170 Watt)

HIGHLIGHTED FEATURES:

Mountain Walnut Back Country 24KRS

Kitchen

LG Solid Surface Countertops Single Basin Farm Sink w/ Protective Metal Basin Grid High Rise Pull Out Faucet Sunken Range w/ Glass Front Glass Top Range, Knife Rack & Granite Designed Backsplash XL(8) Fridge (All Models) Pot & Pan Drawer (Most Models) Residential Height Countertops Full Extension 1001b Metal Drawer Guides

Living Room / Slide Out / Dinette

Vaulted Radius Ceiling Providing Approx 5° of Headroom Dual Pane Living Room Skylight w/ Shade Ultra Leather Furniture & Dinette Seats 12V Triple Charge Station (Charges ipads and Cell Phones) Mountain Dinette w/ Family XL Table (21RWS, 24KRS, 28DBS) XL Dinette Drawers XL Panoramic Slide-Out Windows (21RWS, 24KRS, 28DBS) 12V LED Living Room TV HDMI Bluetooth Sound System

Bedroom / Bathroom

Easy Access Home Defense Bed Safe Mountain Comfort Premium Mattress 12V USB Ports by Both Sides of Bed XL Bed Nightstands Plywood Bed Support w/ Bed Storage Drawers Underneath Both Sides of Bed DESIGNED W/ THERMAL PANE WINDOWS, OFF ROAD CHASSIS, GOODYEAR ENDURANCE 16" 10 PLY E RANGE TIRES, BIG TUBE REAR LADDER HD FULL FIBERGLASS FRONT CAP, 24" XTRA TALL POWER TONGUE JACK and 12V TV's

"BACK COUNTRY" FEATURES



Custom Built HD Off-Road 8" Frame



Heavy Duty 5200 LB 6 Lug Axles



Front Storage Pull Out Cargo Tray



Front Cargo Gear Rack



Bedroom Home Defense Safe



100 Gallons Fresh Water Capacity



Two XL 40 LB Propane Tanks

National



16" 10 Ply E Range Tires



High Pressure Exterior Spray Washer

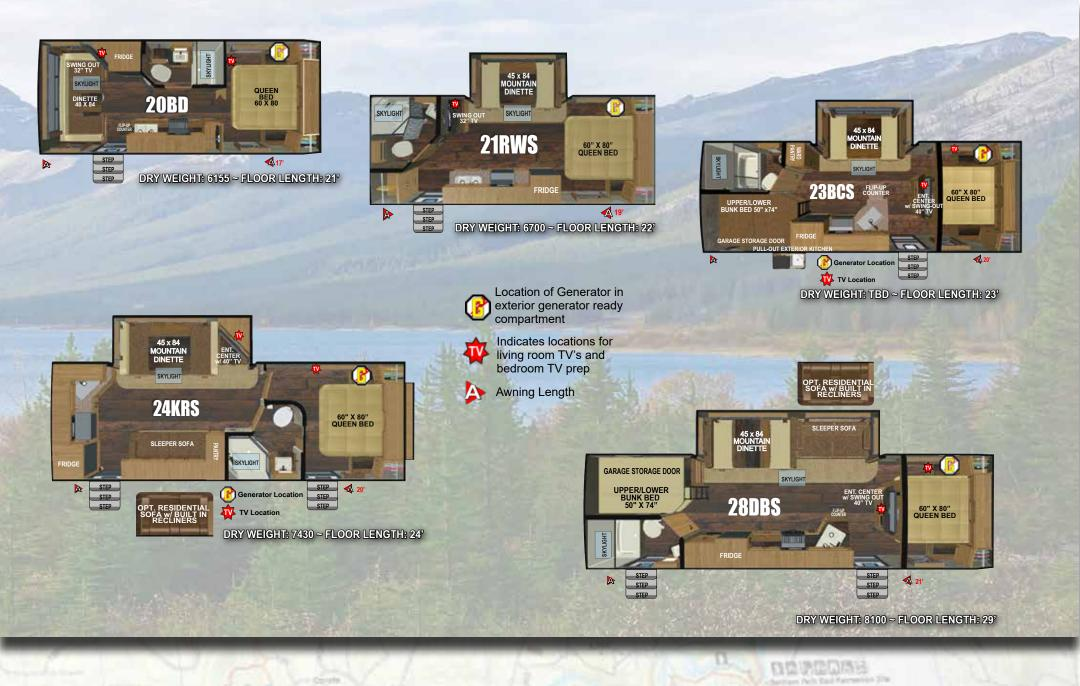


KYB World Class Shocks

BACKCOUNTRY SERIES MTN TRX

FLOOR LENGTH FROM 21' TO 29'

STANDARD CUMMINS ONAN 3.6 LP ON-BOARD GENERATOR AND 170 WATT SOLAR PANEL



LET YOUR OUTDOUR SOUTO SUGT TEL







TRAIL SERIES

Please check out our website, www.outdoorsrvmfq.com

for standard/optoional features, product videos photo galleries & the most current product information

Outdoors RV encourages our customers to support the communities they live in and their local Outdoors RV Dealer

Your Local Outdoors RV Dealer is:

	SERIES					SERIES		
	20BD	21RWS	23BCS	24KRS	28DBS	24TRX	27TRX	29TRX
Full Featured Dry Weight (lbs)***	6155	6700	TBD	7430	8100	8550	9400	9700
Length (Hitch to Back of Ladder)	25'3"	26'3"	27'10"	28'8"	33'2"	30'1"	33'2"	35'9"
Zamp Roof Solar Rdy - 8 Gauge Wiring (Watts)	Up To 510							
Zamp Exterior Portable Solar Port (Watts)		Up To 200		Up To 200				
Battery Capacity (w/ Standard Off-Grid Rack)	Up To 4							
Fresh Water Capacity (gal)	100	100	100	100	100	100	100	100
Water Heater Capacity (gal)	10	10	10	10	10	10	10	10
Goodyear Tire Size (load range)	ST235	ST235	ST235	ST235	ST235	LT235	LT235	LT235
Heavy Duty 10 Ply E Range	80 16E	85 16G	85 16G	85 16G				
30 Amp Service	YES							
Heavy Duty 6 Lug Axles (lbs)	5200(2)	5200(2)	5200(2)	5200(2)	5200(2)			
Heavy Duty 8 Lug Axles (lbs)						6800(2)	6800(2)	6800(2)
Climate Designed A/C	13.5K	13.5K	13.5K	13.5K	13.5K	15K	15K	15K
Climate Designed Furnace	35K							
Norcold Fridge Size	XL (8)							
Height (including A/C*)	11`'6"	11'6"	11'6"	11'6"	11'6"	13'1"	13'1"	13'1"
Interior Height	6'11"	6'11"	6'11"	6'11"	6'11"			
Width	8'0"	8'0"	8'0"	8'0"	8'0"	8'4"	8'4"	8'4"
Propane Capacity (lbs)	80	80	80	80	80	60	60	60
Grey Water Holding Tank (gal)	40	50	50	40/40	40/40	65	65	65
Black Water Holding Tank (gal)	40	40	40	40	40	40	40	40
Cargo Carrying Capacity (lbs)	3840	3295	TBD	2565	2900	4445	4775	4295
Hitch Dry Weight (lbs)	755	899	TBD	965	995	1350	1450	1600
Maximum Trailer Weight (lbs)	9995	9995	9995	9995	11000	12995	13995	13995
Fuel Station Capacity (Gallons)	NA	NA	NA	NA	NA	40	40	40
** Duisse metalists also internet and should be attack and an								

BACKCOUNTRY

Prices, materials, designs and specifications are subject to change without notice. *The posted weights above do not account for water, propane, batteries or factory installed options









Nov 2022 - Product information is accurate as of the date of publication of this brochure. Outdoors RV is continuously improving product design features, materials, components and these items are subject to change without notice or obligation to Outdoors RV.