

#### **PUMA** TRAVEL TRAILERS

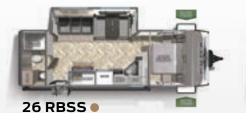
OUTSIDE KITCHEN KEY: O UUTSIDE KITCHEN W/ GRIDDLE, MINI KITCHEN W/ GRIDDLE, MICRO KITCHEN W/ GRIDDLE







26 FKDS •









28 DBFQ •

32 DBTS •



28 RKQS •

32 MBDS •




29 RDBS •




32 BHDB • •







32 BHFS •









31 QBBH 31 RLQS 32 BHDB 26 RLS 27 RBDS 27 RLSS 28 BHFQ 28 BHSS 28 BHSS2 28 DBFQ 28 RKQS 29 RDBS 30 RKQS 31 FKRK 32 BHFS 25 RKQB 26 FKDS 26 RBSS Hitch Weight (lbs) 670 1045 610 910 756 TBD 835 843 694 870 1020 1085 1195 1049 975 928 1175 TBD 5385 5409 6136 6345 7795 7759 8395 Axle Weight (lbs) 5340 6010 5640 TBD TBD 6640 6670 6445 6830 7460 7144 UVW (lbs) 6048 7093 6033 6588 TBD 6203 TBD 7513 7574 6868 7253 7503 7974 8693 8231 8808 8725 9608 GVWR (lbs) 7598 8693 7610 7910 TBD 7756 TBD 9063 9063 8500 8800 9003 9600 9995 9995 10500 9995 11308 Cargo Capacity (lbs) 1550 1600 1577 1322 TBD 1553 TBD 1550 1489 1632 1547 1500 1626 1302 1764 1692 1270 1700 Exterior Length 29'7" 29'11" 29'10" 31' 11" 33'7" 31'7" 34' 3" 36'10" 36' 10" 32'10" 34' 5" 34' 10" 36'1" 37'10" 37'10" 36'1" 38' 4" 38'9" Exterior Height w/AC 11' 1" 11'1" 11' 1" 11' 1" 11' 1" 11'1" 11' 1" 11' 1" 11' 1" 11' 1" 11'1" 11'1" 11'1" 11'1' 11' 1" 11'1" 11'1" 11'1" Water Heater Cap. (gal) 6 6 6 6 6 6 6 6 6 6 6 6 6 6 6 6 6 6 Fresh Water Cap. (gal) 43 43 43 43 43 43 43 43 43 43 43 43 43 43 43 43 43 43 Black Water Cap. (gal) 35 35 35 35 30 35 35 35 35 35 35 35 35 35 35 35 35 65 Grey Water Cap. (gal) 70 70 70 70 70 65 70 35 70 65 65 65 35 67 65 70 35 70 15" 15" 15" 15" 15" 15" 15" 15" 15" 15" 15" 15" 15" 15" 15" Tire Size (in) 15" 15" 15" Awning Size (ft) 20' 21' 21' 20 21' 21' 21' 20' 20' 21' 21' 20' 21' 21' 21' 13' 21' 21'







28 BHFQ 🛛




28 BHSS •



30 RKQS 🗕

31 FKRK •






#### OUTSIDE KITCHEN OPTIONS Available on select models.



#### TOY HAULER TRAVEL TRAILER



	33 THDS
Hitch Weight (lbs)	1745
Axle Weight (lbs)	7960
UVW (lbs)	9743
GVWR (lbs)	11700
Cargo Capacity (lbs)	1957
Exterior Length	38' 6"
Exterior Height w/AC	12' 2"
Water Heater Cap. (gal)	12
Fresh Water Cap. (gal)	98
Black Water Cap. (gal)	35
Grey Water Cap. (gal)	65
Tire Size (in)	15"
Awning Size (ft)	21'

REFER TO BACK COVER FOR CHART DEFINITIONS.

32 BH2B •



32 BHQS	32 BH2B	32 DBTS	32 MBDS	32 RBFQ	32 RBFQ2	
1045	1030	1029	1090	948	932	
7968	7955	8075	7705	8012	8106	
9072	9023	9128	8833	8998	9237	
10800	11230	11215	10533	10500	10500	
1726	1700	2087	1700	1502	1263	
38' 9"	38' 6"	38' 8"	38' 9"	36' 11"	36' 11"	
11' 1"	11' 1"	11' 1"	11' 1"	11' 1"	11' 1"	
6	6	6	6	6	6	
43	43	43	43	43	43	
65	65	35	35	35	35	
70	95	65	35	65	65	
15"	15"	15"	15"	15"	15"	
19'	21'	20'	15'	21'	21'	



253 FBS •





265 RDS •



257 RESS •



382 THS



#### **PUMA** FIFTH WHEELS



295 BHSS • •



315 BHTS •

	253 FBS	255 RKS	257 RESS	265 RDS	299 BHS	295 BHSS	315 BHTS	
Hitch Weight (lbs)	1128	1102	1262	1480	1455	1358	1525	
Axle Weight (lbs)	5757	5614	6186	5845	6875	7336	7340	
UVW (lbs)	6788	6754	7419	7363	8389	8732	8924	
GVWR (lbs)	8800	8800	9400	9363	10350	10750	11200	
Cargo Capacity (lbs)	2012	2046	1981	2000	1961	2018	2276	
Exterior Length	28'	28' 5"	30' 8"	30' 5"	34' 11"	34' 4"	37' 9"	
Exterior Height w/AC	12' 2"	12' 2"	12' 2"	12' 2"	12' 2"	12' 4"	11' 2"	
Water Heater Cap. (gal)	6	6	6	6	6	6	6	
Fresh Water Cap. (gal)	43	43	43	43	43	43	43	
Black Water Cap. (gal)	30	30	30	30	30	35	35	
Grey Water Cap. (gal)	70	70	70	35	70	35	70	
Tire Size (in)	15"	15"	15"	15"	15"	15"	15"	
Awning Size (ft)	17'	18'	18'	17'	18'	18'	19'	

REFER TO BACK COVER FOR CHART DEFINITIONS.

TOY HAULER HEIGHTS INCLUDING OPTIONS FROM THE FLOOR						
	382 THS	383 DSS				
ONE ELECTRIC BED	84"	84"				
TWO ELECTRIC BEDS	75"	75"				
HAPPIJACK	84"	84"				
ENTRANCE AT DOOR	86"	86"				
TO BOTTOM OF A/C	88.5"	88.5"				
TO CEILING	91.5"	91.5"				



299 BHS •

**PUMA UNLEASHED** 

**TOY HAULERS** 

Hitch Weight (lbs)

Axle Weight (lbs)

Cargo Capacity (lbs)

Exterior Height w/AC

Water Heater Cap. (gal)

Fresh Water Cap. (gal)

Black Water Cap. (gal)

Grey Water Cap. (gal)

REFER TO BACK COVER FOR CHART DEFINITIONS.

Tire Size (in)

Awning Size (ft)

UVW (lbs)

GVWR (lbs)

Exterior Length



382 THS 383 DSS

1895

8825

10758

13895

3137

39'10"

12' 8"

12

98

65

65

16"

21'

1900

8280

10218

13900

3682

39'10"

12' 8"

12

98

35

70

16"

21'

#### **OUTSIDE KITCHEN OPTIONS**

Available on select models.

#### **OUTSIDE KITCHEN W/ GRIDDLE**



#### MINI KITCHEN W/ GRIDDLE



MICRO KITCHEN W/ GRIDDLE



PUMA

FIFTH WHEELS

4

#### **PUMA** DESTINATION TRAVEL TRAILERS





38 DEN



38 RLB



50 KEQ



STYLE SELECTION VALUE

## PUMA







**39 DBT** 

	37 PFL	38 DEN	38 RLB	38 RLQ	39 FKL	39 PFK	39 DBT	39 PQB
Hitch Weight (lbs)	1780	1295	1525	1469	1540	1392	1439	1413
Axle Weight (lbs)	7914	8684	8656	7937	8856	8553	8664	9237
UVW (lbs)	9753	9979	10240	9468	10455	10004	10162	10709
GVWR (lbs)	11940	11500	11685	11629	11700	11592	12000	13413
Cargo Capacity (lbs)	2227	1521	1445	2161	1245	1588	1838	2704
Exterior Length	40' 8"	40' 6"	41' 10"	39' 9"	42' 1"	40' 8"	42' 4"	42' 3"
Exterior Height w/AC	11' 9"	11' 9"	11' 9"	11' 9"	11' 9"	11' 9"	11' 9"	11' 9"
Water Heater Cap. (gal)	12	12	12	12	12	12	12	12
Fresh Water Cap. (gal)	43	43	43	43	43	43	43	43
Black Water Cap. (gal)	35	35	35	35	30	35	65	65
Grey Water Cap. (gal)	35	35	70	35	70	65	105	105
Tire Size (in)	15"	15	16"	15	15"	15"	16"	16"
Awning Size (ft)	19'	18'	19'	18'	21'	21'	21'	21'

REFER TO BACK COVER FOR CHART DEFINITIONS.

### **PUMA** PACKAGES

#### **TRAVEL TRAILERS**

#### VALUE SHOPPER PACKAGE (Required)

- Jack Knife Sofa w/Pull-Down Center Drink Tray & Storage Underneath
- Electric Awning w/LED Light Strip
- Pre-wired for Solar System
- LED Lighting
- 13,500 BTU Ducted A/C
- Congoleum<sup>®</sup> Designer Carefree Linoleum with 3yr – Year Cold Crack Warranty
- Bedspread
- Bedroom TV Hook-up
- TV Antenna w/Booster & Cable Hook-up
- Tub Surround
- WiFi Prep

STANDARD FEATURES

- AM/FM/Bluetooth Stereo
- Glass Range Cover
- Undermount Sink w/Cover

#### ADVANTAGE PACKAGE (Required)

- 1.3 Cu. Ft. Stainless Steel Microwave
- Enclosed Underbelly
- 2 Outside Speakers
- 6 gal. Gas/Electric Water Heater
- Outside Shower
- Spare Tire
- 21" Stainless Steel Oven & Range Hood
- Folding Grab Handle
- Bath Skylight
- 11 Cu. Ft. (12V) Stainless Steel Residential Refrigerator
- Upgrade Faucet w/Pull Down Sprayer
  Roller Shades

#### ELECTRIC POWER PACKAGE (FW) (Required)

- 2 Power Front Jacks
- 2 Electric Stabilizer Jacks

#### **OPTIONAL PACKAGES**

#### **ELECTRIC POWER PACKAGE (TT)**

- 4 Electric Stabilizer Jacks
- 3,500 Lb. Electric Tongue Jack

#### LIMITED EDITION PACKAGE

- 50 Amp Service (Second A/C prep, includes bedroom roof vent)
- Roof Ladder

6

- 15,000 BTU Ducted A/C IPO 13,500 BTU
- Black Tank Flush
- Aluminum Solid Triple Step
- Fireplace w/Textured Tile

#### **FIFTH WHEELS**

#### VALUE SHOPPER PACKAGE (Required)

- Jack Knife Sofa w/Pull-Down Center Drink Tray & Storage Underneath
- Electric Awning w/LED Light Strip
- Pre-wired for Solar System
- LED Lighting
- 13,500 BTU Ducted A/C
- Congoleum<sup>®</sup> Designer Carefree Linoleum with 3yr – Year Cold Crack Warranty
- Bedspread
- Bedroom TV Hook-up
- TV Antenna w/Booster & Cable Hook-up
- Tub Surround
- WiFi Prep
- AM/FM/Bluetooth Stereo
- Glass Range Cover
- Undermount Sink w/Cover

#### **ADVANTAGE PACKAGE (Required)**

- 1.3 Cu. Ft. Stainless Steel Microwave
- Enclosed Underbelly
- 2 Outside Speakers
- 6 gal. Gas/Electric Water Heater
- Outside Shower
- Spare Tire
- 21" Stainless Steel Oven & Range Hood
- Folding Grab Handle
- Bath Skylight
- 11 Cu. Ft. (12V) Stainless Steel Residential Refrigerator
- Upgrade Faucet w/Pull Down Sprayer
- Roller Shades

#### **ELECTRIC POWER PACKAGE (FW) (Required)**

- 2 Power Front Jacks
- 2 Electric Stabilizer Jacks

#### **OPTIONAL PACKAGES**

#### ELECTRIC POWER PACKAGE (TT)

- 4 Electric Stabilizer Jacks
- 3,500 Lb. Electric Tongue Jack

#### LIMITED EDITION PACKAGE

- 50 Amp Service (Second A/C prep, includes bedroom roof vent)
- Roof Ladder
- 15,000 BTU Ducted A/C IPO 13,500 BTU
- Black Tank Flush
- Aluminum Solid Triple Step
- Fireplace w/Textured Tile

#### **UNLEASHED TOY HAULERS**

**DESTINATION TRAILERS** 

VALUE SHOPPER PACKAGE (Required)

• 21" Stainless Steel Oven w/Cooktop

3vr - Year Cold Crack Warranty

• 18 Cu. Ft. Stainless Steel Residential Refrigerator

Congoleum<sup>®</sup> Designer Carefree Linoleum with

• TV Antenna w/Booster & Cable Hook-up

• 12 Gal Gas/Electric DSI Water Heater

Pre-wired for Solar System

• Folding Grab Handle

• 13,500 BTU Ducted A/C

• 1.3 Cu. Ft. Microwave

Cooktop & Range Hood

• Bedroom TV Hook-up

AM/FM/Bluetooth Stereo

• Undermount Sink w/Cover

• Upgrade Kitchen Faucet

**OPTIONAL PACKAGES** 

30 lb Gas Bottles & Cover

Solid Surface Countertop

Table & Chairs IPO Dinette

• Fireplace w/Textured Tile

• 12V Ceiling Fan in Living Room

MARQUIS EDITION PACKAGE

• 50 AMP Service (Second A/C Prep)

• 15,000 BTU Ducted A/C IPO 13,500

• Tri-Fold Sofa IPO Jacknife in Living Room

<u>GET</u>

INTO THE

WII I

ABS Tub Surround

Black Tank Flush

4 Stabilizer Jacks

Outside Shower

• 2 Exterior Speakers

Roller Shades

Patio Door

WiFi Prep

Roller Shades

• LED Lighting

w/Ice Maker

Bedspread

#### VALUE SHOPPER PACKAGE (Required)

- Jack Knife Sofa w/Pull-Down Drink Tray & Storage
  - Underneath
- Electric Awning w/LED Light Strip
- Pre-wired for Solar System
- LED Lighting
- 13,500 BTU Ducted A/C
- Zip Screen
- 40" LED TV
- Congoleum<sup>®</sup> Designer Carefree Linoleum with 3yr – Year Cold Crack Warranty
- Bedspread
- Bedroom TV Hook-up

• WiFi Prep

Tub Surround

Glass Range Cover

2 Power Front Jacks

Enclosed Underbelly

• (2) Outside Speakers

• Folding Grab Handle

**OPTIONAL PACKAGES** 

**XL EDITION PACKAGE** 

• 30 lb Gas bottles

Black Tank Flush

Roof Ladder

Includes roof vent)

• 30 Gal Fuel Pump Station

• Fireplace w/Textured Tile

Outside Shower

Roller Shades

Bath Skylight

Refrigerator

Spare Tire

• AM/FM/Bluetooth Stereo

• Undermount Sink w/Cover

2 Electric Stabilizer Jacks

• TV Antenna w/Booster & Cable Hook-up

**ELECTRIC POWER PACKAGE (Required)** 

ADVANTAGE PACKAGE (Required)

• 12 Gal. Gas/Electric Water Heater

• 21" Stainless Steel Oven & Range Hood

• 11 Cu. Ft. (12V) Stainless Steel Residential

• 50 AMP Service (Second A/C Prep in garage -

• 15,000 BTU Ducted A/C In Living Area

Aluminum Solid Triple Step IPO Std Step

Mission Aluminum Modified Rims/Radial Tires

Upgrade Faucet w/Pull Down Sprayer

1.3 Cu. Ft. Stainless Steel Microwave

## **PUMA** STANDARD FFATURES

#### **EXTERIOR**

- Friction Hinged Radius Entry Doors
- Powder Coated Frames
- Super Lube Axles
- Tinted Safety Glass
- Clamp Ring Windows
- Double Entry Doors (Where applicable)
- Pass-Thru Storage (Where applicable)
- Power Awning w/LED Light Strip (Optional on Destination Trailers)
- Front Fiberglass Cap w/Diamond Plate (FW)
- DiFlex II<sup>™</sup> TPO Roof by Dicor –
- 12 Year Manufacturer's Limited Warranty
- 4 Manual Stabilizer Jacks
- 9" Three-tier Steps
- Rain Gutters w/Large Downspouts
- ABS Automotive Style Fender Skirts
- Radius Baggage Doors
- Darco Wrapped Underbelly
- 5/8" Araucoply Plywood Floor Decking (25 Year manufacturer's limited warranty)
- 2" x 3" Flush Floor Joists on 12" Centers
- Pass-Thru Exterior Baggage Compartments (Where applicable)
- 2-20 Lb. Gas Bottles
- 6 Gal. DSI Hot Water Heater
- Rack & Pinion Electric Slide System w/Manual Override (Standard on all slide outs)
- Clamp Ring Luggage Doors
- Large Front Pass Thru Baggage Door (TT only) Front Fiberglass Cap w/LED Lighting (31FKRK only)
- Back-up Camera Prep
- Solar Prep

#### INTERIOR

- 80" Interior Height
- Floor Ducted Heat
- USB Charging Ports
- 35,000 BTU Furnace
- 14" Deep Overhead Cabinets in Super-Slide Models
- Decorative Kitchen Backsplash
- Kitchen Ball Bearing Drawer Guides
- Spice Rack (Kitchen)
- Divided Silverware Drawer
- High-rise, Pull-down Kitchen Faucet
- 3-Burner, High Output Range
- Undermount Stainless Steel Sink
- Routed Metal Backsplash
- Roll-up Stainless Steel Sink Covers
- New Hardware Black Handles & Hinges (Kitchen, Living Room)
- Glass Range Cover
- Built-in Knife Rack
- LED Ceiling Lights
- 55 Amp Converter w/Battery Charger
- AM/FM/Bluetooth Stereo
- King Antenna w/WiFi Prep

- Jack Knife Sofa w/Pull-down Center Drink Tray -Storage Underneath
- Jack Knife Sofa Under Bunks
- Push-back Recliner(s)\*
- Wood Medicine Cabinet with Mirrored Door
- Power Vent in Bath
- Glass Shower Door\*
- 12V Shower LED Light

- 60" x 80" Queen Beds
- High Density Foam Mattress Bedroom Carpet (FW)
- Upgraded Soft Teddy Bear Bunk Mats
- Shirt Closet in Front Bedrooms
  - Nightstands in Front Bedrooms
  - Two Interior Decors
  - Coat Hooks in Entry Way (Most models)

- Square Dinette Seat Bases w/Cabinet Storage
- Residential Carpet with pad)
- Designer Window Treatments (Living room)

T. Puma Next Generation<sup>™</sup> Enclosed Water Tanks

**U.** Congoleum<sup>®</sup> Designer Carefree Linoleum with

V. Longitudinal Floor Studding Spaced 12" Apart

X. Steel Crossmembers for Added Support

Z. 5/8" Araucoply Plywood Floor Decking

Y. Residential Grade Carpet with Pad on Slide

(25 Year manufacturer's limited warranty)

3yr – Year Cold Crack Warranty

W. 51 Gallon Fresh Water Tank

Outs

#### SAFETY FEATURES

- CO2 Detector
- LP Leak Detector
- Fire Extinguisher
- Smoke Detector

## **PUMA** CONSTRUCTION



7

- A. Rubber Roof (12 year limited warranty)
- **B.** King HD TV Antenna
- C. 3/8" Roof Decking
- **D.** 4-1/2" Crowned Truss Roof Rafters
- E. Insulated Wrapped Ducted Air Conditioning Runs
- **F.** Molded ABS Fender Skirt
- G. Sturdy .024 and .030 Gauge Aluminum Skin
- H. Lighted LED Speakers
- I. Color Band Metal Enhances Exterior Looks
  - Radius Exterior Doors

- K. R-7 Fiberglass Insulation Cut and Glued Between Sidewall Studs
- M. Silicone Sealed Radius Compartment Doors
- **N.** Front Diamond Plate
- O. Smooth, Aerodynamic Radius Front Metal with Bold Exterior Graphics
  - P. Molded ABS LP Tank Cover
- Q. Optional Lighted Power Jack
- R. Rugged, Powder Coated Steel I-Beam Frame S. Floor Ducted Heat

CONSTRUCTION **MUG** 







# WWW.KOACARECAMPS.ORG

Fighting 🕂 Making Cancer 🕆 Memories

Care Camps





24/7 EMERGENCY **ROADSIDE ASSISTANCE** 



**\*VALID FOR 1 YEAR FROM DATE OF PURCHASE** 



PRE-DELIVERY INSPECTION FACILITY

20,000 square feet of quality assurance. The bare essentials for a premium product. This state of the art facility gives immediate daily feedback to production for quality assurance in every unit built.

#### AN RV FOR EVERY LIFESTYLE

Puma has built its success by offering the broadest selection of RV's for every lifestyle, while incorporating the latest in industry innovations. Customer driven features lead Puma's line-up with floorplans that capitalize on the most popular features, in bunk, non-bunk, Toy Hauler and Destination trailers. Puma's selection of popular packages adds value for years of fun with friends and family. Campers get a lot of comfort for their investment with many popular standard features.

## **FREE** MEMBERSHIP to Forest River Owners' Group www.forestriverfrog.com

**CUSTOMER SATISFACTION** 




www.ForestRiverBuyLocal.com



www.palominorv.com

YOUR PUMA DEALER



Specification Definitions :: GVWR (Gross Vehicle Weight Rating) - is the maximum permissible weight of the unit when fully loaded. It includes all weights, inclusive of all fluids, cargo, optional equipment and accessories. For safety and product performance do NOT exceed the GVWR. // GAWR (Gross Axle Weight Rating) - is the maximum permissible weight, including cargo, fluids, optional equipment and accessories that can be safely supported by a combination of all axles. // UVW (Unloaded Vehicle Weight)\* - is the typical weight of the unit as manufactured at the factory. It includes all weight at the unit's axle(s) and tongue or pin and LP Gas. The UVW does not include cargo, fresh potable water, additional optional equipment or dealer installed accessories. "Estimated average based on standard build optional equipment. // CCC (Cargo Carrying Capacity)\*\* - is the amount of weight available for firsh potable water, cargo, additional optional equipment and accessories. (CE is equal to GPWR minus UPW. Available (CE should accommodate fresh potable water (83 Us per gallon). Before filling the firsh water tank, empty the black and gray tanks to provide for more cargo capacity.\*\* Estimated average based on standard build optional equipment // Each Forest River RV is weighed at the manufacturing facility orior to shipping. A label identifying the unloaded vehicle weight of the actual unit and the careo carrying capacity is applied to every Forest River RV in the leave agaacity of your unit is designated by weight, not by volume, so you cannot necessarily use all available space when loading your unit. // All information contained in this brochure is believed to be accurate at the time of oublication. However, during the model year, it may be necessary to make revisions and Forest River. Inc., reserves the right to make all such changes without notice, including prices, colors, materials, equipment and specifications as well as the addition of new models and the discontinuance of models shown in this brochure. Therefore, please consult with your Forest River dealer and confirm the existence of any materials, design or specifications that are material to your purchase decision. Litho. U.S.A. FOR 1766 P&W: 2021.02.11

#### **PUMA** DÉCOR OPTIONS